dıadem

Uniting
64 Wesley Gardens
2 Morgan Road, Belrose, NSW, Australia, 2085

11 June 2019



Uniting 64 Wesley Gardens 2 Morgan Road, Belrose, NSW, Australia, 2085 Tracy Dickerson P: 9975 9369 M: 0438 649 613





Uniting 64 Wesley Gardens

Location 1 - Existing Location



Location 1 - Proposed Location



Location 1 - Proposed Works

Remove Existing Sign Only.

No New Sign Proposed for this Location.

Notes

Location 1

Remove & Make Good

Code

No_Sign_Removal_Only

Category

Description

Dimensions (mm)

Code / Description / Details

Illumination

Sides

Text / Graphics / Arrows


* Remove existing tenant signs, dispose offsite, make good area.

Uniting 64 Wesley Gardens

Location 2 - Existing Location



Location 2 - Proposed Location



Location 2 - Proposed Works



00	atior	. 2	

Code / Description / Details

Code ID5AF

Category External

Description Plinth

Dimensions (mm) W: 1950 H: 1575 D: 196
Illumination Non-Illuminated
Sides Single Sided

Uniting Wesley Gardens

SIDE A - TEXT

Text / Graphics / Arrows

Early Learning Residential Aged Care

1800 864 846

[Uniting Logo]

Instructions

- * Install new sign in purple marked boundary see proposed location image.
- * Check for underground services to ensure footing can be ensured in
- * Front Facing toward Forest Way
- * Footing of sign laid to suit as per installers recommendation* Footing set into grass
- * Footing set inside timber edge of garden bed
- * Set 1000mm left of existing handrail for ramp

- Text will vary depending on each sign. Please note specified text for this sign. Please also note the direction of the curve for each sign.
- PLEASE SEE SIGN CONSTRUCTION INTENT DRAWINGS AND INSTALLATION DETAILS SUPPLIED WITH THIS PACK.
- Some specific installation location details may need to be determined on site. All installation details must be approved by Diadem before implementation.
- Diadem to confirm and approve all vinyl and paint colours (as per Uniting specified Pantone color match) and contractor shop drawings before manufacture.
- Contractors are to schedule/include a site review to confirm site requirements and installation details. Final minor amendments to the signage pack may be required after the site review.

Uniting 64 Wesley Gardens

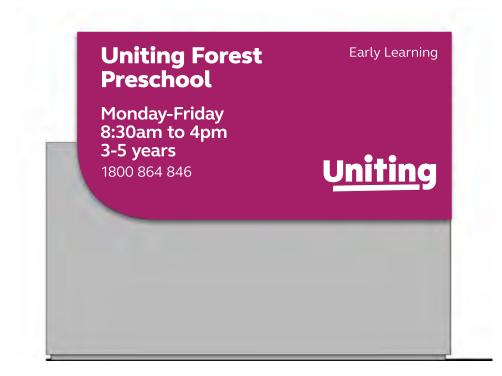
Location 3 - Existing Location



Location 3 - Proposed Location



Location 3 - Proposed Works



Location 3

Remove & Make Good / New

Code / Description / Details

Category External

Description

Dimensions (mm) W: 1950 H: 1575 D: 196

Single Sided

ID5AF

Illumination Non-Illuminated

Sides

Code

Uniting Forest Early Learning

Text / Graphics / Arrows

Monday-Friday

SIDE A - TEXT

Preschool

8:30am to 4pm 3-5 years

1800 864 846

[Uniting Logo]

Instructions

good area. * DO NOT TOUCH EXISTING CHURCH SIGNS TO THE LEFT OF EXISTING

* Remove existing tenant pre-school signs, dispose offsite, make

PRE-SCHOOL SIGN * Install new sign in purple marked boundary - see proposed location

- * Check for underground services to ensure footing can be secured in location
- * Front Facing toward loading Forest Way
- * Bottom edge of sign to be set as per specifications
- * Footing of sign laid to suit as per installers recommendation
- * New post and footing to be laid in as similar position as existing location as possible (distribution from foot path is currently acceptable, offset location from tree also acceptable)

- Text will vary depending on each sign. Please note specified text for this sign. Please also note the direction of the curve for each sign.
- PLEASE SEE SIGN CONSTRUCTION INTENT DRAWINGS AND INSTALLATION DETAILS SUPPLIED WITH THIS PACK.
- Some specific installation location details may need to be determined on site. All installation details must be approved by Diadem before implementation.
- Diadem to confirm and approve all vinyl and paint colours (as per Uniting specified Pantone color match) and contractor shop drawings before manufacture.
- Contractors are to schedule/include a site review to confirm site requirements and installation details. Final minor amendments to the signage pack may be required after the site review.

2 Morgan Road, Belrose, NSW, Australia, 2085 Tracy Dickerson P: 9975 9369 M: 0438 649 613

Uniting 64 Wesley Gardens


Location 5 - Existing Location



Location 5 - Proposed Location



Location 5 - Proposed Works



Notes

Location 5

New

Code / Description / Details

Category Identification

Description Pylon

Code

W: 1I 00 H: 4000 D: 275 Dimensions (mm)

CU1F

Illumination Illuminated Single Sided Sides

Text / Graphics / Arrows

SIDE A - TEXT

(Uniting Logo) Uniting Church Belrose

Service tines Sunday 9am, 10:30am & 5:30pm

2 Morgan Road

belrose.unitingchurch.org.au Ph: 9451 3916

Uniting Wesley Gardens

Early Learning Residential Aged Care

2b Morgan Road

1800 864 846

[Uniting Logo]

* Remove existing tenant signs highlighted in blue, dispose offsite, make good area, including existing banner sign and green Church/Wesley Garden site ID.

- * Install new sign in purple marked boundary see proposed location
- image.

 * Check for underground services to ensure footing can be secured in

- * Front Facing toward corner of Forest Way and Morgan Road (45 degree angle between the two roads)

 * Footing of sign laid to suit as per installers recommendation

 * Footing for pylon to be set in same location as existing green site ID

 * New footing to be set at same angle of alignment as existing church

Instructions

- ***Make Good Requirement****
 *Poles removed for the banner sign are to be left on site with the
- Church.

 * Removed banner sign is to be left on site with the Church
 *Ensure that any existing holes are filled.

6 Jun 2019 © Diadem DDM Pty Ltd. All rights reserved.

2 Morgan Road, Belrose, NSW, Australia, 2085 Tracy Dickerson P: 9975 9369 M: 0438 649 613

Uniting 64 Wesley Gardens


Location 6 - Existing Location



Location 6 - Proposed Location



Location 6 - Proposed Works



Notes

Remove & Make Good / New

Location 6

Code CU6 RH

Code / Description / Details

Identification Category

Description Pole Mount

Dimensions (mm) W: 800 H: 1400 D: 3

Non-Illuminated Illumination Sides Single Sided

Quantity

(Uniting Logo) Uniting Church Belrose

Text / Graphics / Arrows

Service tines Sunday 9am, 10:30am & 5:30pm

2 Morgan Road

SIDE A - TEXT

belrose.unitingchurch.org.au Ph: 9451 3916

Uniting Wesley Gardens

Early Learning Residential Aged Care

2b Morgan Road

1800 864 846

[Uniting Logo]

*Remove all existing Church and Uniting signage

* Sign to be set back so that it is inline with location 7.
* Sign to be set left 500mm of location 7.
* Sign face to be set facing Morgan Road

Uniting 64 Wesley Gardens

Location 7 - Existing Location



Location 7 - Proposed Location





LUCAL	1011 /		

Remove & Make Good / New

Code D8FR

Category Description

Dimensions (mm) Illumination Non-Illuminated

Code / Description / Details

Pole Mount

Single Sided

W: 400 H: 760 D: 3

Exit only

SIDE A - TEXT

[No Entry Logo]

Text / Graphics / Arrows


Instructions

- * Remove existing tenant signs, dispose offsite, make good area.
- * Install new sign in purple marked boundary see proposed location
- $\ensuremath{^*}$ Check for underground services to ensure footing can be secured in
- * Front Facing toward Morgan Road
- * Top edge of sign to be set as per Kit of Parts
- * Footing of sign laid to suit as per installers recommendation
- $\ensuremath{^{*}}$ New post and footing to be laid in as similar position as existing

- Text will vary depending on each sign. Please note specified text for this sign. Please also note the direction of the curve for each sign.
- PLEASE SEE SIGN CONSTRUCTION INTENT DRAWINGS AND INSTALLATION DETAILS SUPPLIED WITH THIS PACK.
- Some specific installation location details may need to be determined on site. All installation details must be approved by Diadem before implementation.
- Diadem to confirm and approve all vinyl and paint colours (as per Uniting specified Pantone color match) and contractor shop drawings before manufacture.
- Contractors are to schedule/include a site review to confirm site requirements and installation details. Final minor amendments to the signage pack may be required after the site review.

Uniting 64 Wesley Gardens

Location 8 - Existing Location



Location 8 - Proposed Location



Location 8 - Proposed Works Reception → Boronia Grevillea Forest Preschool **South Wing** Northern Sydney **Care Unit** Р Belrose → **Uniting Church** Emergency Services Deliveries

← Reception
Boronia
Grevillea
Forest
Preschool
South Wing
Northern
Sydney
Transition
Care Unit

•

← Belrose Uniting Church Emergency Services

> ☐ Deliveries

Location 8

Remove & Make Good / New

Code / Description / Details

Code D3FR
Category Directiona

Description

Dimensions (mm) W: 800 H: 2000 D: 3

Illumination Non-Illuminated

Sides Double Sided

Pole Mount

SIDE A - ARROWS

Reception
Boronia
Grevillea
Forest Preschool
South Wing
North Sydney
Transition Care Unit
[Parking pictogram]

Text / Graphics / Arrows

→ Belrose Uniting Church
[Parking pictogram]
Emergency Services
[Deliveries pictogram]
Deliveries

SIDE B - ARROWS

← Reception
Boronia
Grevillea
Forest Preschool
South Wing
North Sydney
Transition Care Unit
[Parking pictogram]

Belrose Uniting Church
 [Parking pictogram]
 Emergency Services
 [Deliveries pictogram]
 Deliveries

* Remove existing tenant directional signs, dispose offsite, make

Instructions

- good area.
 * Install new sign in blue marked boundary see proposed location
- * Check for underground services to ensure footing can be secured in location
- * Side A Front Facing towards internal driveway, sign set perpendicular to Morgan Road
- * Footing of sign laid to suit as per installers recommendation
- * Left hand edge of sign to be set right 100mm from end of hand rail.
- * Bottom Edge of sign to be 200mm above existing handrail.
- * Sign to be set back 100mm from existing handrail.

- \bullet Text will vary depending on each sign. Please note specified text for this sign. Please also note the direction of the curve for each sign.
- PLEASE SEE SIGN CONSTRUCTION INTENT DRAWINGS AND INSTALLATION DETAILS SUPPLIED WITH THIS PACK.
- Some specific installation location details may need to be determined on site. All installation details must be approved by Diadem before implementation.
- Diadem to confirm and approve all vinyl and paint colours (as per Uniting specified Pantone color match) and contractor shop drawings before manufacture.
- Contractors are to schedule/include a site review to confirm site requirements and installation details. Final minor amendments to the signage pack may be required after the site review.

Uniting 64 Wesley Gardens

Location 9 - Existing Location



Location 9 - Proposed Location



Location 9 - Proposed Works 2, 2A & 2B Morgan Road

_ocation :	9
------------	---

Remove & Make Good / New

Code ID13FR

Category External Description

Dimensions (mm) W: 540 H: 600 D: 3

Sides

Code / Description / Details

Single Sided

Pole Mount

Illumination Non-Illuminated SIDE A - TEXT

2, 2A & 2B Morgan

Text / Graphics / Arrows

- * Install new sign in purple marked boundary see proposed location
- * Check for underground services to ensure footing can be ensured in
- * Front Facing toward loading Morgan Road
- * Bottom edge of sign to be set as per KOP documentation
- * Footing of sign laid to suit as per installers recommendation
- * Footing to be set right 100mm from right hand edge of existing
- * Footing of sign to be set level with front face of existing mailbox

- Notes
- Text will vary depending on each sign. Please note specified text for this sign. Please also note the direction of the curve for each sign.
- PLEASE SEE SIGN CONSTRUCTION INTENT DRAWINGS AND INSTALLATION DETAILS SUPPLIED WITH THIS PACK.
- Some specific installation location details may need to be determined on site. All installation details must be approved by Diadem before implementation.
- Diadem to confirm and approve all vinyl and paint colours (as per Uniting specified Pantone color match) and contractor shop drawings before manufacture.
- Contractors are to schedule/include a site review to confirm site requirements and installation details. Final minor amendments to the signage pack may be required after the site review.

Uniting 64 Wesley Gardens

Location 10 - Existing Location



Location 10 - Proposed Location

Text / Graphics / Arrows



Location 10 - Proposed Works

Remove Existing Sign Only.

No New Sign Proposed for this Location.

Notes

Location 10

Remove & Make Good

Code

No_Sign_Removal_Only

Category

Description

Dimensions (mm)

Code / Description / Details

Illumination

Sides

* Remove existing tenant signs, dispose offsite, make good area.


2 Morgan Road, Belrose, NSW, Australia, 2085 Tracy Dickerson P: 9975 9369 M: 0438 649 613

Uniting 64 Wesley Gardens

Location 11 - Existing Location







Location 11

Remove & Make Good / New

Code / Description / Details

Code D8FR Category Description Pole Mount

Dimensions (mm) W: 400 H: 760 D: 3

Illumination

Sides

Single Sided

Non-Illuminated

SIDE A - TEXT [No Entry Logo]

Text / Graphics / Arrows

Exit only

Instructions

- * Remove existing tenant signs, dispose offsite, make good area. * Install new sign in purple marked boundary - see proposed location
- $\ensuremath{^*}$ Check for underground services to ensure footing can be secured in
- * Front Facing toward Morgan Road
- * Top edge of sign to be set as per Kit of Parts
- * Footing of sign laid to suit as per installers recommendation
- $\ensuremath{^{*}}$ New post and footing to be laid in as similar position as existing

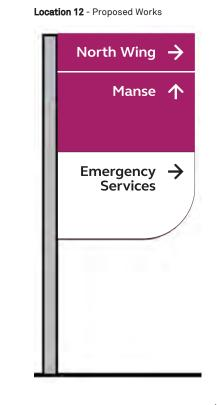
- Text will vary depending on each sign. Please note specified text for this sign. Please also note the direction of the curve for each sign.
- PLEASE SEE SIGN CONSTRUCTION INTENT DRAWINGS AND INSTALLATION DETAILS SUPPLIED WITH THIS PACK.
- Some specific installation location details may need to be $\overset{\cdot}{\text{determined}}$ on site. All installation details must be approved by Diadem before implementation.
- Diadem to confirm and approve all vinyl and paint colours (as per Uniting specified Pantone color match) and contractor shop drawings before manufacture.
- Contractors are to schedule/include a site review to confirm site requirements and installation details. Final minor amendments to the signage pack may be required after the site review.

Uniting 64 Wesley Gardens

Location 12 - Existing Location



Location 12 - Proposed Location



← North Wing **↑** Manse ← Emergency Services

Location 12

Remove & Make Good / New

Code D18BFR Category Description Pole Mount

Illumination Non-Illuminated

Code / Description / Details

Dimensions (mm) W: 400 H: 600 D: 3

Double Sided

SIDE A - ARROWS North Wing

Text / Graphics / Arrows

↑ Manse

→ Emergency Services

SIDE B - ARROWS

← North Wing

1 Manse

Emergency Services

Instructions

* Remove existing tenant signs on right hand side of driveway, dispose offsite, make good area.

* Install new sign in purple marked boundary - see proposed location image (left hand side of driveway).

* Check for underground services to ensure footing can be secured in

* Side A Front Facing towards internal driveway, sign set perpendicular to Morgan Road

* Top edge of sign to be set as per Kit of Parts

* Footing of sign laid to suit as per installers recommendation

* Sign to be set left 1000mm from left hand edge of existing mail box

* Sign to set level with front face of existing mailbox

• 1800mm to top of sign

Notes

• Text will vary depending on each sign. Please note specified text for this sign. Please also note the direction of the curve for each sign.

• PLEASE SEE SIGN CONSTRUCTION INTENT DRAWINGS AND INSTALLATION DETAILS SUPPLIED WITH THIS PACK.


• Some specific installation location details may need to be determined on site. All installation details must be approved by Diadem before implementation.

• Diadem to confirm and approve all vinyl and paint colours (as per Uniting specified Pantone color match) and contractor shop drawings before manufacture.

• Contractors are to schedule/include a site review to confirm site requirements and installation details. Final minor amendments to the signage pack may be required after the site review.

Uniting 64 Wesley Gardens

Location 15 - Existing Location



Location 15 - Proposed Location



The Luke Centre
Education
Centre
Forest
Community
Men's Shed
P

Emergency
Services

Deliveries

The Luke
Centre
Education
Centre
Forest
Community
Men's Shed

← Emergency

Services

Deliveries

Location 15

Remove & Make Good / New

Code D11FR
Category Directional
Description Pole Mount

Code / Description / Details

Dimensions (mm) W: 800 H: 1400 D: 3

Illumination Non-Illuminated

Sides Double Sided

SIDE A - ARROWS

The Luke Centre

Education Centre

Text / Graphics / Arrows

Forest Community Men's Shed

[Parking pictogram]

[Deliveries pictogram]

→ Emergency Services

Deliveries

SIDE B - ARROWS

← The Luke Centre

Education Centre

Forest Community Men's Shed

[Parking pictogram]

← Emergency Services

[Deliveries pictogram]

Deliveries

Instructions

- * Remove existing tenant signs, dispose offsite, make good area.

 * Install new sign in purple marked boundary see proposed location
- * Ensure existing power supply to light is terminated as it will not be required for proposed sign
- * Check for underground services to ensure footing can be secured in location
- * Side A Front Facing towards internal driveway, sign set perpendicular to Morgan Road
- * Top edge of sign to be set as per Kit of Parts
- * Footing of sign laid to suit as per installers recommendation
- * Sign to be set left of driveway 200mm

- $\bullet \text{Text will vary depending on each sign. Please note specified text for this sign. Please also note the direction of the curve for each sign. } \\$
- PLEASE SEE SIGN CONSTRUCTION INTENT DRAWINGS AND INSTALLATION DETAILS SUPPLIED WITH THIS PACK.
- Some specific installation location details may need to be determined on site. All installation details must be approved by Diadem before implementation.
- Diadem to confirm and approve all vinyl and paint colours (as per Uniting specified Pantone color match) and contractor shop drawings before manufacture.
- Contractors are to schedule/include a site review to confirm site requirements and installation details. Final minor amendments to the signage pack may be required after the site review.

Uniting 64 Wesley Gardens

Location 16 - Existing Location



Location 16 - Proposed Location



Location 16 - Proposed Works

Remove Existing Sign Only.

No New Sign Proposed for this Location.

Notes

Location 16

Remove & Make Good

Code

Category

Description

Dimensions (mm)

Code / Description / Details

Illumination

Sides

No_Sign_Removal_Only

4

Text / Graphics / Arrows

* Remove existing tenant sign highlighted in blue, dispose offsite, make good area.

Instructions

11 Jun 2019 © Diadem DDM Pty Ltd. All rights reserved. Brandscape

2 Morgan Road, Belrose, NSW, Australia, 2085 Tracy Dickerson P: 9975 9369 M: 0438 649 613

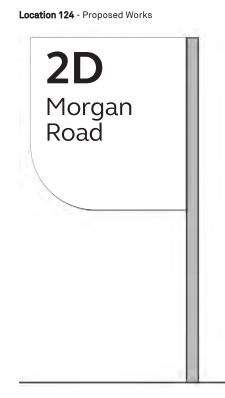
Uniting 64 Wesley Gardens

Location 124 - Existing Location



Location 124 - Proposed Location





Location 124

Code / Description / Details

Category Identification Description Pole Mount

Dimensions (mm) W: 540 H: 600 D: 3

ID13FL

Illumination Non-Illuminated Single Sided

Sides

Code

2D Morgan Road

SIDE A - TEXT

Text / Graphics / Arrows

- Remove existing pole sign and poles, dispose off site, make good $\mbox{*}$ Install new sign in purple marked boundary - see proposed location
- * Check for underground services to ensure footing can be ensured in location
- * Front Facing toward loading Morgan Road
- * Bottom edge of sign to be set as per KOP documentation
- * Footing of sign laid to suit as per installers recommendation
- * Panel to be set right 100mm from right hand edge of existing
- * Footing of sign to be set level with front face of existing mailbox

- Notes
- Text will vary depending on each sign. Please note specified text for this sign. Please also note the direction of the curve for each sign.
- PLEASE SEE SIGN CONSTRUCTION INTENT DRAWINGS AND INSTALLATION DETAILS SUPPLIED WITH THIS PACK.
- Some specific installation location details may need to be $\overset{\cdot}{\text{determined}}$ on site. All installation details must be approved by Diadem before implementation.
- Diadem to confirm and approve all vinyl and paint colours (as per Uniting specified Pantone color match) and contractor shop drawings before manufacture.
- Contractors are to schedule/include a site review to confirm site requirements and installation details. Final minor amendments to the signage pack may be required after the site review.

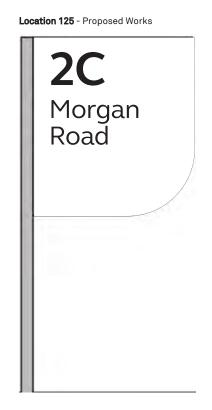
Uniting 64 Wesley Gardens

Location 125 - Existing Location



Location 125 - Proposed Location





Location 125

Code / Description / Details

Code ID13FR Category

Description Pole Mount Dimensions (mm) W: 540 H: 600 D: 3

Illumination Non-Illuminated

Single Sided

Text / Graphics / Arrows

SIDE A - TEXT

2C Morgan Road

- * Install new sign in purple marked boundary see proposed location
- * Check for underground services to ensure footing can be ensured in
- * Front Facing toward loading Morgan Road
- * Bottom edge of sign to be set as per KOP documentation
- * Footing of sign laid to suit as per installers recommendation
- * Footing to be set right 100mm from right hand edge of existing
- * Footing of sign to be set level with front face of existing mailbox

- Notes
- Text will vary depending on each sign. Please note specified text for this sign. Please also note the direction of the curve for each sign.
- PLEASE SEE SIGN CONSTRUCTION INTENT DRAWINGS AND INSTALLATION DETAILS SUPPLIED WITH THIS PACK.
- Some specific installation location details may need to be determined on site. All installation details must be approved by Diadem before implementation.
- Diadem to confirm and approve all vinyl and paint colours (as per Uniting specified Pantone color match) and contractor shop drawings before manufacture.
- Contractors are to schedule/include a site review to confirm site requirements and installation details. Final minor amendments to the signage pack may be required after the site review.


2 Morgan Road, Belrose, NSW, Australia, 2085 Tracy Dickerson P: 9975 9369 M: 0438 649 613

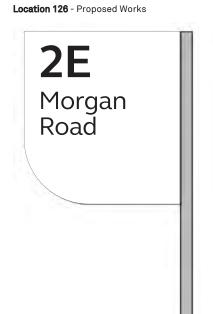
Uniting 64 Wesley Gardens

Location 126 - Existing Location



Location 126 - Proposed Location





Location 126

Remove & Make Good / New

Code ID13FL
Category Identification

Code / Description / Details

Dimensions (mm) W: 540 H: 600 D: 3
Illumination Non-Illuminated

Pole Mount

Single Sided

Sides

Description

Text / Graphics / Arrows

2E Morgan Road

SIDE A - TEXT

- Remove existing pole sign and poles, dispose off site, make good area.
- * Install new sign in purple marked boundary see proposed location image.
- * Check for underground services to ensure footing can be ensured in location
- * Front Facing toward loading Morgan Road
- * Bottom edge of sign to be set as per KOP documentation
- * Footing of sign laid to suit as per installers recommendation
- * Footing to be set as per existing left hand pole location

- Notes
- Text will vary depending on each sign. Please note specified text for this sign. Please also note the direction of the curve for each sign.
- PLEASE SEE SIGN CONSTRUCTION INTENT DRAWINGS AND INSTALLATION DETAILS SUPPLIED WITH THIS PACK.
- Some specific installation location details may need to be determined on site. All installation details must be approved by Diadem before implementation.
- Diadem to confirm and approve all vinyl and paint colours (as per Uniting specified Pantone color match) and contractor shop drawings before manufacture.
- Contractors are to schedule/include a site review to confirm site requirements and installation details. Final minor amendments to the signage pack may be required after the site review.