

SITE 1:200



THIS PLAN IS TO BE READ IN CONJUNCTION WITH
THE CONDITIONS OF DEVELOPMENT
CONSENT

DA2019/0741

ARCHITECTS WORK IS COPYRIGHT AND COVERED BY COPYRIGHT ACT 1968

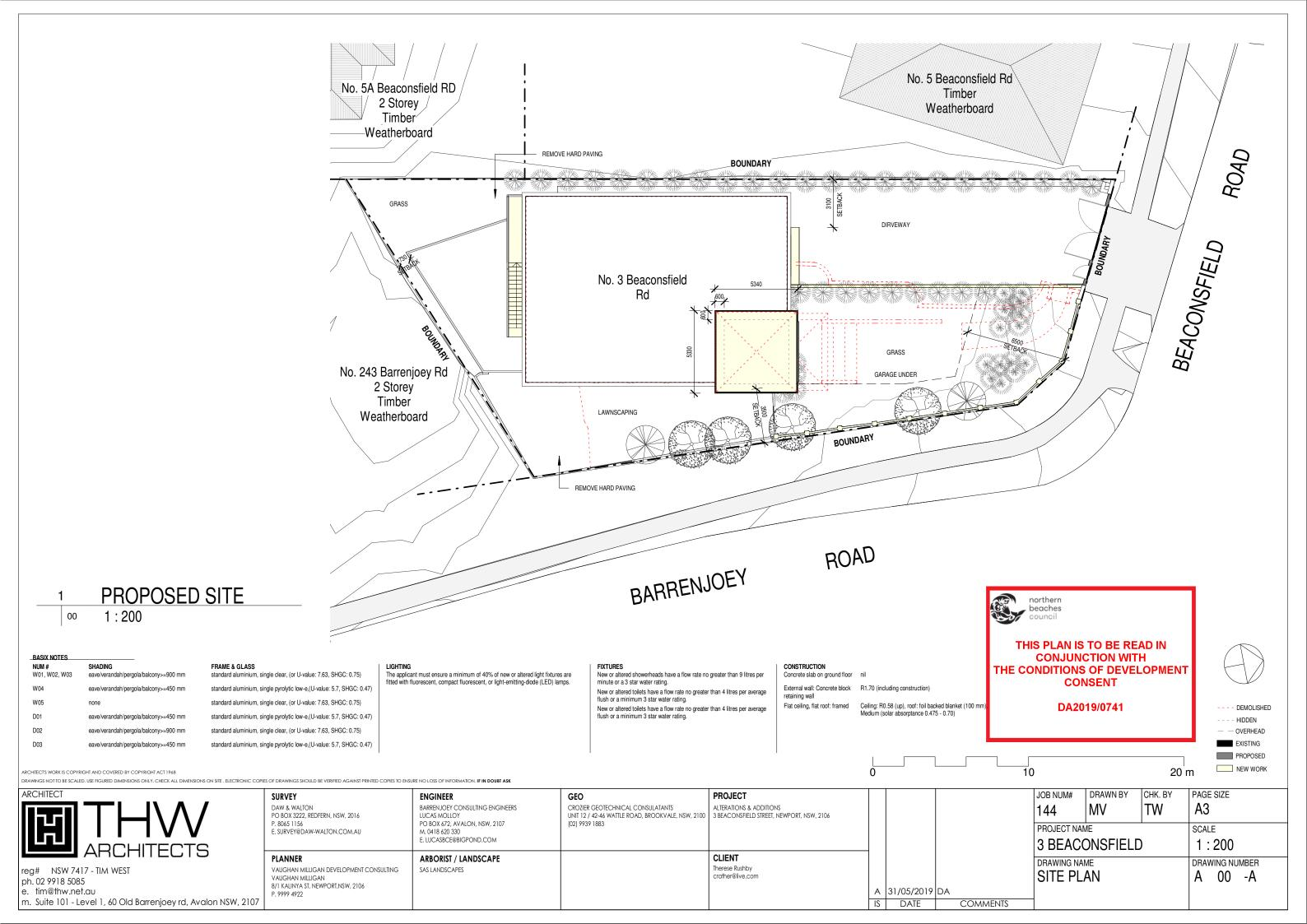
DRAWINGS NOTTO BE SCALED. USE FIGURED DIMENSIONS ONLY. CHECK ALL DIMENSIONS ON SITE. ELECTRONIC COPIES OF DRAWINGS SHOULD BE VERIFIED AGAINST PRINTED COPIES TO ENSURE NO LOSS OF INFORMATION, IF IN DOUBT ASK

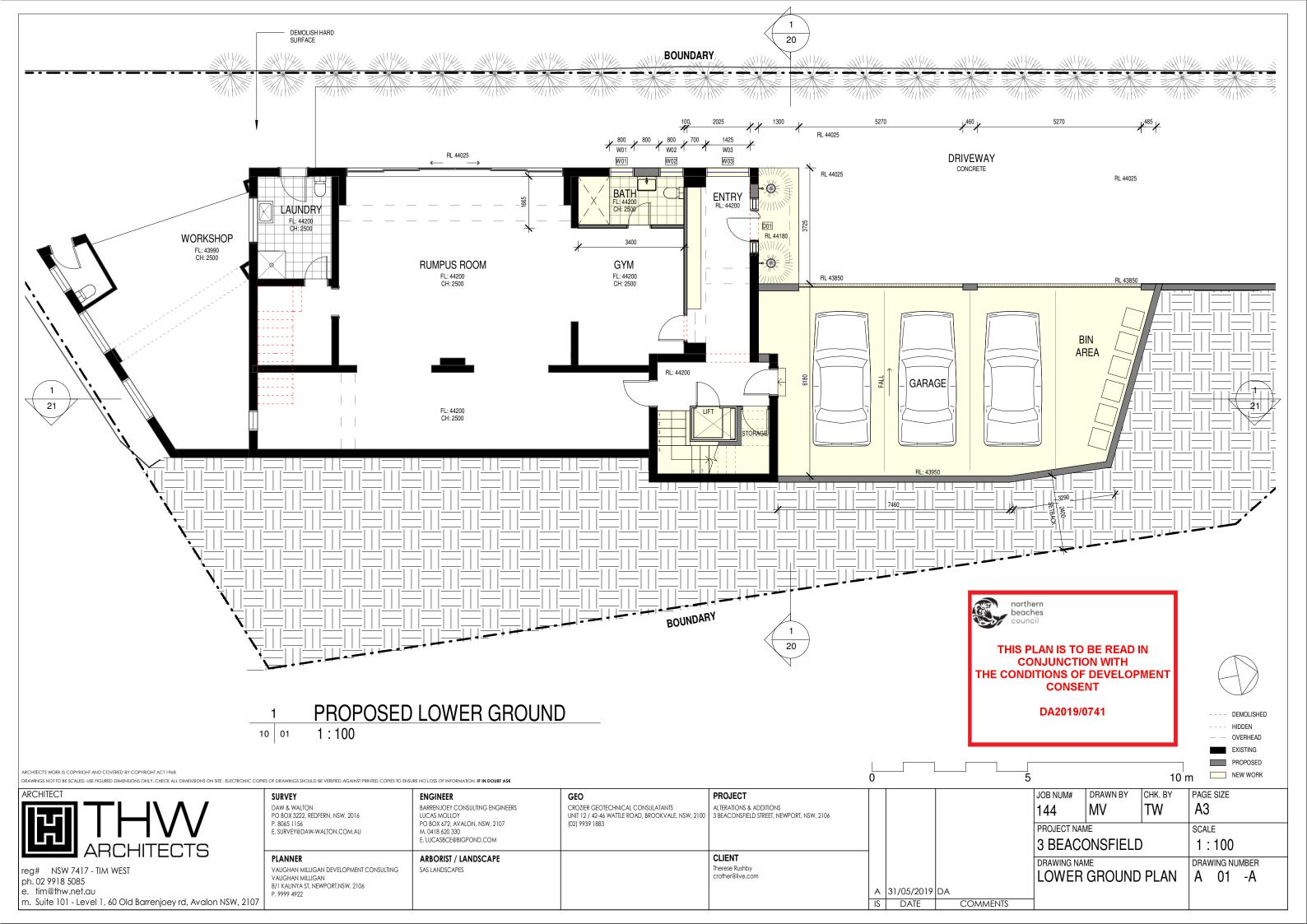
ARCHITECT	
H	THW
	ARCHITECTS

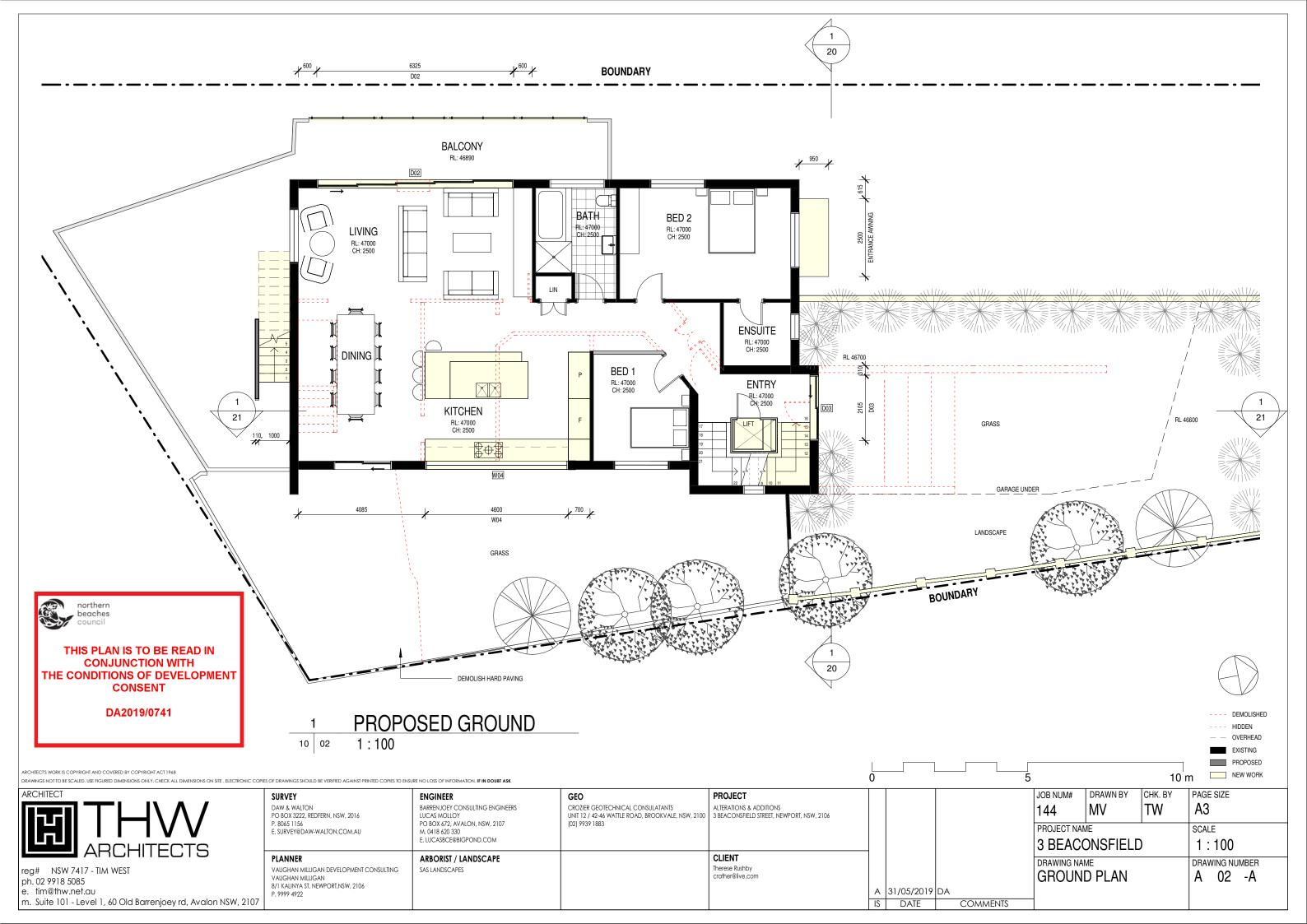
reg# NSW 7417 - TIM WEST
ph. 02 9918 5085
ph. 02 9918 5085 e. tim@thw.net.au
m. Suite 101 - Level 1, 60 Old Barrenjoey rd, Avalon NSW, 2103

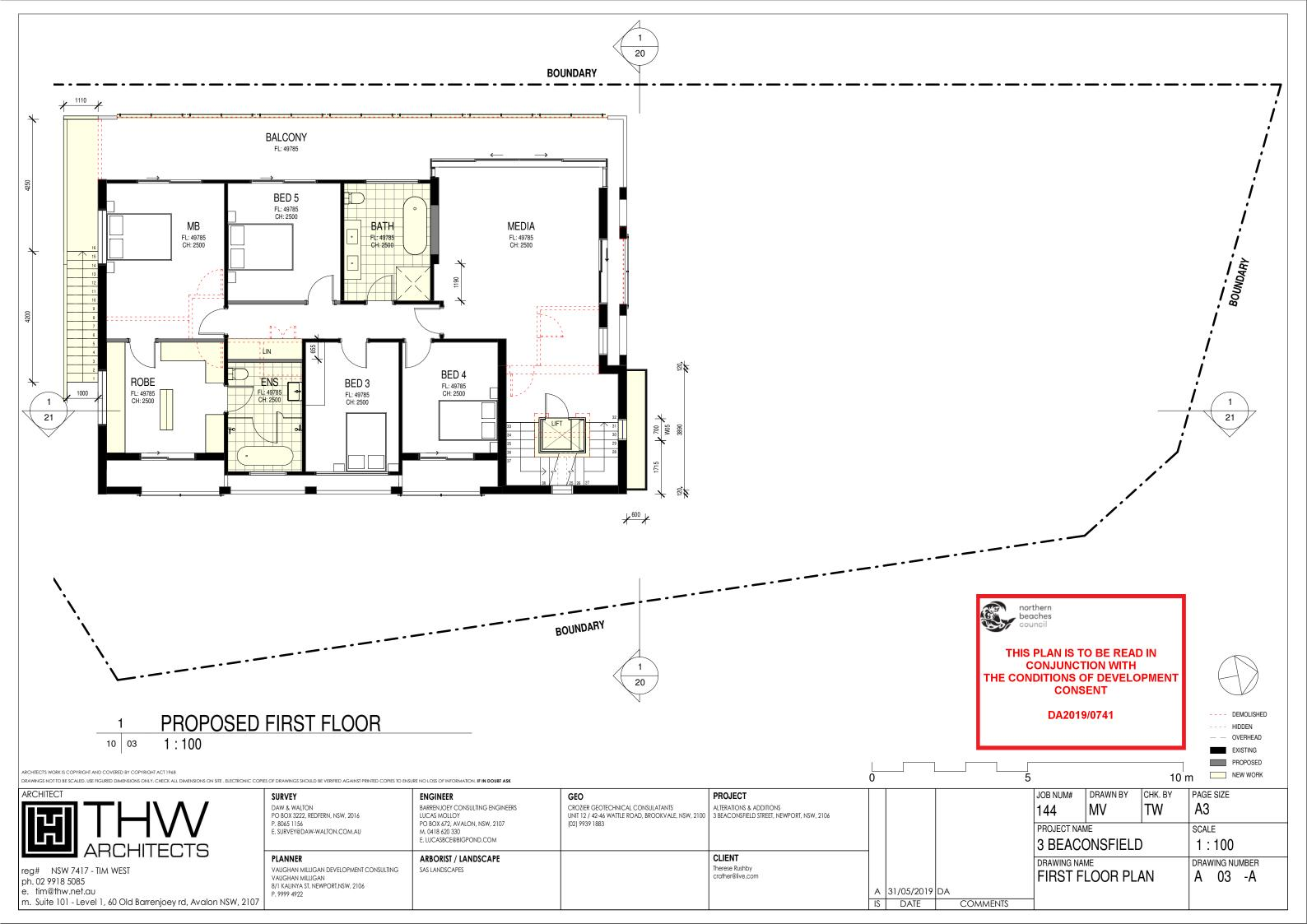
SURVEY			PROJECT						JOE
			3 Beaconsfield Street, Newport, N	SW, 2106					14
									PR
									BI
			CLIENT Therese Rushby	crather@live.com	В	29/05/19	MD		DR.
					Α	27/11/18	MD		_ _
					IS	DATE		COMMENTS	

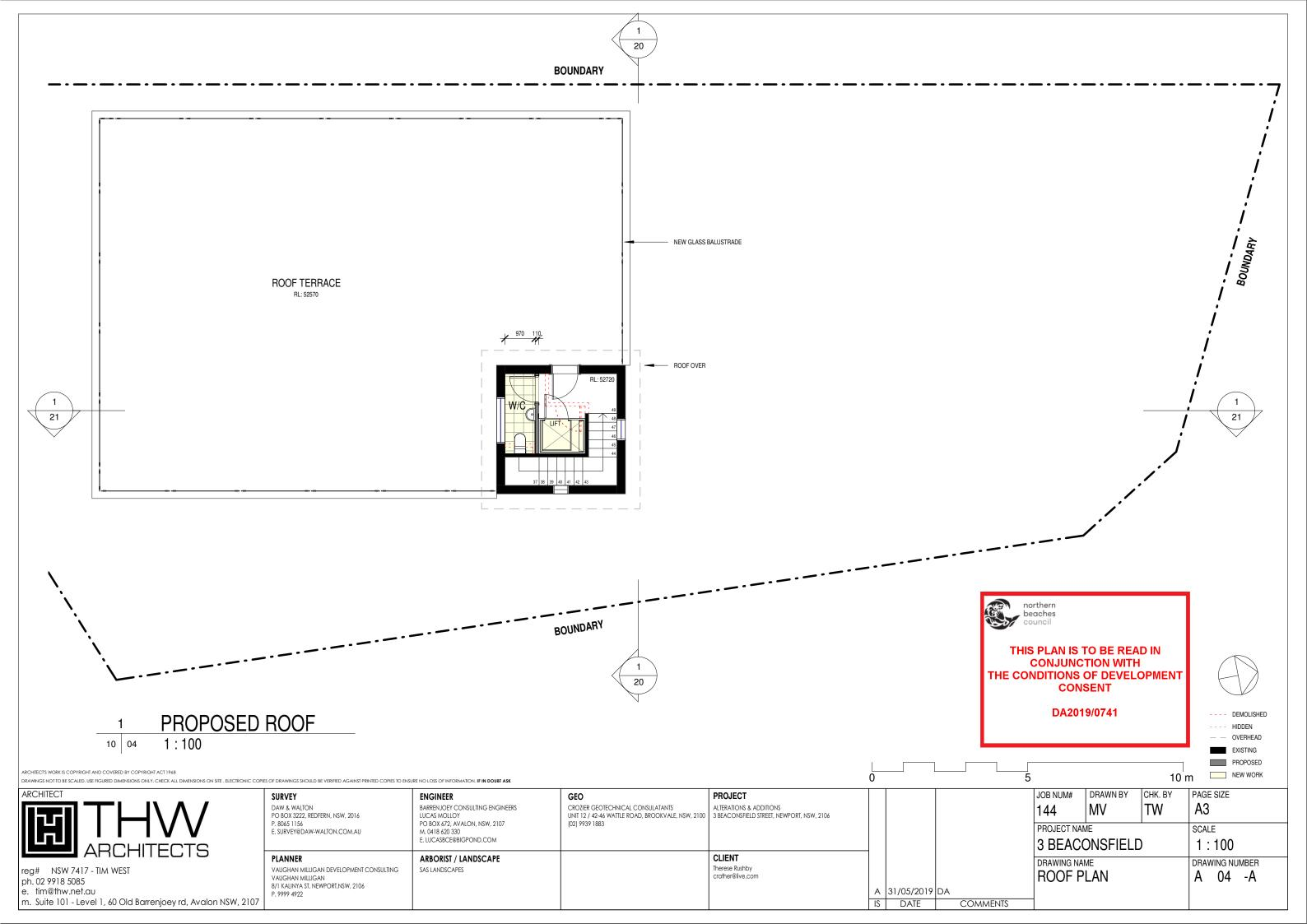
IOB NUM#	DRAWN BY	CHK. BY	PAGE SIZE		
144	MV	TW	A3		
PROJECT NAM	ΛΕ.	SCALE			
BEACONSFIELD 1:200					
SITE PLA			MD 00 -B		

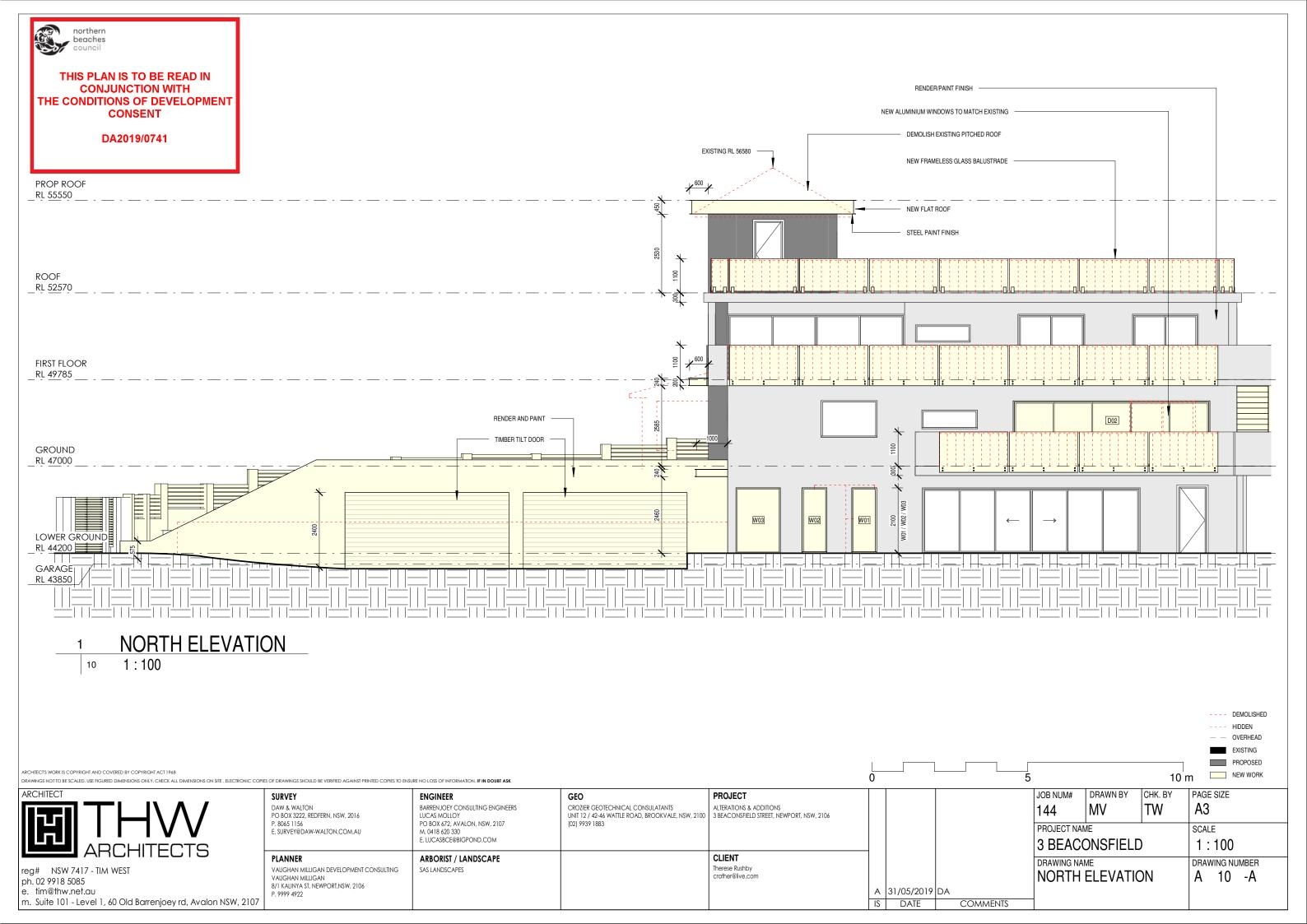








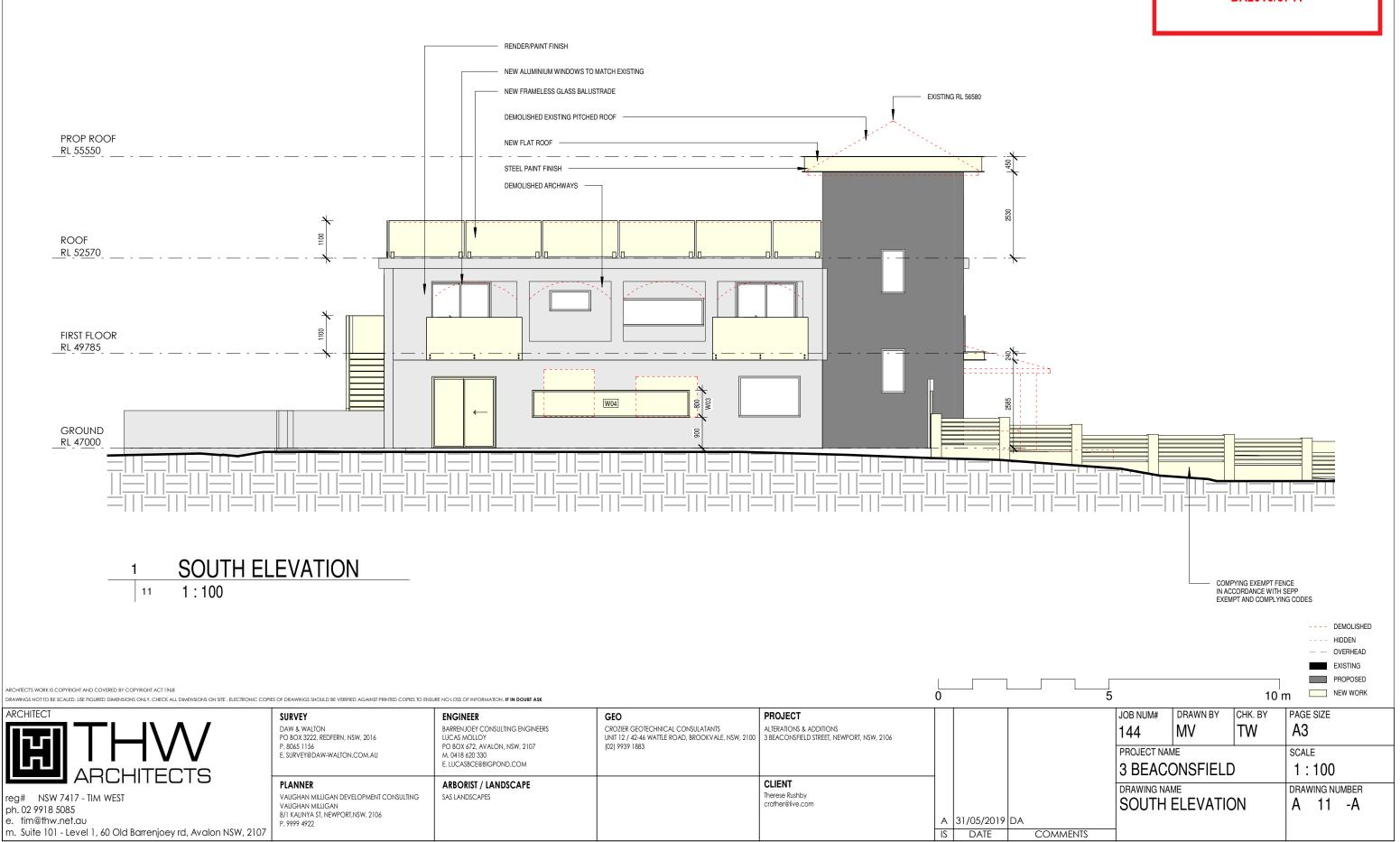


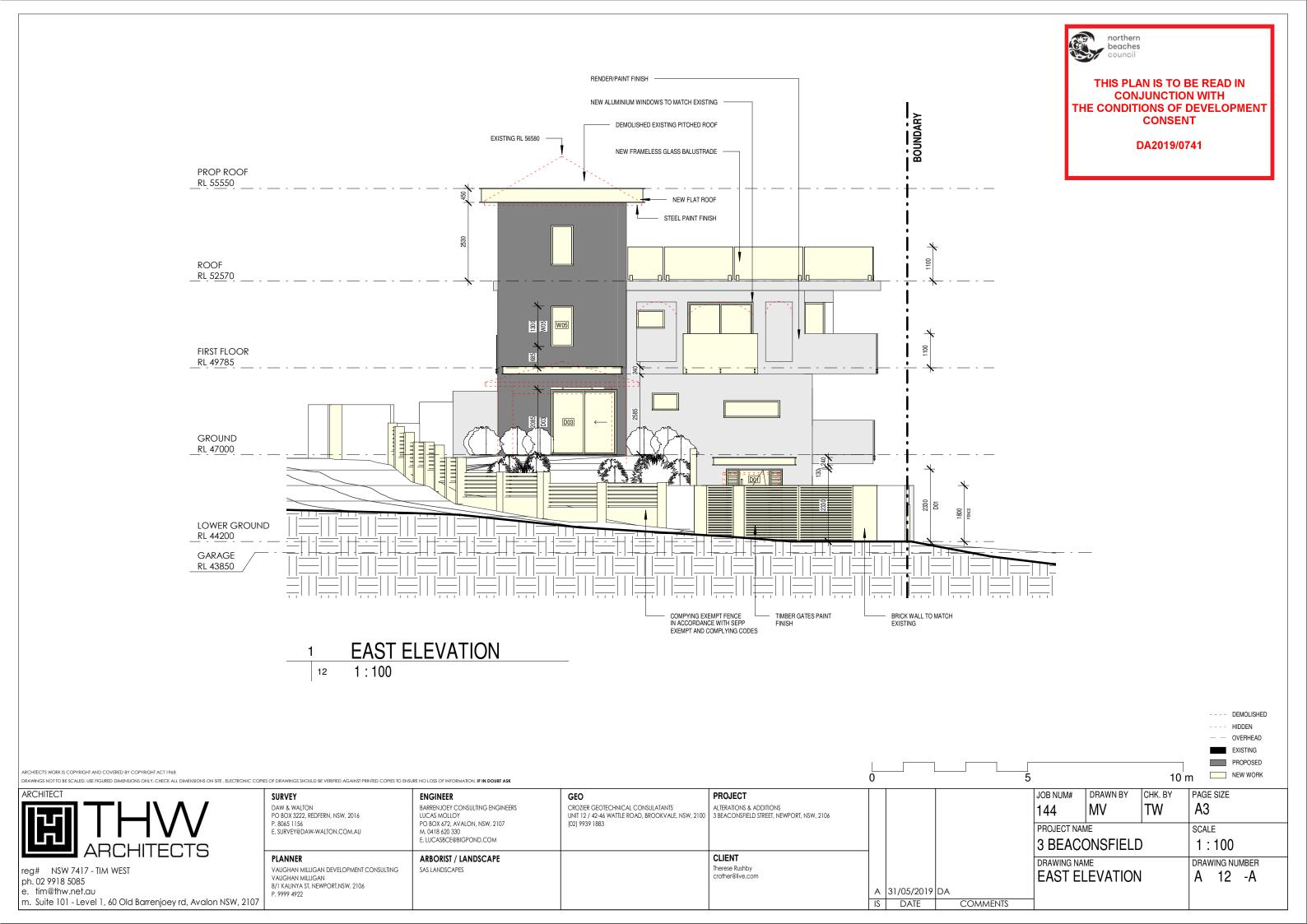


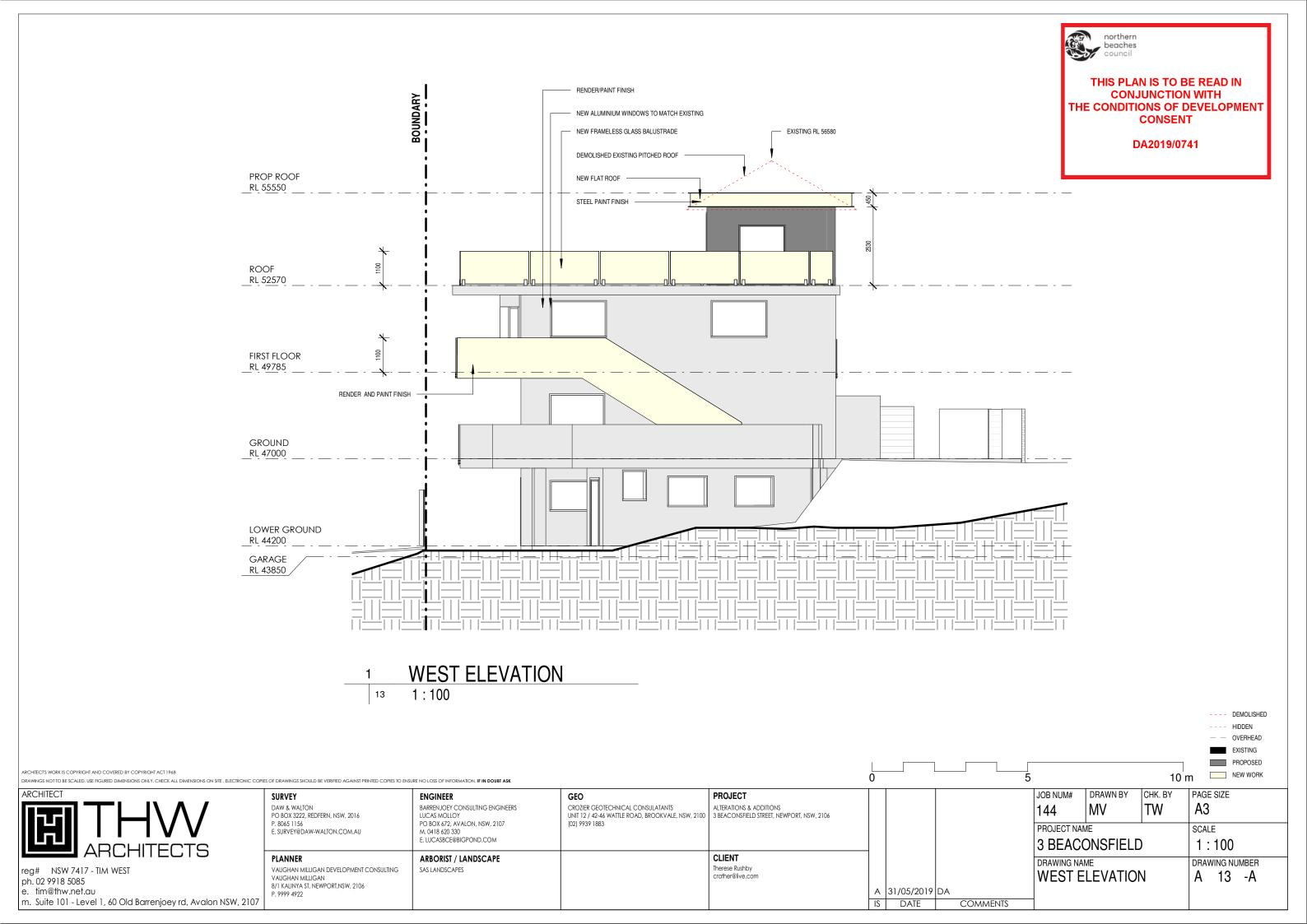


THIS PLAN IS TO BE READ IN
CONJUNCTION WITH
THE CONDITIONS OF DEVELOPMENT
CONSENT

DA2019/0741











RCHITECT'S WORK IS COPYRIGHT AND COVERED BY COPYRIGHT ACT 1968 DRAWINGS NOTTO BE SCALED, USE FIGURED DIMENSIONS ONLY, CHECK ALL DIMENSIONS ON SITE. ELECTRONIC COPIES OF DRAWINGS SHOULD BE VERIFIED AGAINST PRINTED COPIES TO ENSURE NO LOSS OF INFORMATION, IF IN DOUBT ASK

reg# NSW 7417 - TIM WEST ph. 02 9918 5085 e. tim@thw.net.au

m. Suite 101 - Level 1, 60 Old Barrenjoey rd, Avalon NSW, 2107

SURVEY PO BOX 3222, REDFERN, NSW, 2016 P. 8065 1156 E. SURVEY@DAW-WALTON.COM.AU

VAUGHAN MILLIGAN 8/1 KALINYA ST, NEWPORT,NSW, 2106 P. 9999 4922

VAUGHAN MILLIGAN DEVELOPMENT CONSULTING

PLANNER

LUCAS MOLLOY PO BOX 672, AVALON, NSW, 2107 M. 0418 620 330 E. LUCASBCE@BIGPOND.COM

ENGINEER

ARBORIST / LANDSCAPE

SAS LANDSCAPES

01 20

BARRENJOEY CONSULTING ENGINEERS

SECTION A

PROJECT GEO CROZIER GEOTECHNICAL CONSULATANTS
UNIT 12 / 42-46 WATTLE ROAD, BROOKVALE, NSW, 2100
(02) 9939 1883

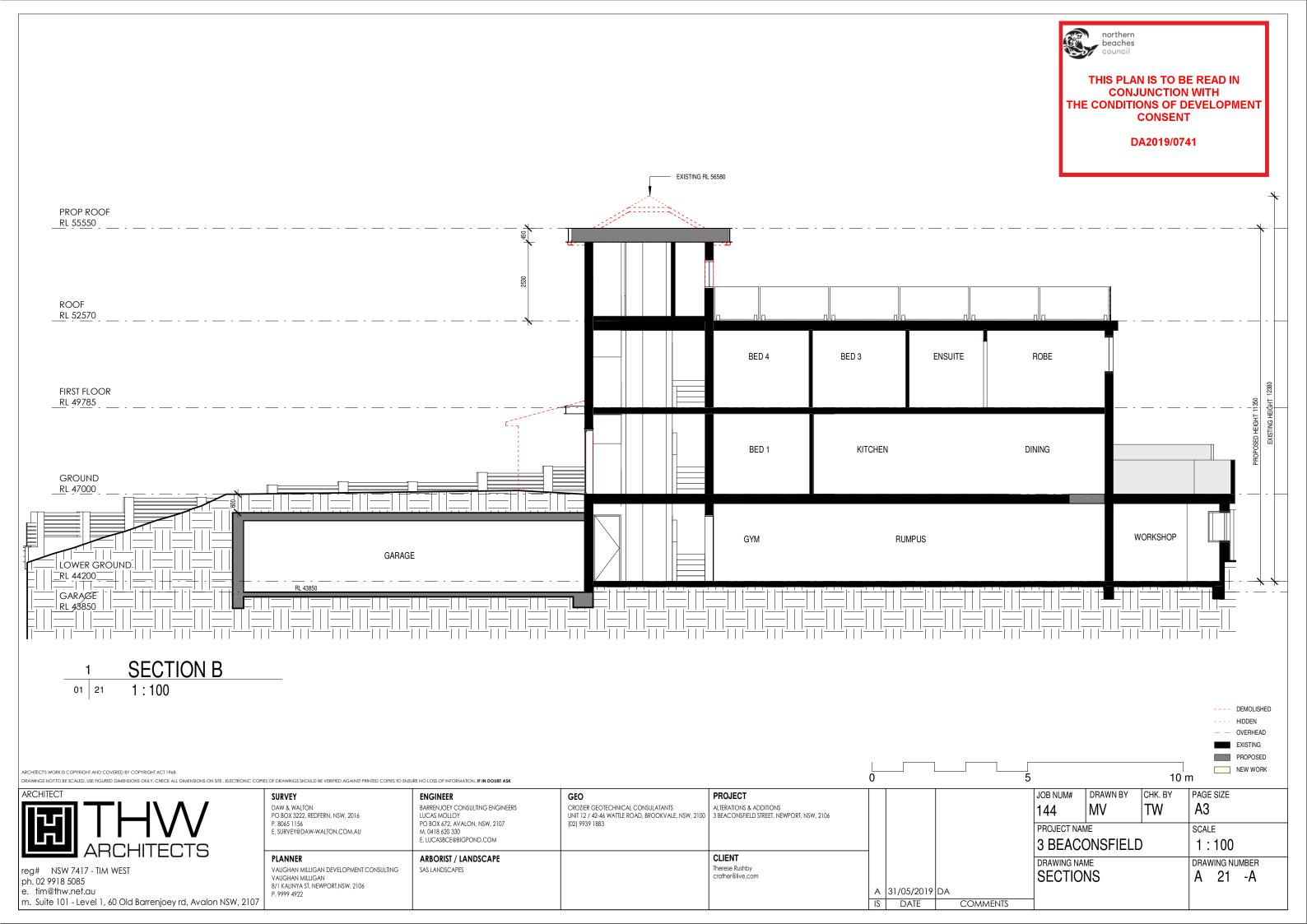
ALTERATIONS & ADDITIONS
3 BEACONSFIELD STREET, NEWPORT, NSW, 2106

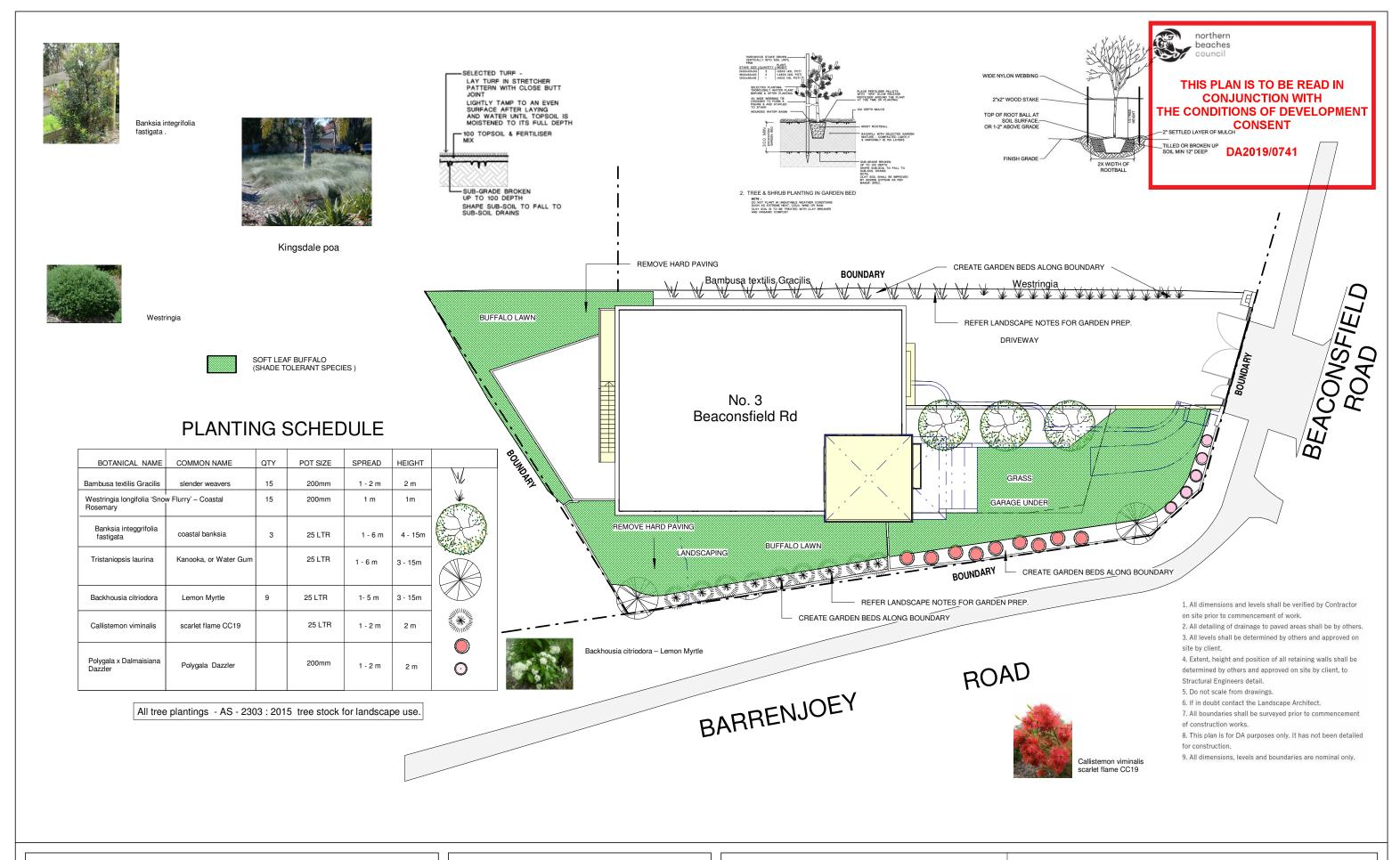
CLIENT

Therese Rushby crather@live.com

A 31/05/2019 DA

DATE





SAS Landscapes

abn 52 288 031 668

3 Ross st Newport

e: saslandscapes@gmail.com

p: 0438 182 455

Therese Rushby

3 Beaconsfield St Newport

LANDSCAPE (CONCEPT PL	.AN
Project number	1619	
Date	15-6-2109	L1
Drawn by	Author	

Checker Scale

Checked by

1:200

LANDSCAPE GENERAL SPECIFICATION AND NOTES

All landscape works and material supply to be in accordance with AS 4000, LCA guidelines and Occupational Health & Safety standards.

All landscape works to comply with relevant Australian Standards and relevant Building Codes

All dimensions and locations to be checked on site and confirmed by landscape site supervisor before commencement of works.

Do not scale from drawings. Dimensions take preference.

Plant schedule and quantities to be used as guide only and to be confirmed by contractor before final purchase of plants.

Final plant positions to be determined on site (by Landscape Supervisor).

REMOVAL OF NOXIOUS WEEDS: As a duty of care exists for all contractors, if a noxious weed exists onsite it should be removed after discussion with the owner or site supervisor.

ENVIRONMENTAL MANAGEMENT AND SEDIMENT CONTROL: All Landscape works to adhere with Environmental Legislation outlined in the Protection of the Environment Operations Act 1997, by the EPA NSW.

It is highly recommended to use Dial Before You Dig services - contact for information at www.dialbeforeyoudig.com.au or call 1100.

TREES: All trees to be staked: use 2 x hardwood 50x50mm stakes and hessian webbing. See

- 1. Install turf rolls diagonal to the fall of the land. Roll turf following installation, and water as required. Use soft leaf Buffalo sp.
- 2. 50 70mm topsoil underlay to be used in ground preparation. Note: check ph after construction and before laying turf, adjust as required for optimum plant growth.

- 1. Contractor is to check soil pH levels two weeks prior to planting, and allow for reasonable adjustments, using lime or similar to ensure plant viability.
- 2. Break up existing ground surface using mattock, rotary hoe or tractor tine as required.
- 3. Topsoil sandy loam 50mm depth to turf areas.
- 4. Where necessary mound soil to assist in soil drainage to avoid root rot and poor plant growth.
- 5. Incorporate 1/4 tonne organic soil mix into holes where trees are planted, using recycled leaf litter
- 6. Soil quality to be Australian Native Landscape Standard.
- 7. Supply and install 'Garden Mix' to all garden beds incorporated into the top 300mm of existing site profile. Note: use rotary hoe as required. Do not just place on top of ground.

MULCH: Mulch to be installed to all planter beds to a depth of 75mm. Mulch type to be Recycled Leaf Litter ideally from local tree company based on more native plants than general exotics.

EDGING: See plan for locations. Top edge higher than lawn to allow garden beds to be aerated and mounded.

LIGHTING: Future plans TBA

MAINTENANCE: New plants to receive regular deep irrigation for a minimum of 12 weeks establishment period. Seasonal pruning, fertilising and pest and disease checks to be carried out. Advice by qualified horticulturalist recommended.

IRRIGATION: Drip irrigation TBA.



Westringia



polygala



teucrium fruticans



THIS PLAN IS TO BE READ IN **CONJUNCTION WITH** THE CONDITIONS OF DEVELOPMENT **CONSENT**

beaches

DA2019/0741

Banksia integgrifolia fastigata



Kingsdale poa



Bambusa textilis Gracilis



Westringia longifolia 'Snow Flurry' – Coastal Rosemary



Site Area 698 sqm

Landscaping

Existing Landscaping 233 sqm 33% Proposed Landscaping 338 sgm 48%

14.66m

0.86m Unchanged

3.19m/3.06m

2.41m/Unchanged

Height

12.4m 11.3m Proposed

Setbacks

Existing Front Set Back Proposed Front Set Back

Existing Rear Set Back Proposed Rear Set Back

Existing Side Set Backs Proposed Side Set Backs

Alpine nurseries

ALPINE NURSERIES

The Bamboo Man (mona vale)

LIST OF PREFERED SUPPLIERS

Green Life Turf suppliers



SAS Landscapes

abn 52 288 031 668

3 Ross st Newport

e : saslandscapes@gmail.com

p: 0438 182 455

Therese Rushby

3 Beaconsfield St Newport

PLANT DETAILS / NOTES

Project number	1619		_	
Date	15-6-2109		L2	
Drawn by	Author			
Checked by	Checker	Scale		