

A – BALCONY, DECK, PATIO

FALLS FOR DRAINAGE

CAR ENTRY POINT



SITE AREA: 847.2 sq.m. EXISTING STORAGE: 19.6 sq.m. EXISTING GROUND FLOOR: 103.3 sq.m. EXISTING STUDY: 7.8 sq.m. EXISTING DECK: 12.7 sq.m. EXISTING CARPORT: 20.4 sq.m. NEW FIRST FLOOR: 86.9 sq.m. NEW FIRST FLOOR: 86.9 sq.m. NEW FIRST FLOOR BALCONY: 24.9 sq.m. NEW LOWER GROUND FLOOR: 122.9 sq.m. NEW LOWER GROUND FLOOR: 122.9 sq.m. NEW LOWER GROUND FLOOR DECK: 34.5 sq.m. NEW LOWER GROUND FLOOR DECK: 40.9 sq.m. NEW GARAGE, ENTRY & CORRIDOR: 88.4 sq.m.

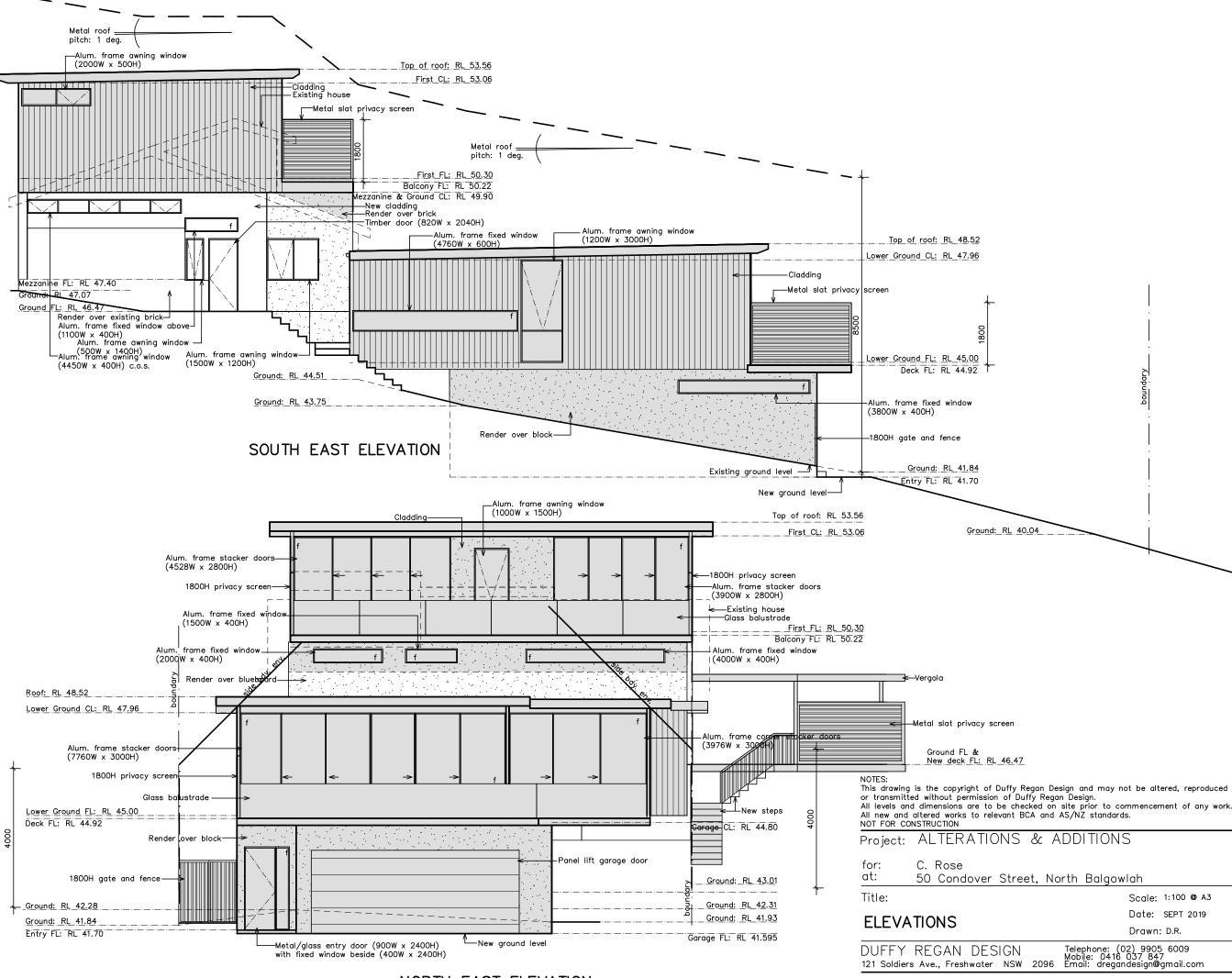
NOTES: This drawing is the copyright of Duffy Regan Design and or transmitted without permission of Duffy Regan Design All levels and dimensions are to be checked on site pri All new and altered works to relevant BCA and AS/NZ NOT FOR CONSTRUCTION

Project: ALTERATIONS & ADD for: C. Rose at: 50 Condover Street, North Title:

SITE PLAN

DUFFY REGAN DESIGN Telep Mobil 121 Soldiers Ave., Freshwater NSW 2096

NIC. DRIVEWAL poim tree SJEPS Opp Opp Opp Opp Opp Opp Opp	CONDOVER
ind may not be altered, reproduced ign. rior to commencement of any work. Z standards.	
ITIONS	Job. No. 639/19
Balgowlah Scale: 1:200 @ A3 Date: SEPT 2019 Drawn: D.R.	Revision:
phone: (02) 9905 6009 e: 0416 037 847 il: dregandesign@gmail.com	Drawing No. DA-01



NORTH EAST ELEVATION

Job. No. 639/19

Scale: 1:100 @ A3 Date: SEPT 2019

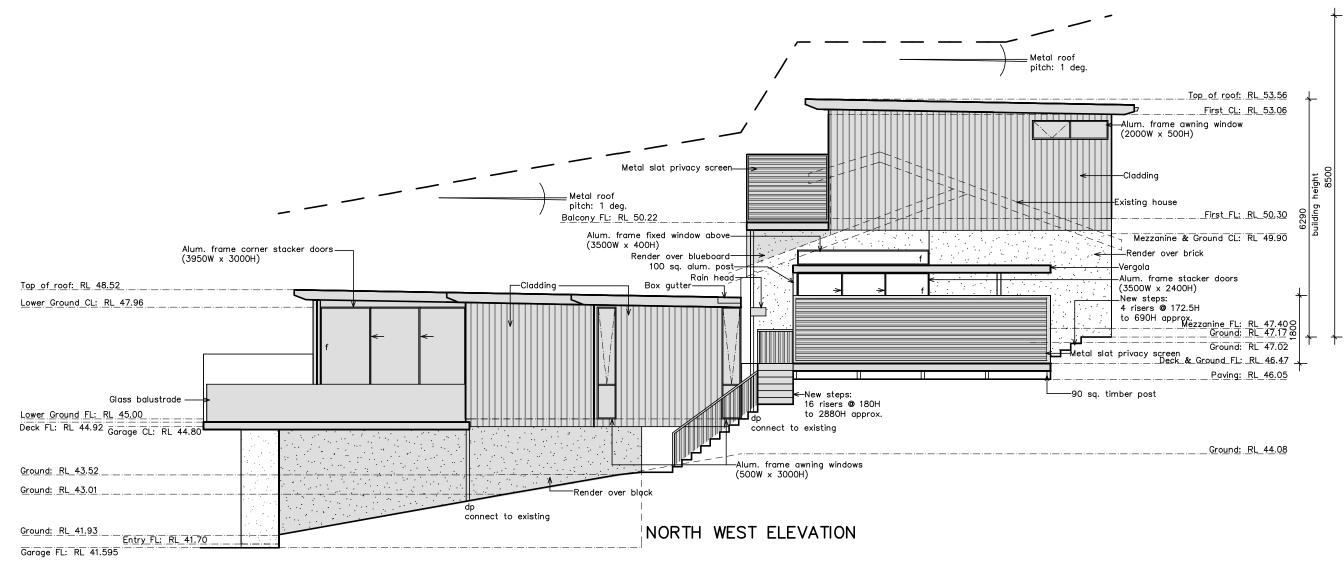
Revision:

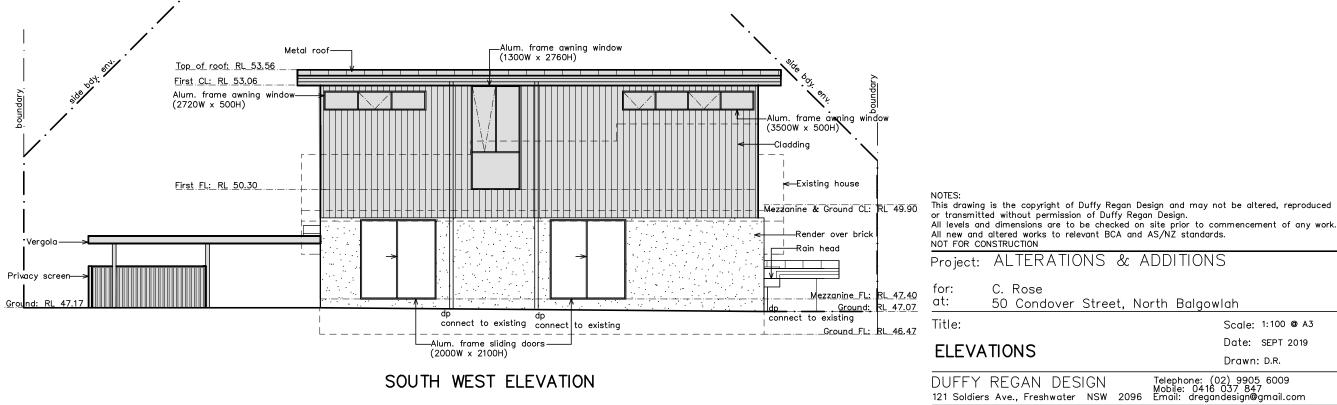
Drawn: D.R.

Telephone: (02) 9905 6009 Mobile: 0416 037 847 Email: dregandesign@gmail.com

Top of kerb: RL 37.30

Drawing No. DA-06





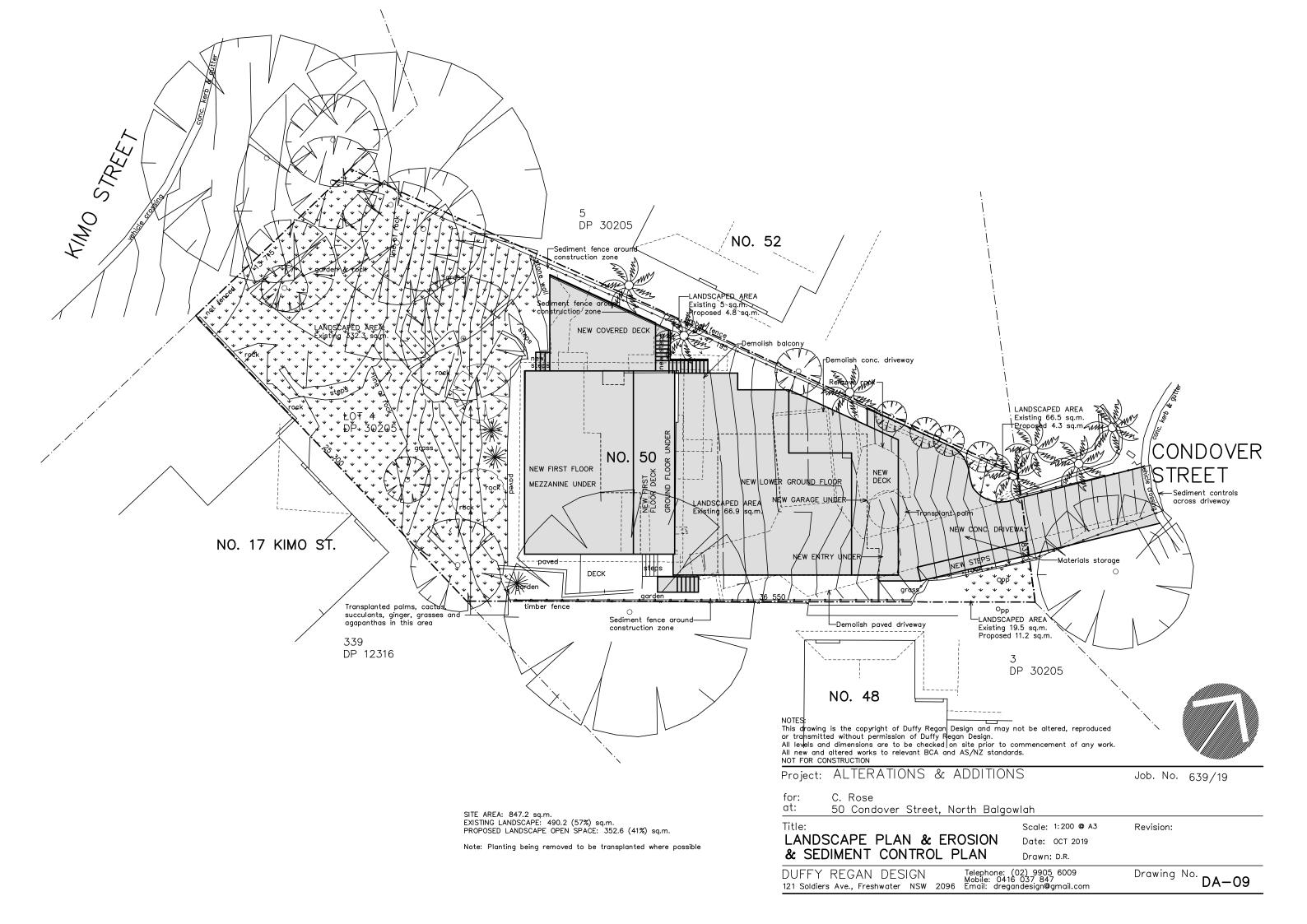
Job. No. 639/19

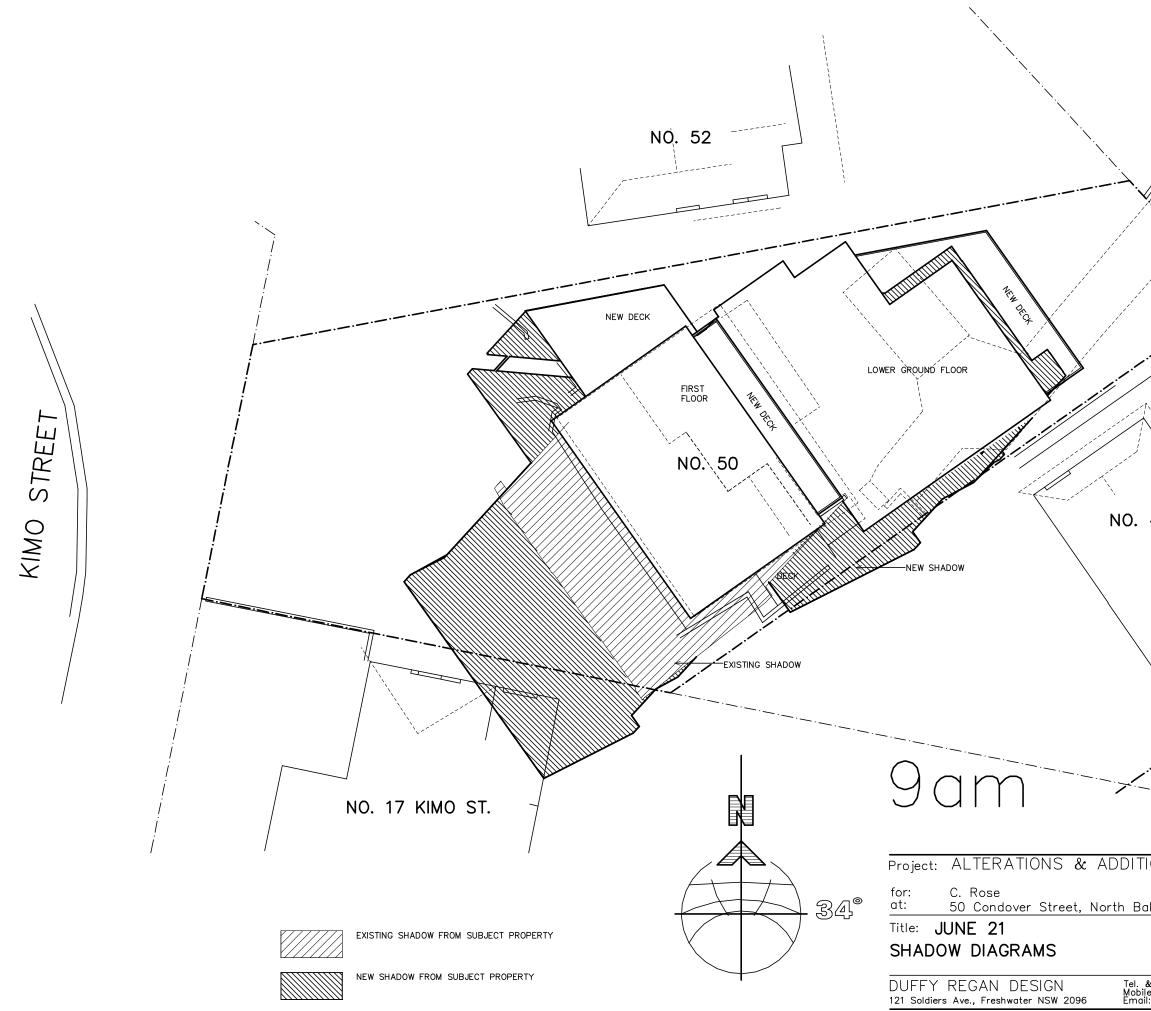
Scale: 1:100 @ A3 Date: SEPT 2019

Revision:

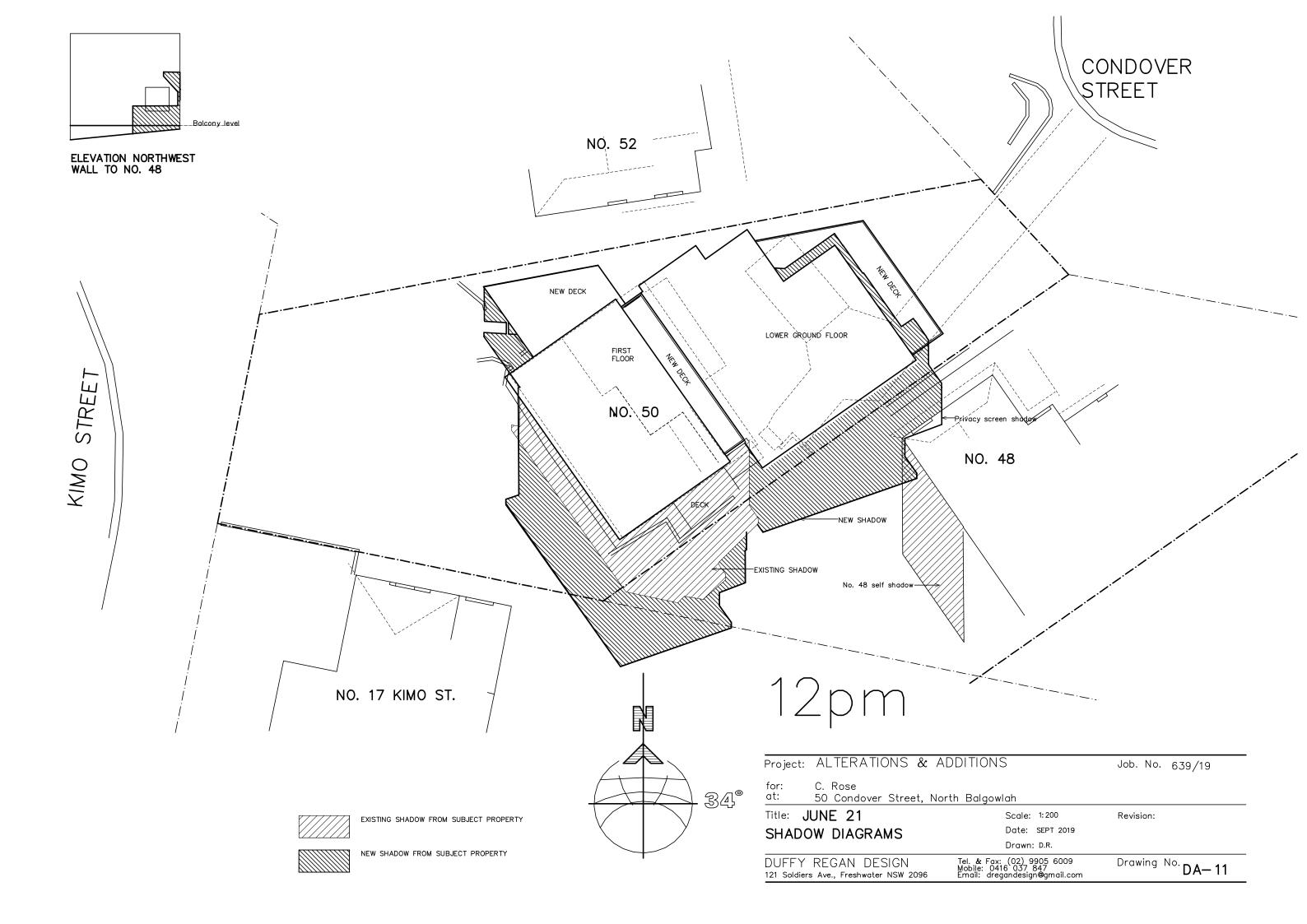
Drawn: D.R.

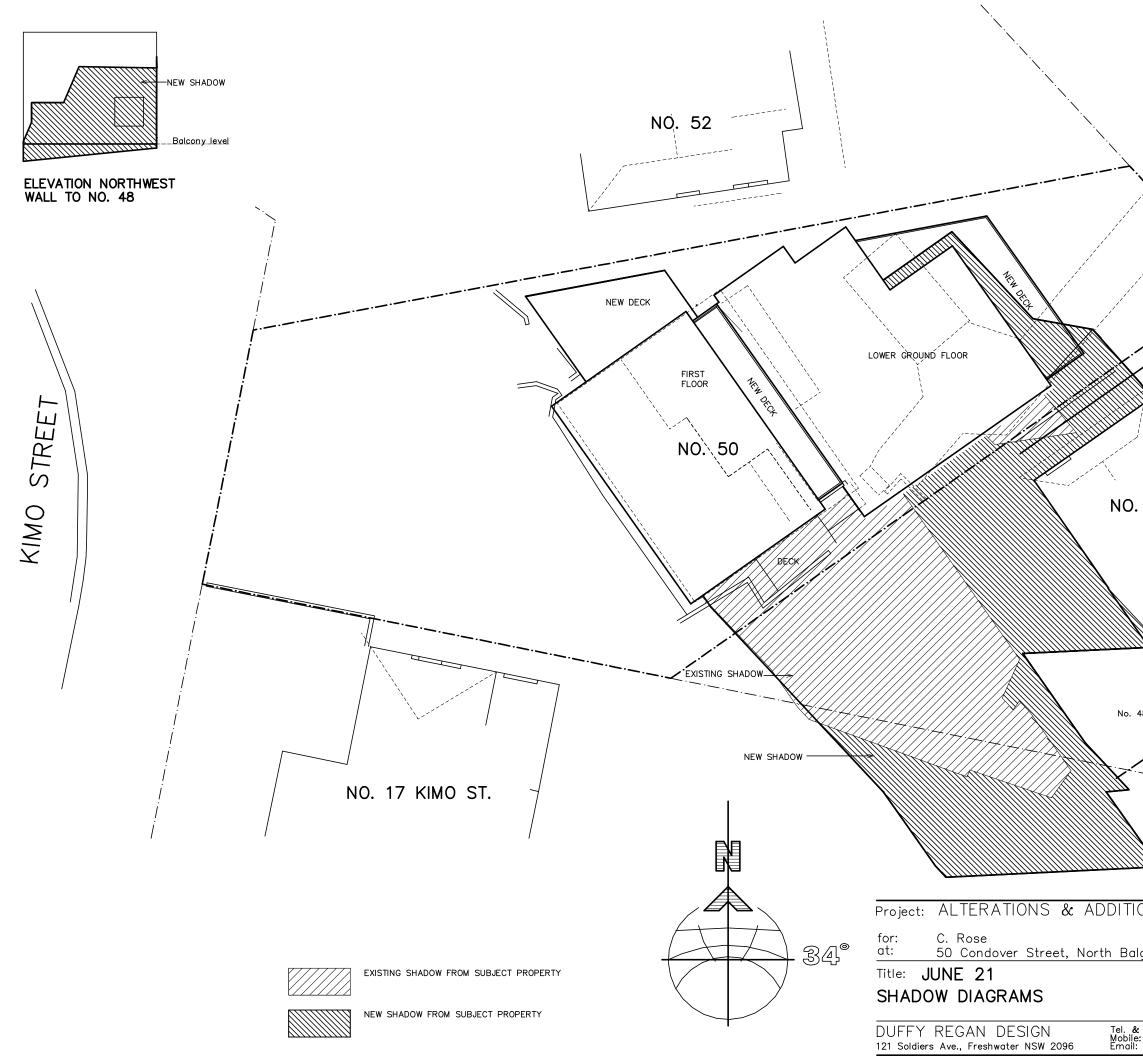
Drawing No. DA-07





CONE	DOVER
48	
IONS	Job. No. 639/19
algowlah	
Scale: 1:200 Date: SEPT 2019 Drawn: D.R.	Revision:
& Fax: (02) 9905 6009 e: 0416 037 847 l: dregandesign@gmail.com	Drawing No. DA-10





CONDOVER	
	· _ · _
48	r
48 self shadows	
Zno	
ONS Job. No. 639/19	
, Igowlah Scale: 1:200 Revision: Date: SEPT 2019	
Drawn: D.R. Fax: (02) 9905 6009 : 0416 037 847 dregandesign@gmail.com Drawing No. DA- 12	

New wall types – double brick, block, brick	Garage & entry – block & Concrete
veneer, timber frame	lower ground – Timber & steel frame
	ground – brick veneer t.m.e.
	first – timber frame
Existing Brick walls – render or other finish	Bag render/render
Block walls – render or other finish	Render
Timber & steel frame & wall cladding	Metal
Roof material – , metal	Kliplok
colour (for basix)	Windspray
New windows and doors-timber frame or	Aluminium frame
aluminium frame – and size	Sizes as per plan
New window type – sliding, awning, double	As per schedule
hung, bi-fold, louvre	
New window glass type – clear, translucent	As per schedule
New door type – sliding, bi-fold	As per plan and schedule
Entry doors – Front Entry	Aluminium and glass (900x2040x 40)
Laundry (back door)	solid timber (820x2040x40)
Floor construction –	Garage & entry – concrete
	Living - concrete
	All other –timber
Flooring – timber or tile	Entry,Lower ground -finished concrete/tile
	Bathrooms -tiles
	Other floors - timber
Deck flooring – timber or tile	Lower ground – finished concrete/tile
	Ground floor covered deck – timber/tile
	first floor decks –tile
Deck roof-Vergola –,	Colorbond & Aluminium/ louvres
	2x Aluminium 100x100mm posts
Deck posts –	Timber H3 90x90mm
External stairs – timber, steel or concrete	North, East, West, South – concrete/tile, timber
	Metal handrail, timber and glass balustrade

Handrail and balustrade material –timber,	
stainless steel, glass – and type	
	Entry - Concrete/tile
Internal stairs –	From Lower ground to Ground Floor- Timber
	First Floor – timber
Handrail, glass – and type	-stainless steel
New hot water tank – type and size	Solahart Powerstore 315L Hot water system (
	situated under house)
Garage door – roll-a-door, panel lift	Panel lift
Solar panels – size, quantity and location	Solahart 300W Panels x 34.
	1670mmx1000mmx32mm
	Situated on roof over Lower Ground(Living)
Privacy screens – height, type and material	Metal slat
Pergolas over windows – size and material	NE& NW windows 116mm metal projection
	above.
Pool and surrounds- size, location, materials	N/A
Water tank – size, location, litres	3,000 Slimline Poly Tank situated in space behind
	garage.
Roof insulation (for basix)	Bradford Anticon FBS-1
Exterior wall insulation (for basix)	Bradford Gold HP R2.7 & Soundscreen R2.5
Interior wall insulation (for basix)	Bradford Gold HP R2.7 & Soundscreen R2.5
Ceiling insulation (for basix)	Bradford Gold R3.5
Air Con	Mitsubishi –situated unde rhouse
Colours	Roof& fascia – Windspray
	Fascia feature/ surround - Monument
	Render, Eaves - Lexicon half
	Entry door – Timber/Aluminium anodised/glass
	Back door- solid timber - Lexicon half
	Garage door panels- copper
	Vergola – Shale Grey