





REVISION DATE OF ISSUE STATUS

OCT 24

AMENDMENTS

PROJECT 11 FLORENCE TCE | SCOTLAND ISLAND | SCALE

STAGE [

CLIENT JAMES WISH
DESIGNED BY SHED

DRAWN BY SHED
CHECKED BY CH

1:100

SITE PHOTOS

DRAWING NO.

DRAWING TITLE

2401 - DA 001 A





ECOMODE Design ABN: 79 845 824 261

41 Robert Street

Bellingen NSW 2454

M: 0410 605 614 E: zoltan@ecomode.com.au

21 July 2024

MINIMUM BASIX REQUIREMENTS - 11 Florence Terrace, Scotland Island

WATER

WELS Water Rating

- 3star rated (>7.5 but <= 9 L/min) showerheads to all new showers
- 3star rated toilets
- 3star rated taps

THERMAL PERFORMANCE

INSULATION

- R1.3 bulk insulation to all new framed external walls
- R0.8 insulation to new externally exposed floor structure
- R2.32 insulation to all new ceilings
- Foil to underside of new roofing

EXTERNAL COLOURS

• Light (SA<0.475) roof colour to all new roofing

GLAZED WINDOWS & DOORS

- Timber or UPVC with clear glazing to all new windows and doors;
 - o U=5.71 & SHGC=0.66

ENERGY

HWS

Connect to existing Hot Water System

AMENDMENTS

FLUORESCENT OR LED LIGHTING

• The applicant must ensure a minimum of 40% of new or altered light fixtures are fitted with fluorescent, compact fluorescent, or light-emitting-diode (LED) lamps.


> 11 FLORENCE TCE | SCOTLAND ISLAND | SCALE 1:100 STAGE JAMES WISH CLIENT DESIGNED BY SHED SHED

CHECKED BY CH

DRAWING TITLE BASIX

2401 - DA 003 A

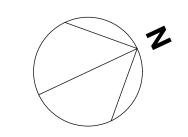




OCT 24

STAGE JAMES WISH CLIENT DESIGNED BY SHED DRAWN BY SHED CHECKED BY CH

1:100



SKETCH 1

2401 - DA 010 A

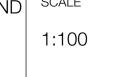




OCT 24

STAGE JAMES WISH CLIENT

DESIGNED BY SHED DRAWN BY SHED CHECKED BY CH





SKETCH 2

2401 - DA 011 A





REVISION DATE OF ISSUE STATUS OCT 24

AMENDMENTS

11 FLORENCE TCE | SCOTLAND ISLAND | SCALE 1:100

STAGE JAMES WISH CLIENT DESIGNED BY SHED DRAWN BY SHED

CHECKED BY CH

DRAWING TITLE SKETCH 3

DRAWING NO. 2401 - DA 012 A





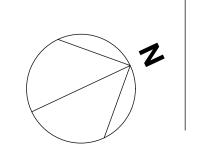
REVISION DATE OF ISSUE STATUS OCT 24

AMENDMENTS

JAMES WISH CLIENT DESIGNED BY SHED DRAWN BY SHED CHECKED BY CH

STAGE

1:100



DRAWING TITLE SKETCH 4

2401 - DA 013 A





REVISIONDATE OF ISSUESTATUSAOCT 24

AMENDMENTS

PROJECT 11 FLORENCE TCE | SCOTLAND ISLAND | SCALE

STAGE [

CLIENT JAMES WISH
DESIGNED BY SHED

DRAWN BY SHED
CHECKED BY CH

1:100

SKE

SKETCH 5

DRAWING NO.

DRAWING TITLE

2401 - DA 014 A





REVISION DATE OF ISSUE STATUS

OCT 24

AMENDMENTS

PROJECT 11 FLORENCE TCE | SCOTLAND ISLAND | SCALE

STAGE

CLIENT JAMES WISH
DESIGNED BY SHED

DRAWN BY SHED
CHECKED BY CH

AND SCALE 1:100 SKETCH 6

DRAWING NO.

2401 - DA 015 A



EX CL EXISTING CLADDING (HORIZONTAL TIMBER LOGS)

DP DOWNPIPE



REVISION DATE OF ISSUE STATUS **AMENDMENTS** OCT 24

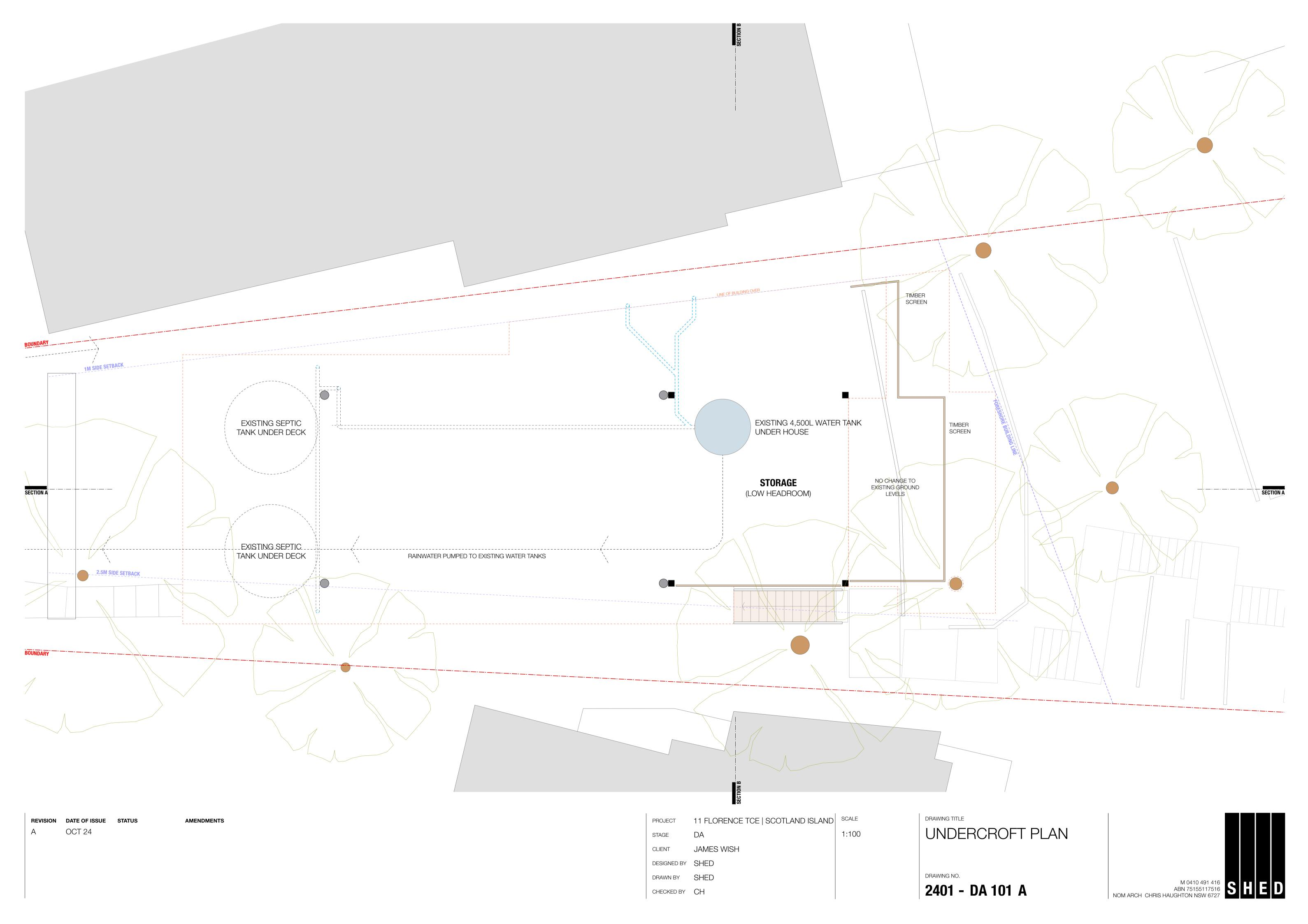
11 FLORENCE TCE | SCOTLAND ISLAND | SCALE STAGE JAMES WISH CLIENT DESIGNED BY SHED DRAWN BY SHED CHECKED BY CH

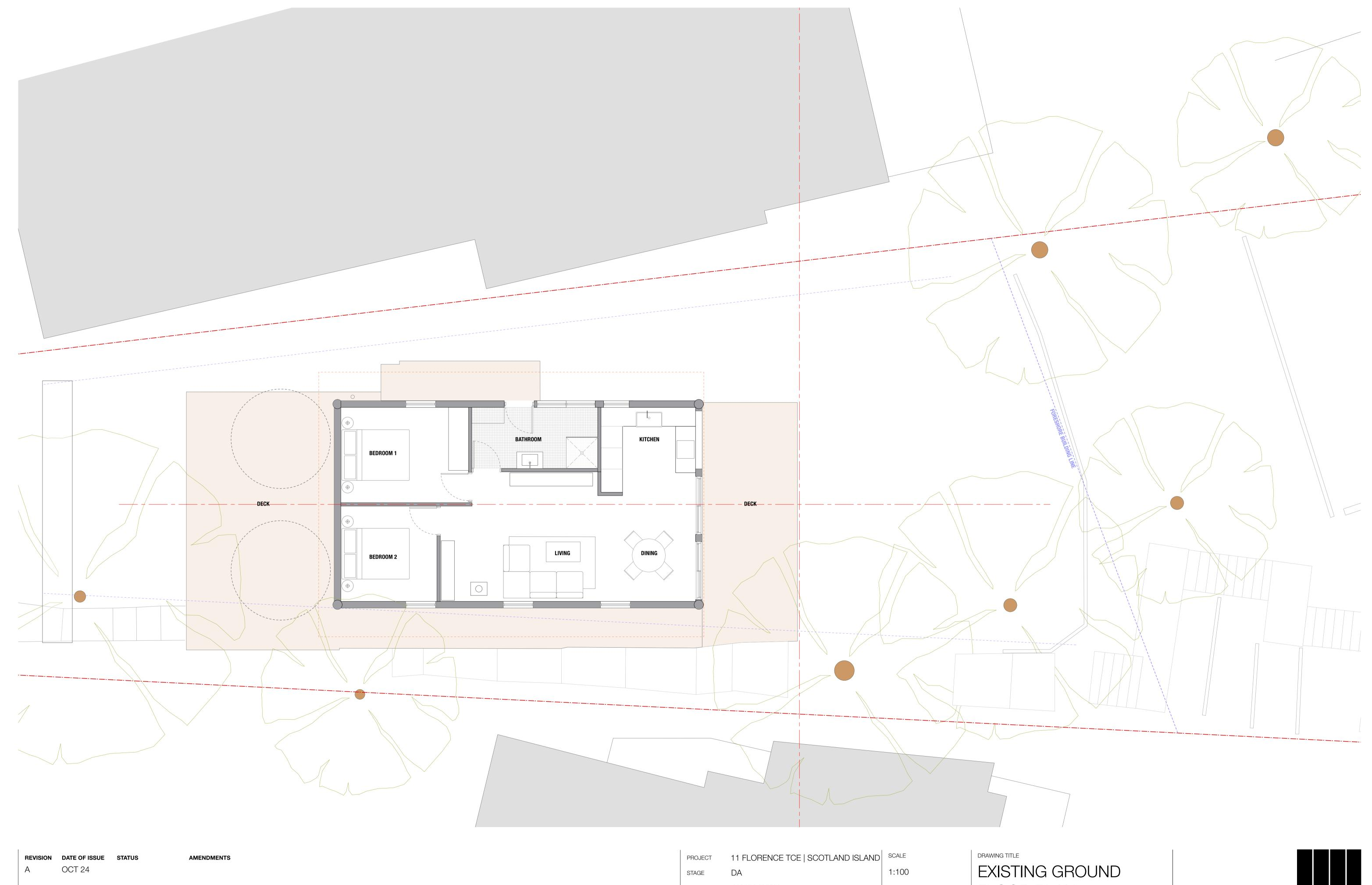
1:200

DRAWING TITLE SITE PLAN

2401 - DA 050 A

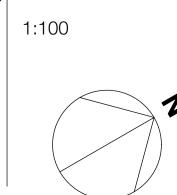






JAMES WISH

DESIGNED BY SHED CHECKED BY CH

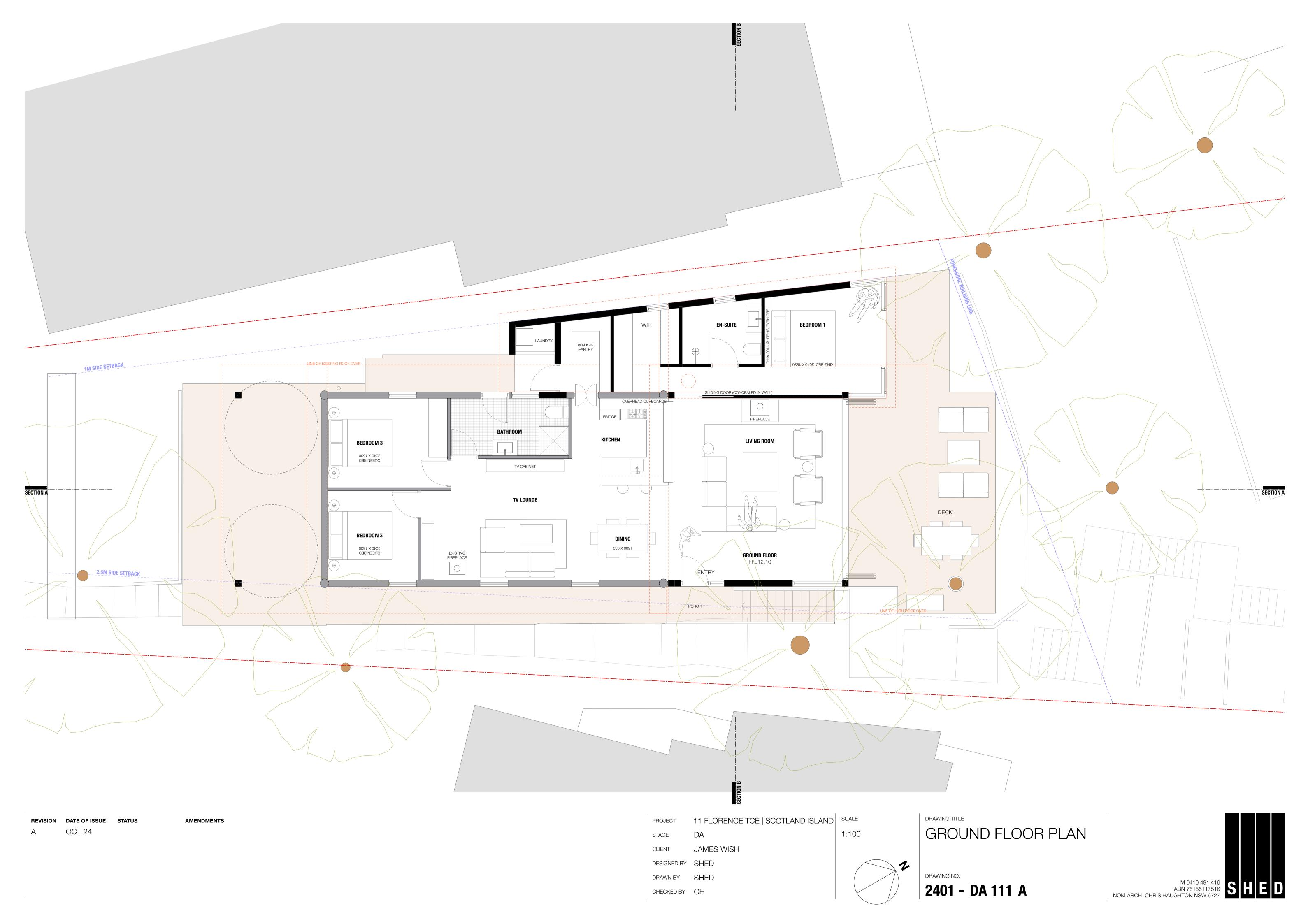


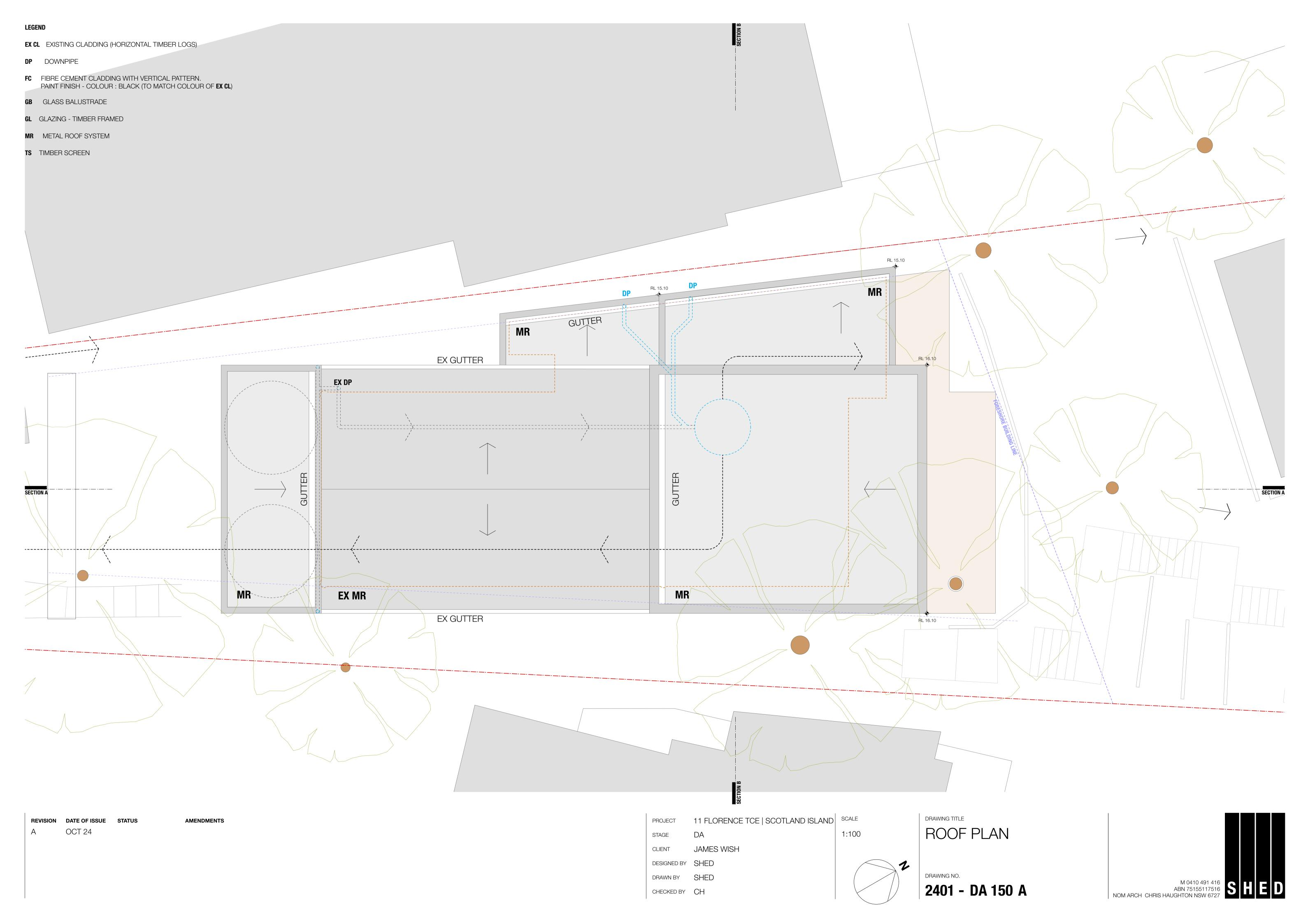
FLOOR PLAN

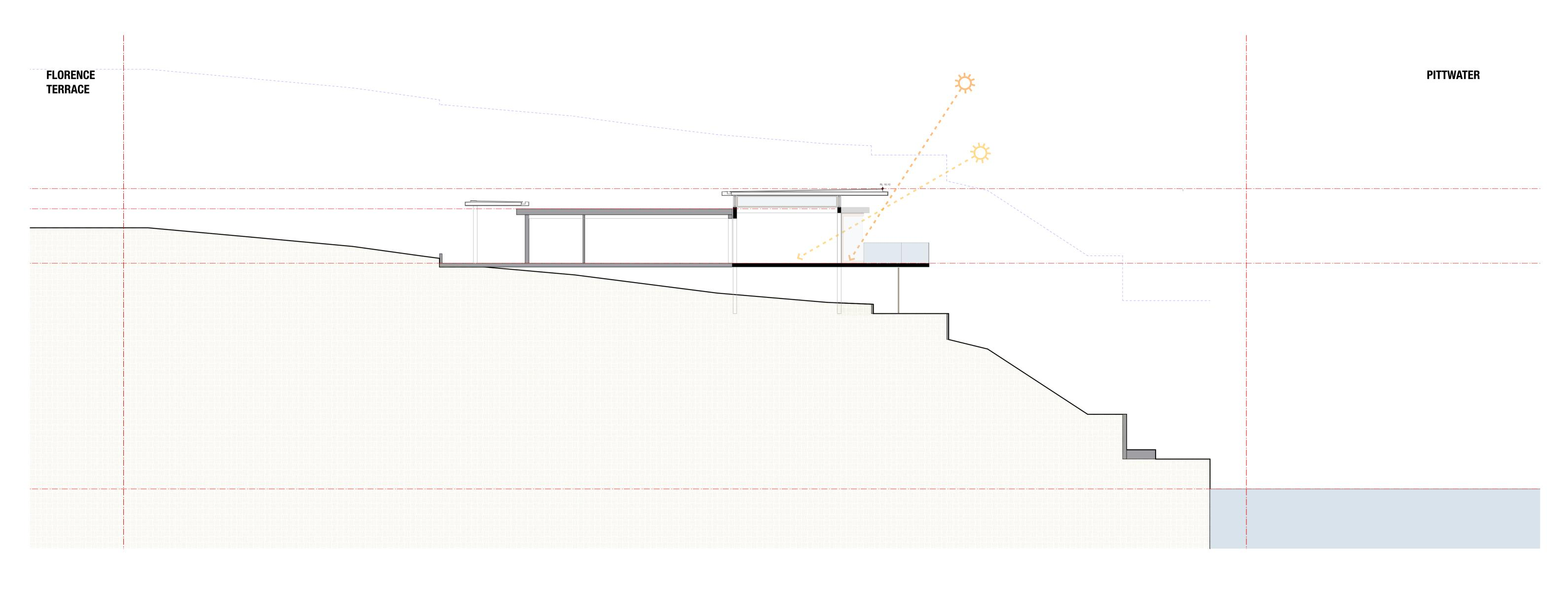
2401 - DA 105 A











REVISION DATE OF ISSUE STATUS AMENDMENTS

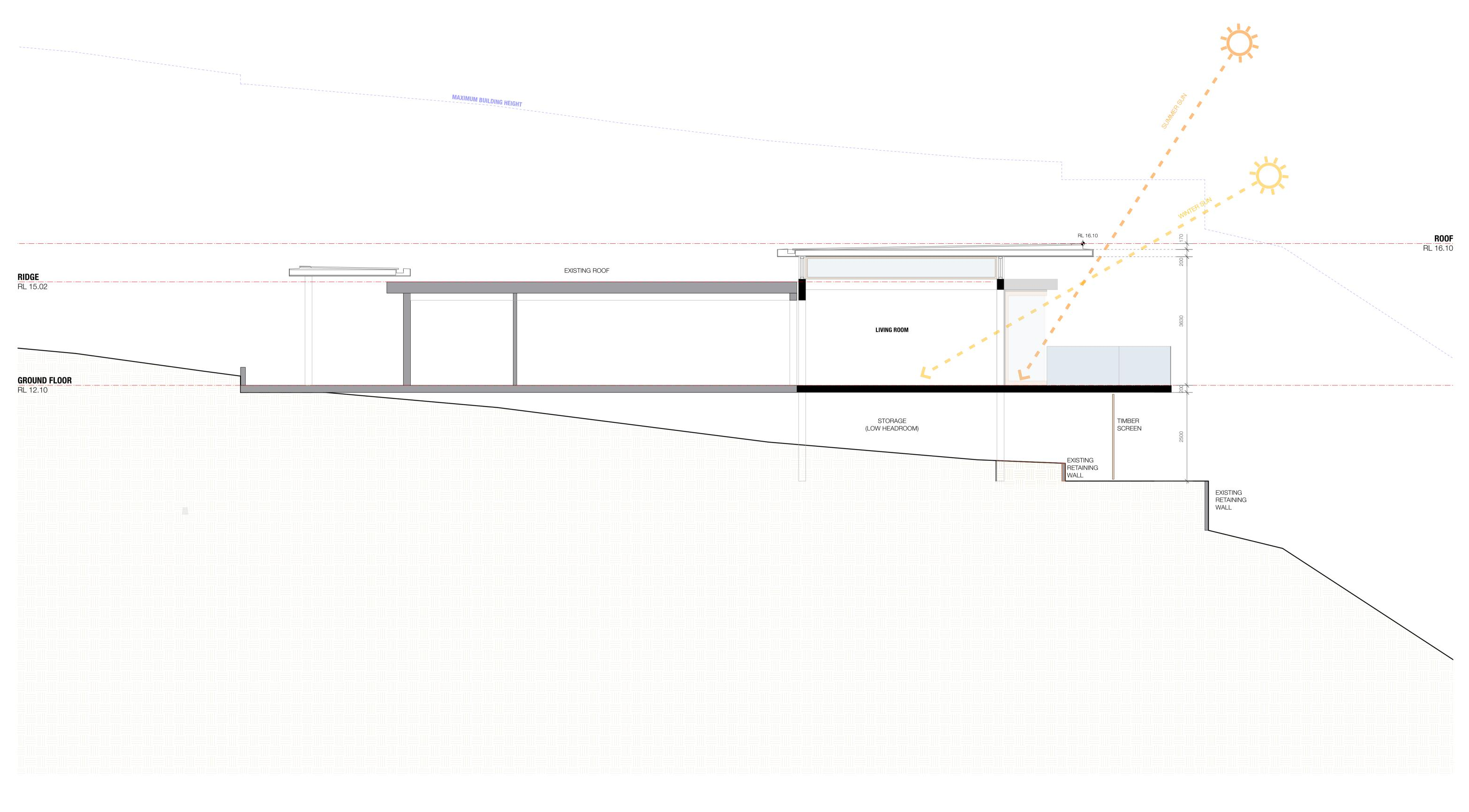
A OCT 24

LONG SITE SECTION

DRAWING NO.

2401 - DA 200 A





A OCT 24

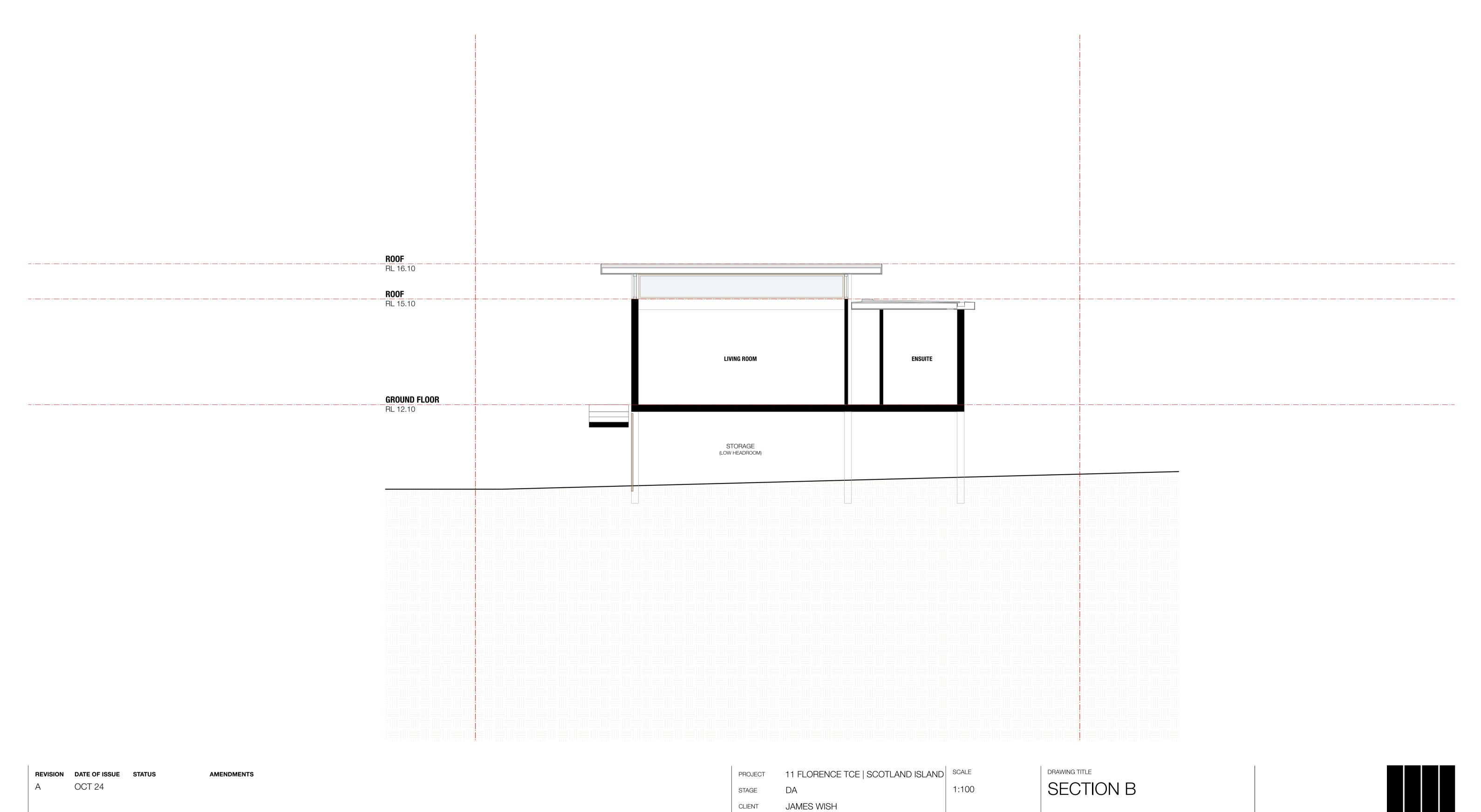
AMENDMENTS

1. BUILDING ENVELOPE AMENDED TO REDUCE OVER-SHADING IMPACTS

PROJECT 11 FLORENCE TCE | SCOTLAND ISLAND | SCALE | STAGE DA 1:100 |
CLIENT JAMES WISH | DESIGNED BY SHED | DRAWN BY SHED | CHECKED BY CH







DESIGNED BY SHED

DRAWN BY SHED

CHECKED BY CH

DRAWING NO.

2401 - DA 202 A

M 0410 491 416 ABN 75155117516 NOM ARCH CHRIS HAUGHTON NSW 6727

LEGEND EX CL EXISTING CLADDING (HORIZONTAL TIMBER LOGS) DP DOWNPIPE FC FIBRE CEMENT CLADDING WITH VERTICAL PATTERN. PAINT FINISH - COLOUR: BLACK (TO MATCH COLOUR OF EX CL) GB GLASS BALUSTRADE GL GLAZING - TIMBER FRAMED MR METAL ROOF SYSTEM TS TIMBER SCREEN

REVISION DATE OF ISSUE STATUS

OCT 24

AMENDMENTS

EXISTING PERGOLA STRUCTURE (TO BE DEMOLISHED) EX CL GROUND FLOOR RL 12.10

STAGE

DESIGNED BY SHED

DRAWN BY SHED

CHECKED BY CH

JAMES WISH

11 FLORENCE TCE | SCOTLAND ISLAND | SCALE

1:100

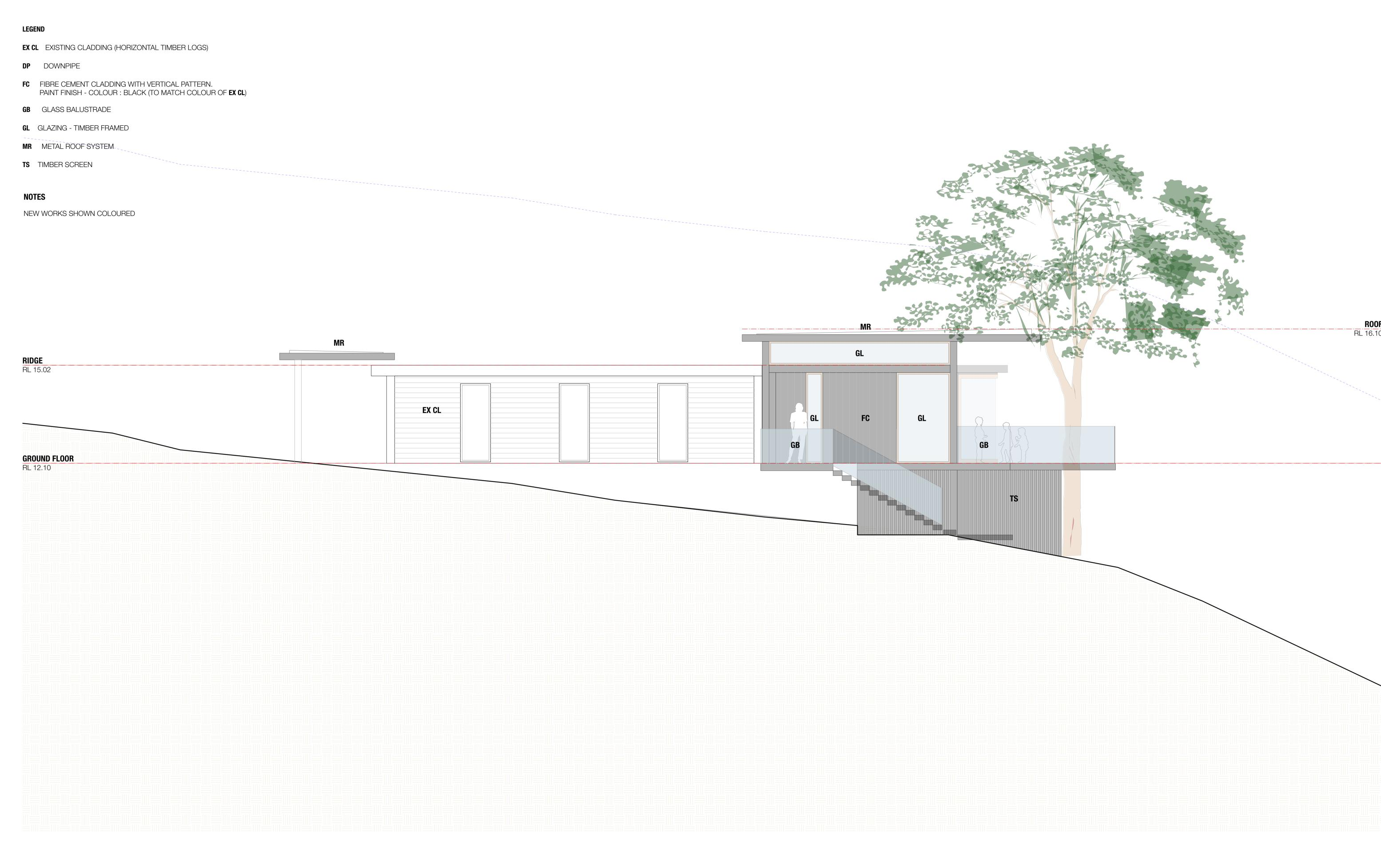
DRAWING TITLE

EXISTING EAST

2401 - DA 300 A

ELEVATION

M 0410 491 416
ABN 75155117516
NOM ARCH CHRIS HAUGHTON NSW 6727



REVISION DATE OF ISSUE STATUS AMENDMENTS

A OCT 24

PROJECT 11 FLORENCE TCE | SCOTLAND ISLAND | SCALE | STAGE DA 1:100 |
CLIENT JAMES WISH | DESIGNED BY SHED | DRAWN BY SHED | CHECKED BY CH

EAST ELEVATION

DRAWING NO.

2401 - DA 301 A



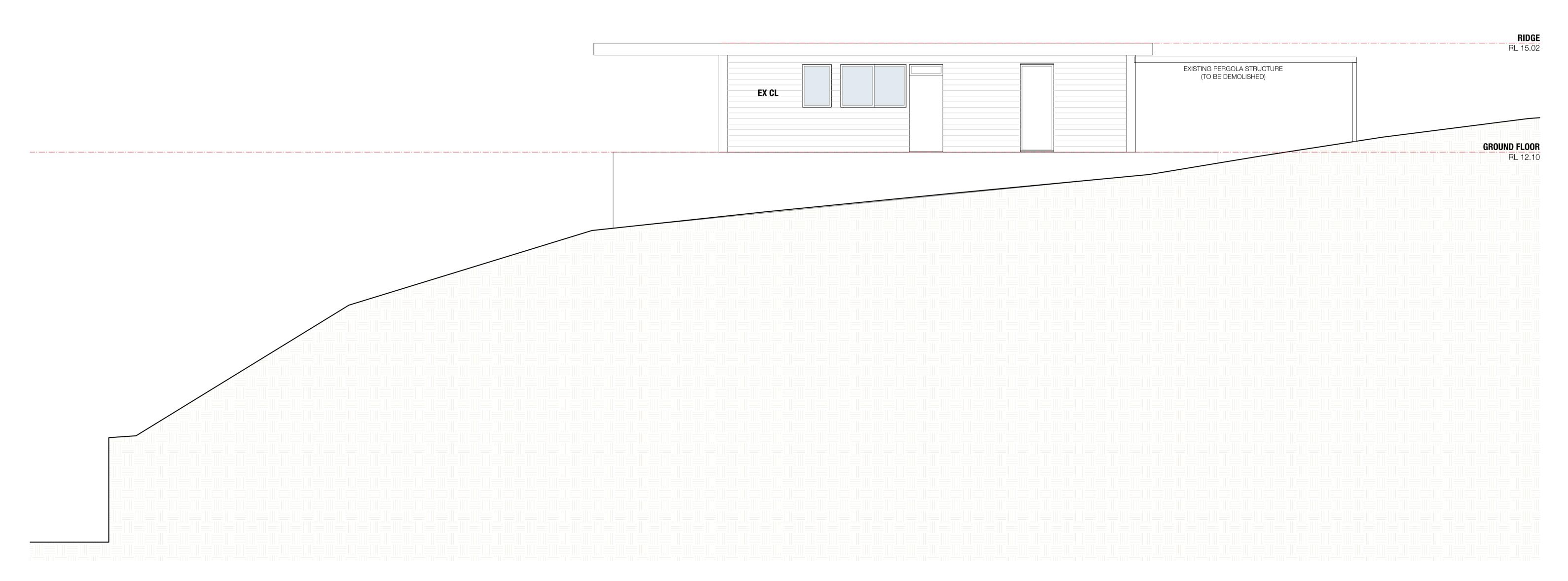
LEGEND

EX CL EXISTING CLADDING (HORIZONTAL TIMBER LOGS)

- **DP** DOWNPIPE
- FC FIBRE CEMENT CLADDING WITH VERTICAL PATTERN.
 PAINT FINISH COLOUR : BLACK (TO MATCH COLOUR OF **EX CL**)
- **GB** GLASS BALUSTRADE
- **GL** GLAZING TIMBER FRAMED
- MR METAL ROOF SYSTEM
- TS TIMBER SCREEN

NOTES

NEW WORKS SHOWN COLOURED



REVISION DATE OF ISSUE STATUS AMENDMENTS

A OCT 24

PROJECT 11 FLORENCE TCE | SCOTLAND ISLAND | SCALE | STAGE | DA | 1:100 |
CLIENT | JAMES WISH | DESIGNED BY | SHED | DRAWN BY | SHED | CHECKED BY | CH

EXISTING WEST ELEVATION

DRAWING NO.

2401 - DA 310 A



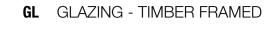
LEGEND

EX CL EXISTING CLADDING (HORIZONTAL TIMBER LOGS)

DP DOWNPIPE

FC FIBRE CEMENT CLADDING WITH VERTICAL PATTERN.
PAINT FINISH - COLOUR : BLACK (TO MATCH COLOUR OF **EX CL**)

GB GLASS BALUSTRADE



MR METAL ROOF SYSTEM

TS TIMBER SCREEN

NOTES

NEW WORKS SHOWN COLOURED

ROOF RL 15.10

REVISION DATE OF ISSUE STATUS OCT 24

1. BUILDING ENVELOPE AMENDED TO REDUCE OVER-SHADING IMPACTS

MR

GL

TS

GB

11 FLORENCE TCE | SCOTLAND ISLAND | SCALE 1:100 STAGE JAMES WISH DESIGNED BY SHED DRAWN BY SHED

CHECKED BY CH

DRAWING TITLE WEST ELEVATION

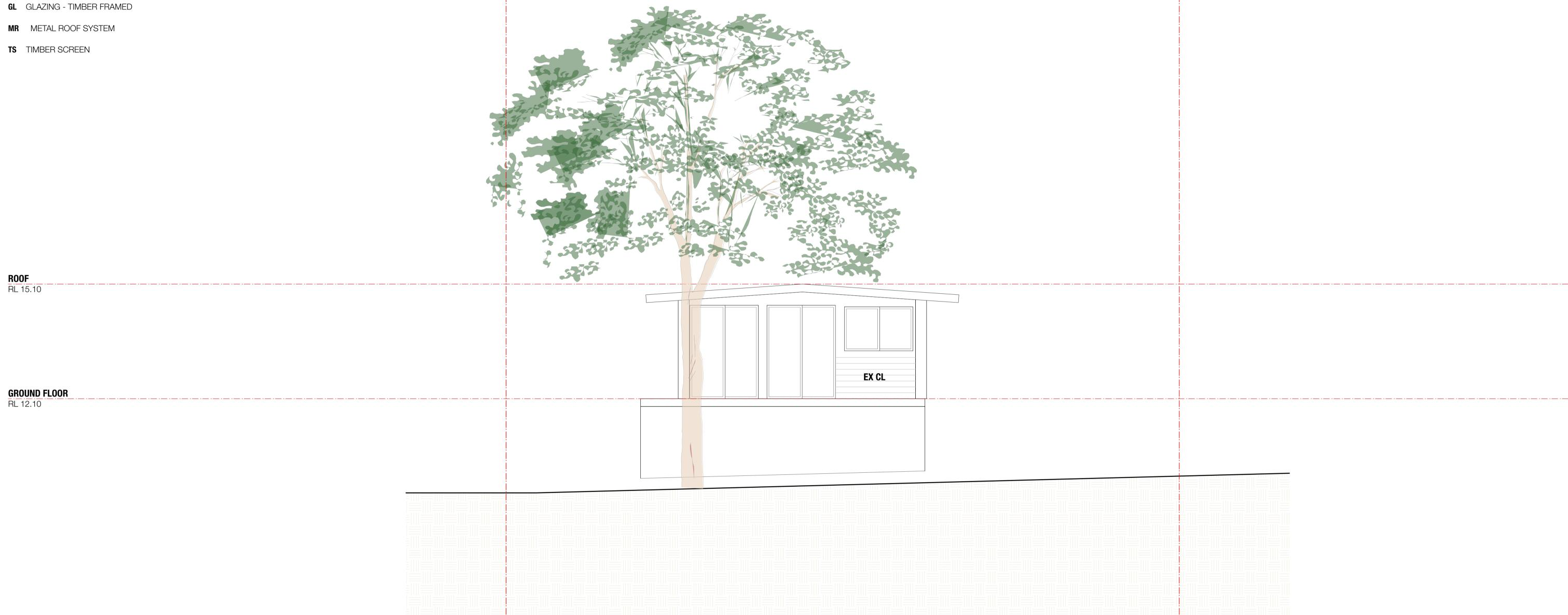
2401 - DA 311 A



EX CL EXISTING CLADDING (HORIZONTAL TIMBER LOGS)

FC FIBRE CEMENT CLADDING WITH VERTICAL PATTERN.
PAINT FINISH - COLOUR : BLACK (TO MATCH COLOUR OF EX CL)

GB GLASS BALUSTRADE



REVISION	DAILOFIS
Α	OCT 24

AMENDMENTS

1. BUILDING ENVELOPE AMENDED TO REDUCE OVER-SHADING IMPACTS

PROJECT	11 FLORENCE TCE SCOTLAND ISLAND	SCALE
STAGE	DA	1:100
CLIENT	JAMES WISH	
DESIGNED BY	SHED	
DRAWN BY	SHED	
CHECKED BY	CH	

DRAWING TITLE EXISTING NORTH ELEVATION

DRAWING NO.

2401 - DA 320 A



LEGENL

EX CL EXISTING CLADDING (HORIZONTAL TIMBER LOGS)

DP DOWNPIPE

FC FIBRE CEMENT CLADDING WITH VERTICAL PATTERN.
PAINT FINISH - COLOUR : BLACK (TO MATCH COLOUR OF EX CL)

GB GLASS BALUSTRADE

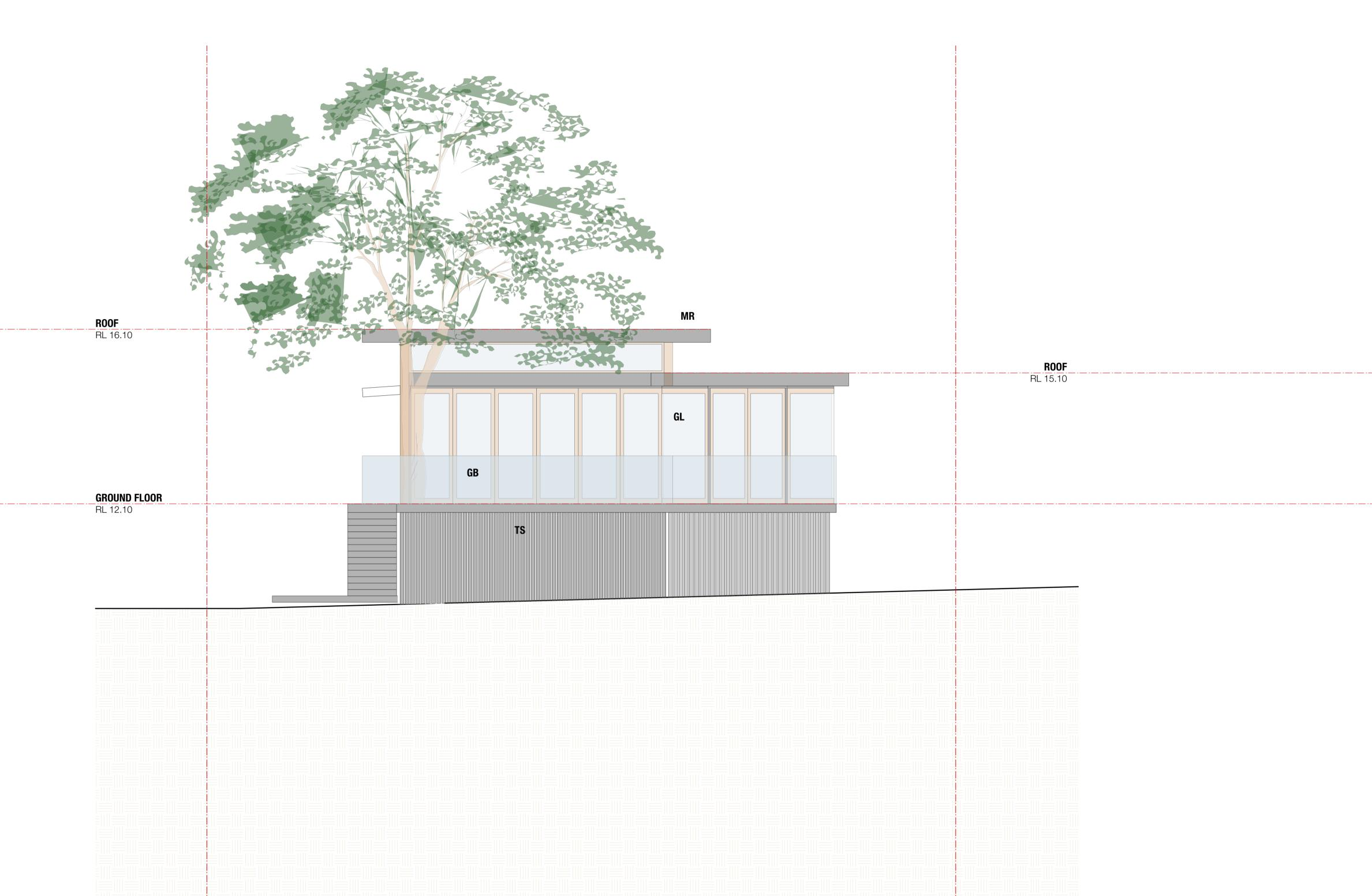
GL GLAZING - TIMBER FRAMED

MR METAL ROOF SYSTEM

TS TIMBER SCREEN

NOTES

NEW WORKS SHOWN COLOURED



REVISION DATE OF ISSUE STATUS AMENDMENTS

A OCT 24

PROJECT 11 FLORENCE TCE | SCOTLAND ISLAND | SCALE |
STAGE DA 1:100

CLIENT JAMES WISH

DESIGNED BY SHED

DRAWN BY SHED

CHECKED BY CH

NORTH ELEVATION

DRAWING NO.

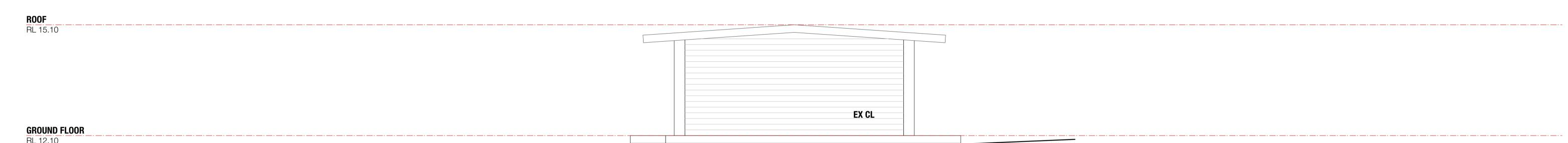
2401 - DA 321 A



LEGEND

EX CL EXISTING CLADDING (HORIZONTAL TIMBER LOGS)

- **DP** DOWNPIPE
- FC FIBRE CEMENT CLADDING WITH VERTICAL PATTERN.
 PAINT FINISH COLOUR : BLACK (TO MATCH COLOUR OF **EX CL**)
- **GB** GLASS BALUSTRADE
- **GL** GLAZING TIMBER FRAMED
- MR METAL ROOF SYSTEM
- TS TIMBER SCREEN



REVISIONDATE OF ISSUESTATUSAMENDMENTSAOCT 24

PROJECT 11 FLORENCE TCE | SCOTLAND ISLAND | SCALE | STAGE DA 1:100 |
CLIENT JAMES WISH | DESIGNED BY SHED | SHED | CHECKED BY CH

EXISTING SOUTH
ELEVATION

DRAWING NO.

2401 - DA 330 A



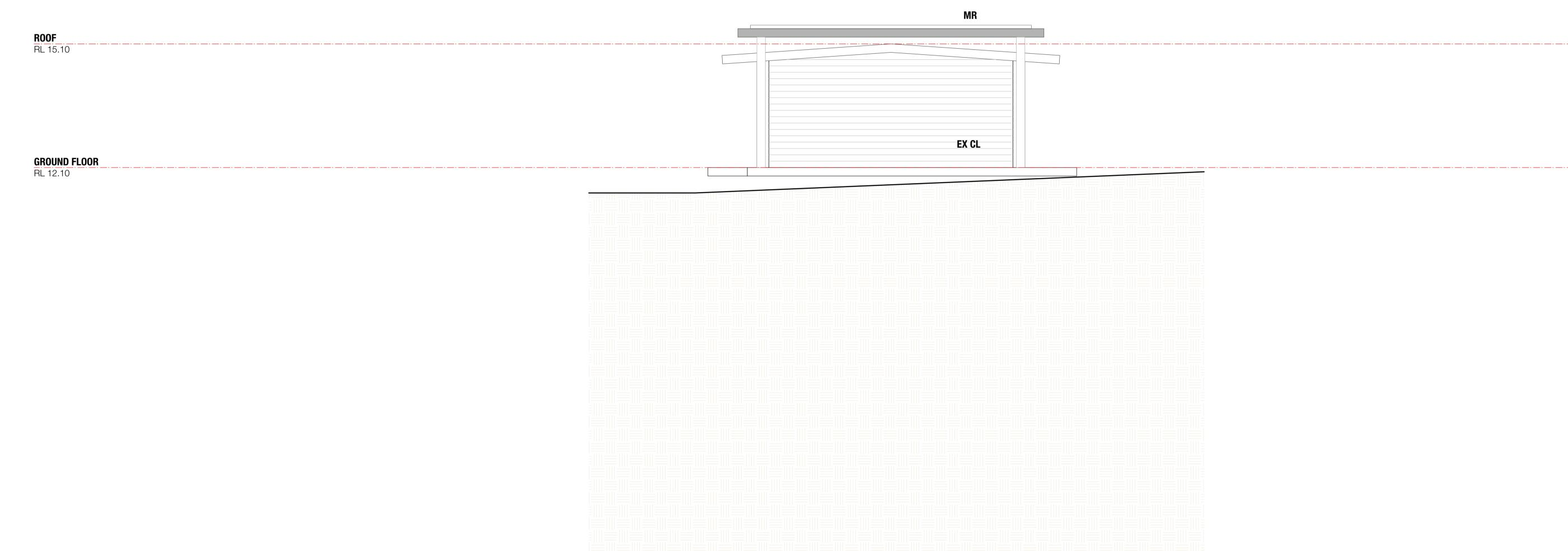
LEGEND

EX CL EXISTING CLADDING (HORIZONTAL TIMBER LOGS)

- **DP** DOWNPIPE
- FC FIBRE CEMENT CLADDING WITH VERTICAL PATTERN.
 PAINT FINISH COLOUR : BLACK (TO MATCH COLOUR OF **EX CL**)
- **GB** GLASS BALUSTRADE
- **GL** GLAZING TIMBER FRAMED
- MR METAL ROOF SYSTEM
- TS TIMBER SCREEN

NOTE

NEW WORKS SHOWN COLOURED



REVISION DATE OF ISSUE STATUS AMENDMENTS

A OCT 24

PROJECT 11 FLORENCE TCE | SCOTLAND ISLAND | SCALE | STAGE DA 1:100 |
CLIENT JAMES WISH | FLORENCE TCE | SCOTLAND ISLAND | STAGE | STAG

SOUTH ELEVATION

DRAWING NO.

2401 - DA 331 A





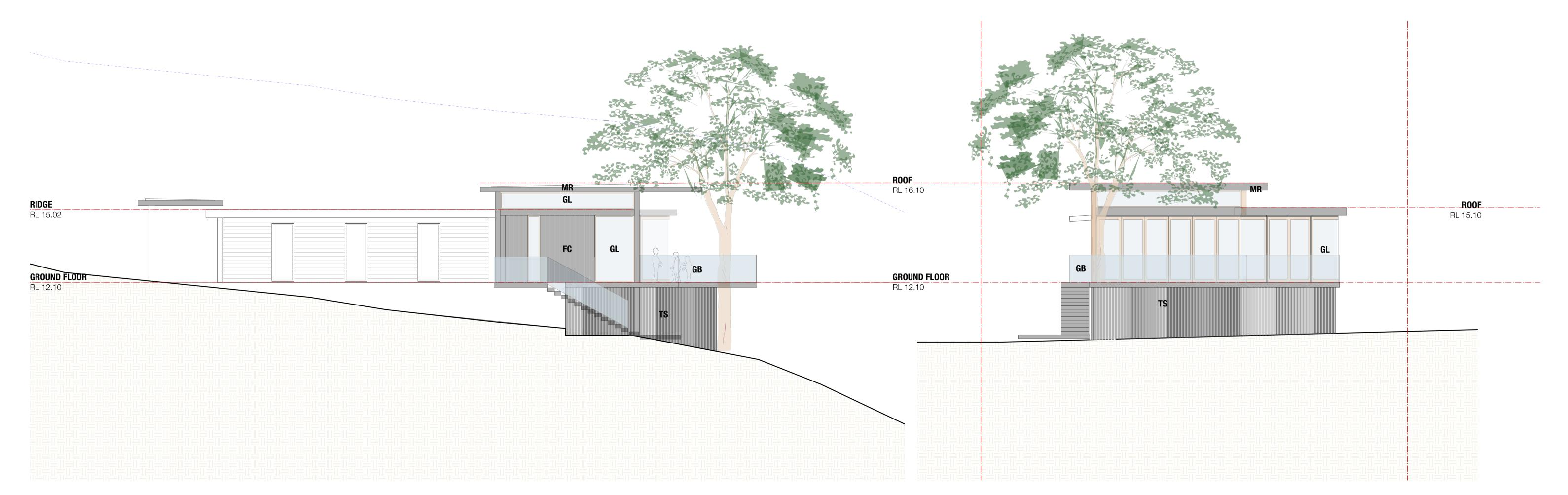
FC FIBRE CEMENT CLADDING WITH VERTICAL PATTERN AND PAINT FINISH - BLACK TO MATCH EXISTING BUILDING

GB FRAMELESS GLASS BALUSTRADE

MR METAL ROOF SYSTEM

GL GLAZING - TIMBER FRAMED

TS TIMBER SCREEN VERTICAL BATTENS



REVISION DATE OF ISSUE STATUS AMENDMENTS

A OCT 24

PROJECT 11 FLORENCE TCE | SCOTLAND ISLAND | SCALE | STAGE | DA | 1:100 |
CLIENT | JAMES WISH | | DESIGNED BY | SHED | | CHECKED BY | CH

EXTERNAL MATERIALS
AND FINISHES

2401 - DA 400 A





A OCT 24

ADDITIONAL SHADOWS CAST BY THE PROPOSAL

PROJECT 11 FLORENCE TCE | SCOTLAND ISLAND | SCALE | STAGE | DA | 1:100 |

CLIENT | JAMES WISH | DESIGNED BY | SHED | DRAWN BY | SHED |

CHECKED BY CH

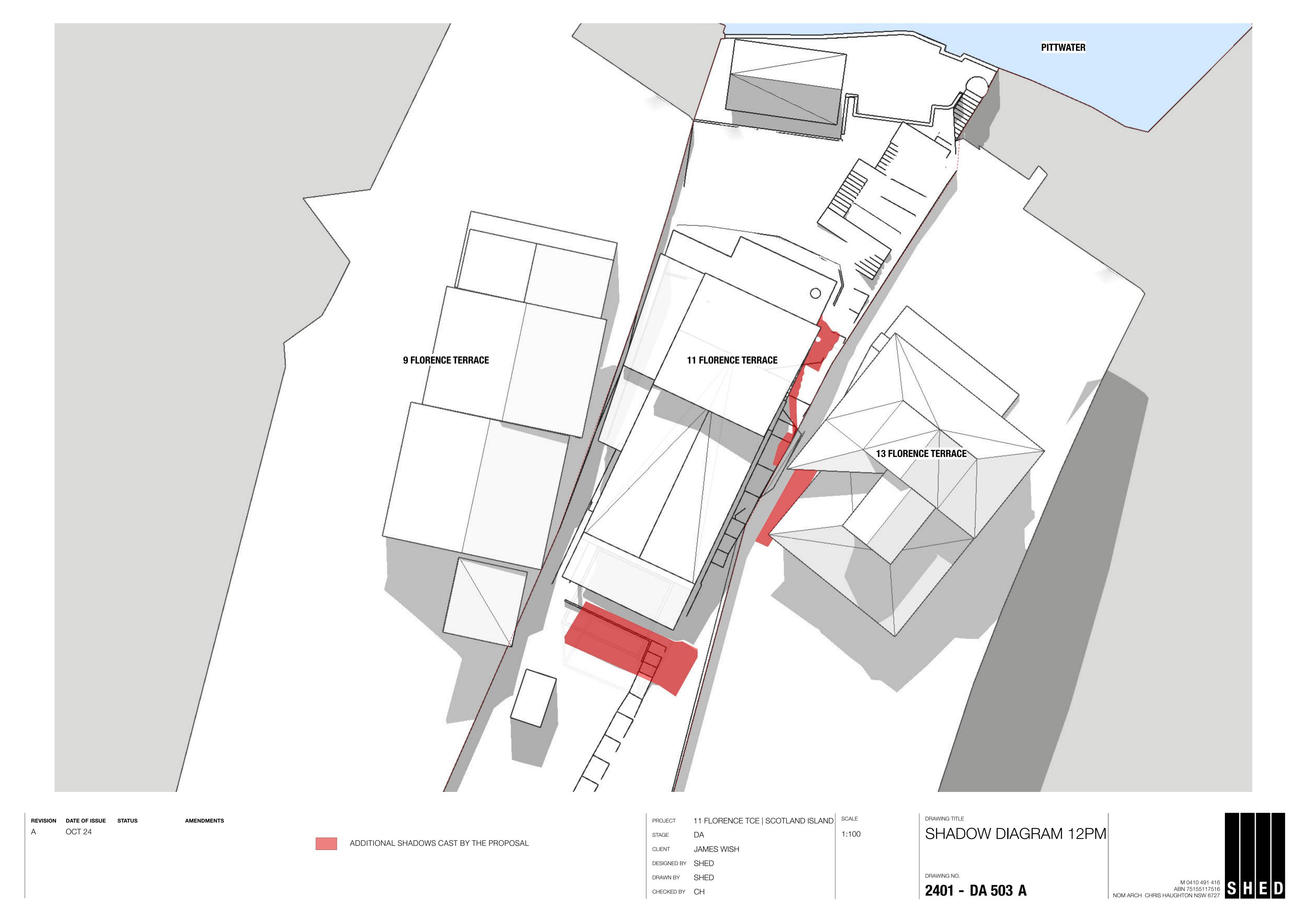
SHADOW DIAGRAM 9AM

DRAWING NO. **2401 - DA 500 A**













ADDITIONAL SHADOWS CAST BY THE PROPOSAL

ADDITIONAL SHADOWS CAST BY THE PROPOSAL SHADOWS CAST BY THE PROPOSAL SHADOWS CAST BY THE PROPOSAL SHADOWS CAST BY THE P



ADDITIONAL SHADOWS CAST BY THE PROPOSAL

JAMES WISH DESIGNED BY SHED DRAWN BY SHED CHECKED BY CH

SHADOW DIAGRAM 3PM

2401 - DA 506 A





REVISION DATE OF ISSUE STATUS OCT 24

AMENDMENTS

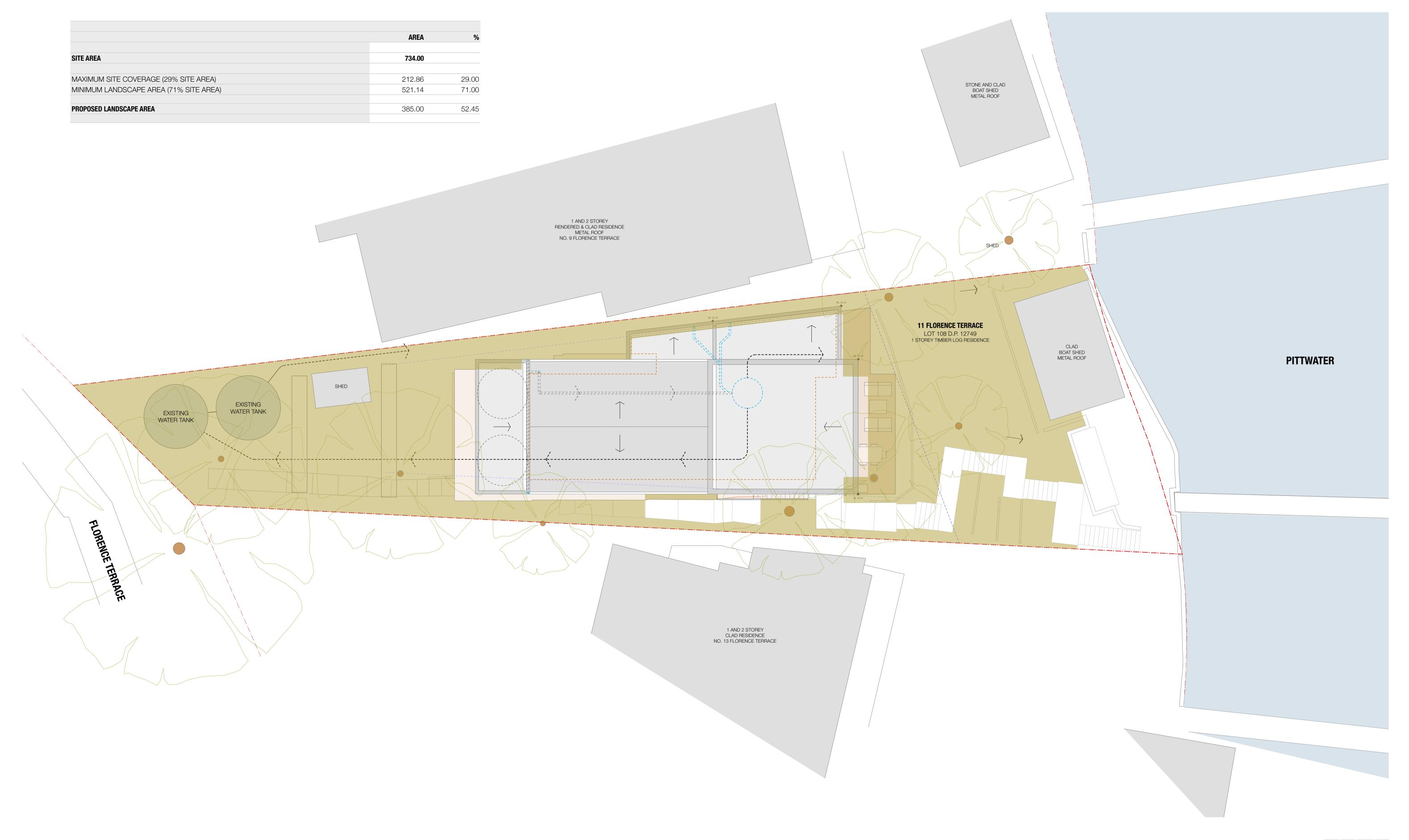
STAGE JAMES WISH CLIENT DESIGNED BY SHED DRAWN BY SHED

CHECKED BY CH

11 FLORENCE TCE | SCOTLAND ISLAND | SCALE 1:200 LANDSCAPED AREA | **EXISTING**

2401 - DA 600 A





A OCT 24

AMENDMENTS

STAGE DA

CLIENT JAMES WISH

DESIGNED BY SHED

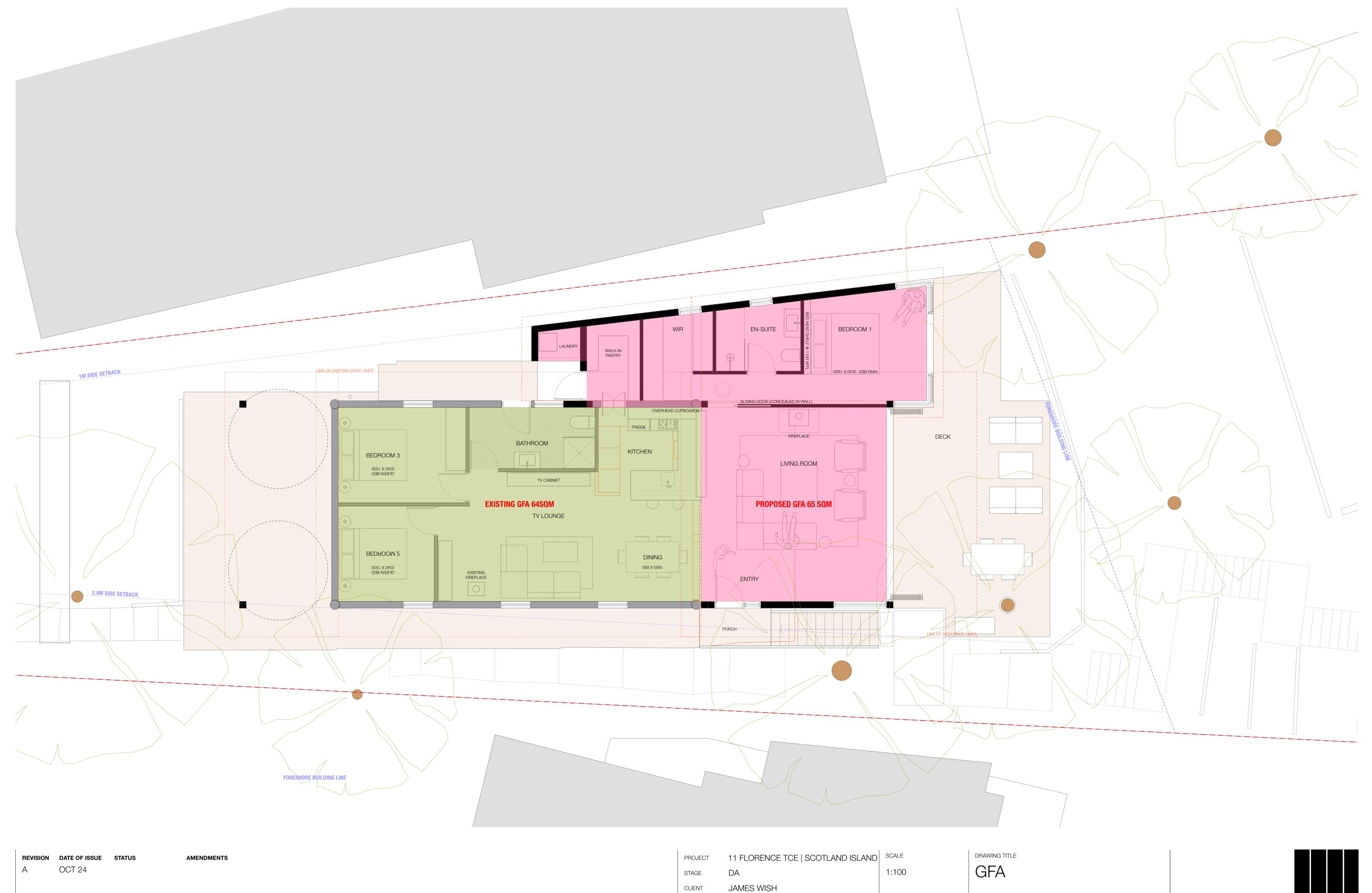
DRAWN BY SHED

CHECKED BY CH

LANDSCAPED AREA

DRAWING NO. **2401 - DA 601 A**

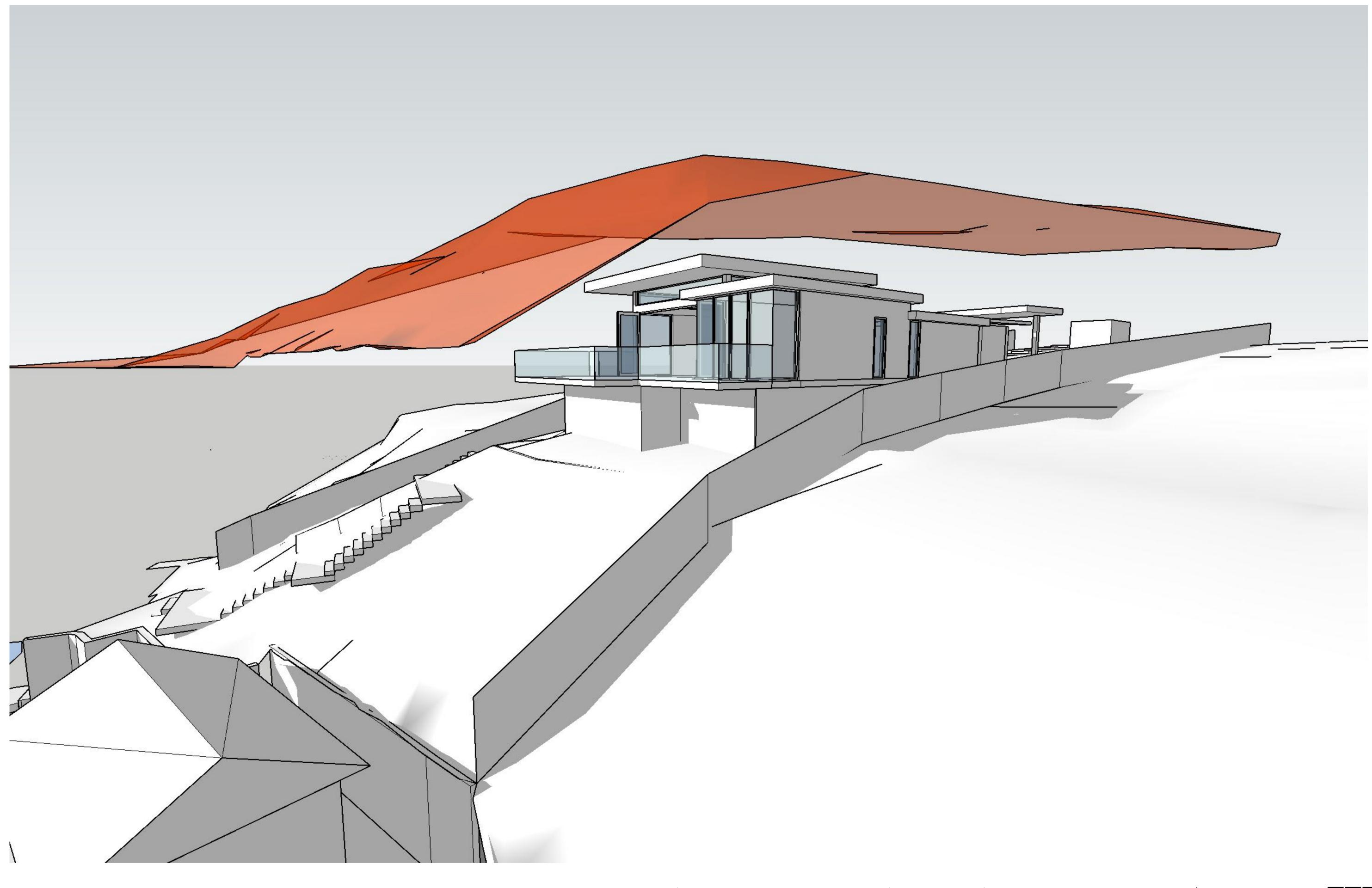




JAMES WISH DESIGNED BY SHED DRAWN BY SHED CHECKED BY CH

DRAWING NO. 2401 - DA 605 A





REVISIONDATE OF ISSUESTATUSAOCT 24

AMENDMENTS

PROJECT 11 FLORENCE TCE | SCOTLAND ISLAND | SCALE

STAGE DA

CLIENT JAMES WISH

DESIGNED BY SHED

DRAWN BY SHED

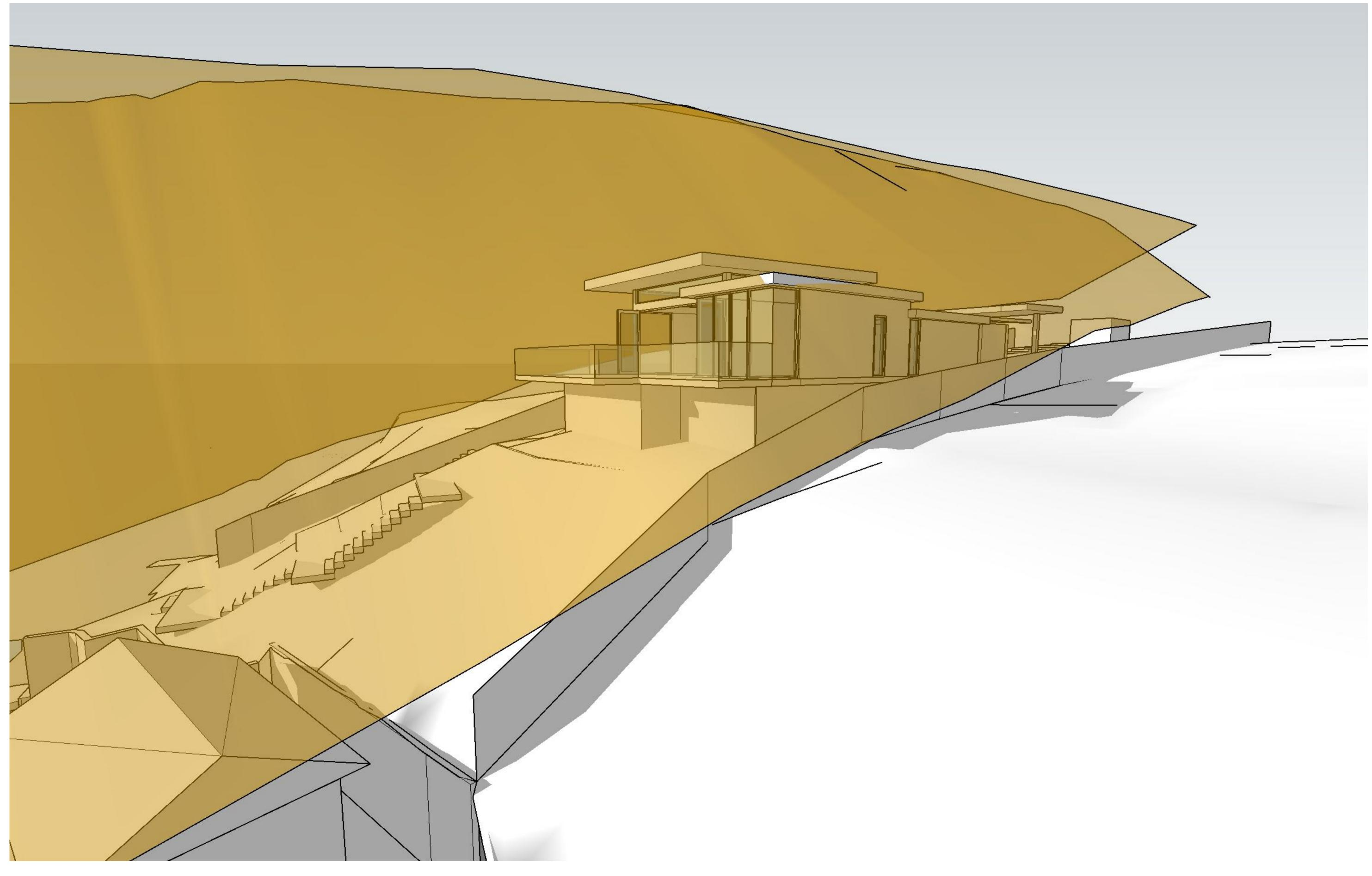
CHECKED BY CH



MAX HEIGHT PLANE
CONTROL

2401 - DA 610 A





REVISION DATE OF ISSUE STATUS

OCT 24

AMENDMENTS


PROJECT 11 FLORENCE TCE | SCOTLAND ISLAND | SCALE

STAGE

CLIENT JAMES WISH
DESIGNED BY SHED
DRAWN BY SHED

CHECKED BY CH

1:200



BUILDING ENVELOPE
CONTROL

2401 - DA 620 A

