Nationwide House Energy Rating Scheme* — Class 2 summary

Certificate Number: F96M7Q1S8Q

Date of Certificate: 3 Oct 2018

★ Average star rating: 5.9

Average rating

NATIONWIDE

ENERGY RATING SCHEME

The rating listed above is the average of

all units in this building.

For more information on your dwelling's rating see:

www.nathers.gov.au



Assessor details

Accreditation number:	VIC/BDAV/14/1658
Name:	Duncan Hope
Organisation:	Senica Consultancy Group
Email:	duncan@senica.com.au
Phone:	61280067784
Declaration of interest:	Employed by organisation constructing the building
Software:	FirstRate5 v5.2.9
AAO:	BDAV

Dwelling details

Address: Suburb: State: Postcode: 21 Whistler Street MANLY NSW 2095

Summary of all dwellings

Certification details

		Annual the	rmal performance load	ds (MJ/m2)	
Certificate number	Unit number	Heating load	Cooling load	Total load	Star rating
00VB9O20A4	101	39.5	20	59.5	5.4
4YNZJ6IZR4	102	18.5	21.7	40.2	6.9
DVV3MJSYN4	201	23.4	18.8	42.2	6.7
Q64JOXDGAT	202	44	21.7	65.7	5
BW2VH8T1CL	301	24.3	17.9	42.2	6.7
4CEEIT3O2L	302	45	20.7	65.7	5
KEOCEM3VXC	401	39.5	15.2	54.7	5.7
9CYD5R29VN	402	33.7	15	48.7	6.2
		Thi	s building achieves an a	average star rating c	of: 5.9

Certificate Number: 00VB9O20A4

Date of Certificate: 3 Oct 2018

★ Star rating: 5.4



Assessor details

Accreditation	
number:	VIC/BDAV/14/1658
Name:	Duncan Hope
Organisation:	Senica Consultancy Group
Email:	duncan@senica.com.au
Phone:	61280067784
Declaration	Employed by organisation constructing
of interest:	the building
Software:	FirstRate5: 5.2.9 (3.13)
AAO:	BDAV

Overview

Dwelling details

Address: Suburb:	101, 21 Whistl MANLY	er Street	
State:	NSW	Postcode:	2095
Type:	New Home	NCC Class:	Class 2
Lot/DP		NatHERS	
number:	-	climate zone:	56
Exposure:	suburban		

NATI ENERGY RATING SCHEME Predicted annual energy load for heating and cooling based on standard occupancy assumptions **59.5** MJ/m² For more information on your dwelling's rating see: www.nathers.gov.au

Key construction and insulation materials

(see following pages for details)

Net floor area (m²)

Conditioned:

Garage:

TOTAL:

Unconditioned:

Plan documents

Plan ref/date:

Prepared by:

Construction:	Wall: As indicated
	Roof: As indicated
	Floor: As indicated
Insulation:	Wall: As indicated
	Roof: As indicated
	Floor: As indicated
Glazing:	As indicated
	As indicated

71.6

76.6

5

 (MJ/m^2)

Heating:

Cooling:

TOTAL:

Wolski Coppin Architecture

Project No. 21806

Ceiling penetrations (see following pages for

details)

Sealed:	0
Unsealed:	0
TOTAL:**	0

**NOTE: This total is the maximum number of ceiling penetrations allowed to a ceiling (under a roof) for this certificate. If this number is exceded in construction then this certificate IS NOT VALID and a new certificate is required. Loss of ceiling insulation for the penetrations listed has been taken into account with the rating.

Principal downlight type:

Compact fluorescent

Annual thermal Window selection performance loads default windows only Note on allowable window values: Only a

39.5

59.5

20

5% tolerance to the nominated SHGC window values shown on page 2 can be used with this rating.

Note: Only a +/-5% SHGC tolerance is allowed with this rating.

NB: This tolerance ONLY applies to SHGC, the U-value can always be lower but not higher than the values stated on page 2.

If any of the windows selected are outside the 5% tolerance then this certificate is no longer valid and the

dwelling will need to be rerated to confirm compliance.

Scan to access this certificate online and confirm this is valid.



https://www.fr5.com.au/QRCodeLand ing?PublicId=00VB9O20A4

Certificate Number: 00VB9O20A4

Date of Certificate: 3 Oct 2018

★ Star rating: 5.4



Building Features

Windows type and performance value				
Window ID	Window type	U-value	SHGC	
TND-017-01 A	Trend Al Sliding Door SG 4Clr	6.18	0.73	
TND-021-01 A	Trend Al Hinged Door SG 4Clr T	6.03	0.61	
TND-004-06 A	Trend Quantum Sliding Window SG 5EA	4.71	0.55	
TND-001-02 A	Trend Al Sliding Window SG 4Clr	6.41	0.72	

Windows schedule

Window ID	Window no.	Height (mm)	Width (mm)	Orientation	Zone name	Outdoor shade
TND-017-01 A	Opening 11	2100	2900	ESE	Bedroom 1	No
TND-021-01 A	Opening 6	2040	900	WNW	Bedroom 2	No
TND-004-06 A	Opening 5	1200	350	SSW	Bath	No
TND-017-01 A	21.18	2100	1800	SSW	Kitchen/Living	No
TND-001-02 A	21.32	2100	3200	ESE	Kitchen/Living	No
TND-001-02 A	Opening 12	1500	1200	ESE	Ensuite	No

Roof windows ar	nd skylight type and performance value	
ID	Window type	U-value SHGC
Roof window and	I skylight schedule	
ID	Roof window/ skylight no. Area (m ²) Orientation Zone name	Outdoor Indoor shade/ shade diffuser

Insulation	Wall wrap
Polystyrene expanded (k = 0.039) (R0.3)	No
Glass fibre batt: R2.0 (R2.0)	No
	Polystyrene expanded (k = 0.039) (R0.3)

External wall schedule

Wall type	Area (m ²)	Orientation	Zone name	Fixed shade	Eaves
1 : AFS - AFS 225 with 10mm EPS	10.9	SSW	Bedroom 1	No	No
2 : FC Sheet - 90mm FC Sheet with R2.0	8.2	ESE	Bedroom 1	Yes	Yes
1 : AFS - AFS 225 with 10mm EPS	8.2	WNW	Bedroom 2	Yes	No
1 : AFS - AFS 225 with 10mm EPS	9.8	SSW	Bedroom 2	No	No
1 : AFS - AFS 225 with 10mm EPS	5.2	WNW	Bath	No	No

Certificate Number: 00VB9O20A4

Date of Certificate: 3 Oct 2018

★ Star rating: 5.4



Building Features

1 : AFS - AFS 225 with 10mm EPS	2.2	SSW	Bath	Yes	No
1 : AFS - AFS 225 with 10mm EPS	8.1	WNW	Entry	No	No
1 : AFS - AFS 225 with 10mm EPS	4.1	NNE	Entry	No	No
1 : AFS - AFS 225 with 10mm EPS	0.9	WNW	Kitchen/Living	No	No
2 : FC Sheet - 90mm FC Sheet with R2.0	5.7	SSW	Kitchen/Living	Yes	Yes
1 : AFS - AFS 225 with 10mm EPS	0.5	ESE	Kitchen/Living	No	No
1 : AFS - AFS 225 with 10mm EPS	0.8	SSW	Kitchen/Living	No	No
2 : FC Sheet - 90mm FC Sheet with R2.0	9.2	ESE	Kitchen/Living	No	No
1 : AFS - AFS 225 with 10mm EPS	1.2	NNE	Kitchen/Living	No	No
1 : AFS - AFS 225 with 10mm EPS	1	ESE	Kitchen/Living	Yes	No
1 : AFS - AFS 225 with 10mm EPS	24	NNE	Kitchen/Living	No	No
2 : FC Sheet - 90mm FC Sheet with R2.0	3.5	ESE	Ensuite	Yes	Yes

Internal wall type

Туре	Area (m ²)	Insulation
1 : FR5 - Internal Plasterboard Stud Wall	66.3	

Floors					
Location	Construction	Area (m ²)	Sub floor ventilation	Added insulation	Covering
Bedroom 1	SuspSlab : 175mm: 175mm concrete slab	16.5	Enclosed	0.0	Carpet
Bedroom 2	SuspSlab : 175mm: 175mm concrete slab	10.4	Enclosed	0.0	Carpet
Bath	SuspSlab : 175mm: 175mm concrete slab	5	Enclosed	0.0	Tiles
Entry	SuspSlab : 175mm: 175mm concrete slab	5.3	Enclosed	0.0	Tiles
Kitchen/Living	SuspSlab : 175mm: 175mm concrete slab	36.1	Enclosed	0.0	Tiles
Ensuite	SuspSlab : 175mm: 175mm concrete slab	3.4	Enclosed	0.0	Tiles

Ceiling type		
Location	Material	Added insulation Roof space above
Ceiling penetra	tions	

Certificate Number: 00VB9O20A4

Date of Certificate: 3 Oct 2018

★ Star rating: **5.4**



Building Features

Location Number Type		Width (mm)	Length (mm) S	eal/ unsealed
Ceiling fans				
Location Number Diamet	er (mm)			
Roof type				
Material			Added insulation	n Roof colour
Slab:Slab - Suspended Slab : 175mm: 175mm Suspended Slab 0.0 medium				

Certificate Number: 00VB9O20A4

Date of Certificate: 3 Oct 2018

★ Star rating: 5.4



Additional information

Explanatory notes

About this report

Residential energy ratings address the quality of the building fabric i.e. walls, windows, floors and roof/ceilings. Ratings do not cover the energy or water efficiency of appliances including heating and cooling, hot water, dishwashers, ovens, fridges, TVs etc. or solar panel or water tank requirements. The efficiency or specification of these items is generally covered by other regulations, standards or guidelines.

General Information

A NatHERS House Energy Rating is a comprehensive, dynamic computer modelling evaluation of the floorplans, elevations and specifications to predict an energy load of a home. Not all of us use our homes in the same way, so ratings are generated using standard assumptions. This means homes can be compared across the country.

The actual energy consumption of your home may vary significantly from the predicted energy load figures in this report depending on issues such as the size of your household and your personal preferences, e.g. in terms of heating or cooling.

While the figures are an indicative guide to energy use, they can be used as a reliable guide for comparative purposes between different house designs and for demonstrating that the design meets the required regulatory compliance.

Homes that are energy efficient use less energy, are warmer in winter, cooler in summer and cost less to run. The higher the star rating the more energy efficient.

This NatHERS House Energy Rating report was carefully prepared by your assessor on the basis of comprehensive modelling using standard procedures to rate your home using an underlying engine developed by the Australian Commonwealth Scientific and Industrial Research Organisation (CSIRO).

All information relating to energy loads presented in this report is based on a range of standard assumptions in order to allow for comparisons with reports prepared for other homes and to demonstrate minimum regulatory compliance. The standard assumptions include figures for occupancy, indoor air temperature and are based on a unique climate file for your region.

Accredited Assessors

To ensure you get a high-quality, professional NatHERS House Energy Rating report, you should always use an accredited assessor, accredited assessors are members of a professional body called an Assessor Accrediting Organisation (AAO).

AAOs have specific quality assurance processes in place and continuing professional development requirements to maintain a high and consistent standard of assessments across the country. Non-accredited assessors do not have this level of quality assurance or any on-going training requirements.

If you have any questions or concerns about this report, please direct them to your assessor in the first instance.

If your assessor is unable to address your questions or concerns, please contact their AAO listed under 'assessor details'. You can also find a range of information about accredited assessors on the AAO websites.

Disclaimer

The energy values quoted are for comparison purposes only; they are not a prediction of actual energy use. This rating only applies to the floor plan, construction details, orientation and climate as submitted and included in the attached drawing set that bears a stamp with the same number as this certificate. Changes to any of these details could affect the rating.

Contact

For more information on the Nationwide House Energy Rating Scheme (NatHERS), visit www.nathers.gov.au For more information on energy efficient design and insulation visit www.yourhome.gov.au

Certificate Number: 4CEEIT3O2L

Date of Certificate: 3 Oct 2018

★ Star rating: 5



Assessor details

Accreditation	
number:	VIC/BDAV/14/1658
Name:	Duncan Hope
Organisation:	Senica Consultancy Group
Email:	duncan@senica.com.au
Phone:	61280067784
Declaration	Employed by organisation constructing
of interest:	the building
Software:	FirstRate5: 5.2.9 (3.13)
AAO:	BDAV

Overview

Dwelling details

Address: Suburb:	302, 21 Whistl MANLY	er Street	
State:	NSW	Postcode:	2095
Type:	New Home	NCC Class:	Class 2
Lot/DP		NatHERS	
number:	-	climate zone:	56
Exposure:	suburban		

<image><section-header><section-header><section-header><text><text><text>

Key construction	and insulation mater	'ials

(see following pages for details)

Net floor area (m²)

Conditioned:

Garage:

TOTAL:

Unconditioned:

Plan documents

Plan ref/date:

Prepared by:

Construction:	Wall: As indicated
	Roof: As indicated
	Floor: As indicated
Insulation:	Wall: As indicated
	Roof: As indicated
	Floor: As indicated
Glazing:	As indicated
	As indicated

72.2

75.5

3.3

Ceiling penetrations

(see following pages for details)

Sealed:	0
Unsealed:	0
TOTAL:**	0

**NOTE: This total is the maximum number of ceiling penetrations allowed to a ceiling (under a roof) for this certificate. If this number is exceded in construction then this certificate IS NOT VALID and a new certificate is required. Loss of ceiling insulation for the penetrations listed has been taken into account with the rating.

Principal downlight type:

Compact fluorescent

Window selection default windows only

Note on allowable window values: Only a 5% tolerance to the nominated SHGC window values shown on page 2 can be used with this rating.

Note: Only a +/-5% SHGC tolerance is allowed with this rating.

NB: This tolerance ONLY applies to SHGC, the U-value can always be lower but not higher than the values stated on

page 2. If any of the windows selected are outside the 5% tolerance then this certificate is no longer valid and the

dwelling will need to be rerated to confirm compliance.

Scan to access this certificate online and confirm this is valid.



https://www.fr5.com.au/QRCodeLand ing?PublicId=4CEEIT3O2L

Annual thermal

 (MJ/m^2)

Heating:

Cooling:

TOTAL:

Wolski Coppin Architecture

Project No. 21806

performance loads

45

20.7

65.7

Certificate Number: 4CEEIT3O2L

Date of Certificate: 3 Oct 2018

★ Star rating: 5



Building Features

Windows type and performance value				
Window ID	Window type	U-value S	SHGC	
TND-017-01 A	TND-017-01 A Trend Al Sliding Door SG 4Clr			
TND-021-01 A	Trend Al Hinged Door SG 4Clr T	6.03).61	
TND-001-02 A	Trend Al Sliding Window SG 4Clr	6.41).72	

Windows schedule

Window ID	Window no.	Height (mm)	Width (mm)	Orientation	Zone name	Outdoor shade
TND-017-01 A	Opening 11	2100	2900	ESE	Bedroom 1	No
TND-021-01 A	Opening 6	2040	900	WNW	Bedroom 2	No
TND-001-02 A	Opening 15	2100	300	WNW	Bath	No
TND-017-01 A	21.18	2100	1800	SSW	Kitchen/Living	No
TND-001-02 A	21.32	2100	3200	ESE	Kitchen/Living	No
TND-001-02 A	Opening 12	1500	1200	ESE	Ensuite	No

Roof windows and skylight type and performance value						
ID	Window type	U-value	SHGC			
Roof window and	skylight schedule					
ID			Indoor shade/ diffuser			

External wall type

Туре	Insulation	Wall wrap
1 : AFS - AFS 225 with 10mm EPS	Polystyrene expanded (k = 0.039) (R0.3)	No
2 : FC Sheet - 90mm FC Sheet with R2.0	Glass fibre batt: R2.0 (R2.0)	No

External wall schedule

Wall type	Area (m ²)	Orientation	Zone name	Fixed shade	Eaves
1 : AFS - AFS 225 with 10mm EPS	10.6	SSW	Bedroom 1	No	No
2 : FC Sheet - 90mm FC Sheet with R2.0	8.1	ESE	Bedroom 1	Yes	Yes
1 : AFS - AFS 225 with 10mm EPS	3.9	WNW	Bedroom 2	Yes	Yes
1 : AFS - AFS 225 with 10mm EPS	1.6	NNE	Bedroom 2	Yes	Yes
1 : AFS - AFS 225 with 10mm EPS	4.3	WNW	Bedroom 2	Yes	No
1 : AFS - AFS 225 with 10mm EPS	10.1	SSW	Bedroom 2	No	No

Certificate Number: 4CEEIT3O2L

Date of Certificate: 3 Oct 2018

★ Star rating: 5



Building Features

1 : AFS - AFS 225 with 10mm EPS	2.7	WNW	Bath	No	No
1 : AFS - AFS 225 with 10mm EPS	3.8	SSW	Bath	Yes	Yes
1 : AFS - AFS 225 with 10mm EPS	10.6	WNW	Entry	No	No
1 : AFS - AFS 225 with 10mm EPS	4	NNE	Entry	No	No
1 : AFS - AFS 225 with 10mm EPS	0.9	WNW	Kitchen/Living	No	No
2 : FC Sheet - 90mm FC Sheet with R2.0	5.7	SSW	Kitchen/Living	Yes	Yes
1 : AFS - AFS 225 with 10mm EPS	0.5	ESE	Kitchen/Living	No	No
1 : AFS - AFS 225 with 10mm EPS	0.8	SSW	Kitchen/Living	No	No
2 : FC Sheet - 90mm FC Sheet with R2.0	9.2	ESE	Kitchen/Living	No	No
1 : AFS - AFS 225 with 10mm EPS	1.2	NNE	Kitchen/Living	No	No
1 : AFS - AFS 225 with 10mm EPS	1	ESE	Kitchen/Living	Yes	No
1 : AFS - AFS 225 with 10mm EPS	24.1	NNE	Kitchen/Living	No	No
2 : FC Sheet - 90mm FC Sheet with R2.0	3.5	ESE	Ensuite	Yes	Yes

Internal wall type

Туре	Area (m ²)	Insulation
1 : FR5 - Internal Plasterboard Stud Wall	65.1	

Location	Construction	Area (m ²)	Sub floor ventilation	Added insulation	Covering
Bedroom 1	SuspSlab : 175mm: 175mm concrete slab	15.4	Enclosed	0.0	Carpet
Bedroom 2	SuspSlab : 175mm: 175mm concrete slab	10.4	Enclosed	0.0	Carpet
Bath	SuspSlab : 175mm: 175mm concrete slab	3.3	Enclosed	0.0	Tiles
Entry	SuspSlab : 175mm: 175mm concrete slab	6.2	Enclosed	0.0	Tiles
Kitchen/Living	SuspSlab : 175mm: 175mm concrete slab	36.6	Enclosed	0.0	Tiles
Ensuite	SuspSlab : 175mm: 175mm concrete slab	3.5	Enclosed	0.0	Tiles

Ceiling type			
Location	Material	Added insulation	Roof space above

Certificate Number: 4CEEIT3O2L

Date of Certificate: 3 Oct 2018

★ Star rating: 5



Building Features

Ceiling penet	rations				
Location	Number Type		Width (mm)	Length (mm)	Seal/ unsealed
Ceiling fans					
Location	Number Diamet	er (mm)			
Roof type					
Material				Added insul	ation Roof colour
Slab:Slab - Suspended Slab : 175mm: 175mm Suspended Slab			0.0	medium	

Certificate Number: 4CEEIT3O2L

Date of Certificate: 3 Oct 2018

★ Star rating: 5



Additional information

Explanatory notes

About this report

Residential energy ratings address the quality of the building fabric i.e. walls, windows, floors and roof/ceilings. Ratings do not cover the energy or water efficiency of appliances including heating and cooling, hot water, dishwashers, ovens, fridges, TVs etc. or solar panel or water tank requirements. The efficiency or specification of these items is generally covered by other regulations, standards or guidelines.

General Information

A NatHERS House Energy Rating is a comprehensive, dynamic computer modelling evaluation of the floorplans, elevations and specifications to predict an energy load of a home. Not all of us use our homes in the same way, so ratings are generated using standard assumptions. This means homes can be compared across the country.

The actual energy consumption of your home may vary significantly from the predicted energy load figures in this report depending on issues such as the size of your household and your personal preferences, e.g. in terms of heating or cooling.

While the figures are an indicative guide to energy use, they can be used as a reliable guide for comparative purposes between different house designs and for demonstrating that the design meets the required regulatory compliance.

Homes that are energy efficient use less energy, are warmer in winter, cooler in summer and cost less to run. The higher the star rating the more energy efficient.

This NatHERS House Energy Rating report was carefully prepared by your assessor on the basis of comprehensive modelling using standard procedures to rate your home using an underlying engine developed by the Australian Commonwealth Scientific and Industrial Research Organisation (CSIRO).

All information relating to energy loads presented in this report is based on a range of standard assumptions in order to allow for comparisons with reports prepared for other homes and to demonstrate minimum regulatory compliance. The standard assumptions include figures for occupancy, indoor air temperature and are based on a unique climate file for your region.

Accredited Assessors

To ensure you get a high-quality, professional NatHERS House Energy Rating report, you should always use an accredited assessor, accredited assessors are members of a professional body called an Assessor Accrediting Organisation (AAO).

AAOs have specific quality assurance processes in place and continuing professional development requirements to maintain a high and consistent standard of assessments across the country. Non-accredited assessors do not have this level of quality assurance or any on-going training requirements.

If you have any questions or concerns about this report, please direct them to your assessor in the first instance.

If your assessor is unable to address your questions or concerns, please contact their AAO listed under 'assessor details'. You can also find a range of information about accredited assessors on the AAO websites.

Disclaimer

The energy values quoted are for comparison purposes only; they are not a prediction of actual energy use. This rating only applies to the floor plan, construction details, orientation and climate as submitted and included in the attached drawing set that bears a stamp with the same number as this certificate. Changes to any of these details could affect the rating.

Contact

For more information on the Nationwide House Energy Rating Scheme (NatHERS), visit www.nathers.gov.au For more information on energy efficient design and insulation visit www.yourhome.gov.au

Certificate Number: 9CYD5R29VN

Date of Certificate: 3 Oct 2018

★ Star rating: 6.2




Assessor details

Accreditation number:	VIC/BDAV/14/1658
Name:	Duncan Hope
Organisation:	Senica Consultancy Group
Email:	duncan@senica.com.au
Phone:	61280067784
Declaration of interest:	Employed by organisation constructing the building
Software:	FirstRate5: 5.2.9 (3.13)
AAO:	BDAV

Overview

Dwelling details

Address: Suburb:	402, 21 Whistl MANLY	er Street	
State:	NSW	Postcode:	2095
Туре:	New Home	NCC Class:	Class 2
Lot/DP		NatHERS	
number:	-	climate zone:	56
Exposure:	open		



Key construction	and	insulation	materials
(see following pages for	r detai	ls)	

71.5

74.8

3.3

Construction:	Wall:	As indicated
	Roof:	As indicated
	Floor:	As indicated
Insulation:	Wall:	As indicated
	Roof:	As indicated
	Floor:	As indicated
Glazing:	As inc	licated
	As inc	licated

Net floor area (m²)

Conditioned:

Garage:

TOTAL:

Unconditioned:

Plan documents

Plan ref/date:

Prepared by:



Sealed:	0
Unsealed:	0
TOTAL:**	0

**NOTE: This total is the maximum number of ceiling penetrations allowed to a ceiling (under a roof) for this certificate. If this number is exceded in construction then this certificate IS NOT VALID and a new certificate is required. Loss of ceiling insulation for the penetrations listed has been taken into account with the rating.

Principal downlight type:

Compact fluorescent

Window selection - default windows only

Note on allowable window values: Only a 5% tolerance to the nominated SHGC window values shown on page 2 can be used with this rating.

Note: Only a +/-5% SHGC tolerance is allowed with this rating.

NB: This tolerance ONLY applies to SHGC, the U-value can always be lower but not higher than the values stated on

page 2. If any of the windows selected are outside the 5% tolerance then this certificate is no longer valid and the dwelling will need to be rerated to

confirm compliance.

Scan to access this certificate online and confirm this is valid.



https://www.fr5.com.au/QRCodeLand ing?PublicId=9CYD5R29VN

* Nationwide House Energy Rating Scheme (NatHERS) is an initiative of the Australian, state and territory governments. For more details see www.nathers.gov.au

Annual thermal

 (MJ/m^2)

Heating:

Cooling:

TOTAL:

Wolski Coppin Architecture

Project No. 21806

performance loads

33.7

48.7

15

Certificate Number: 9CYD5R29VN

Date of Certificate: 3 Oct 2018

★ Star rating: 6.2



Building Features

Windows type and performance value					
Window ID	Window type	U-value S	SHGC		
TND-017-01 A	Trend Al Sliding Door SG 4Clr	6.18).73		
TND-021-01 A	Trend Al Hinged Door SG 4Clr T	6.03).61		
TND-001-02 A	Trend Al Sliding Window SG 4Clr	6.41).72		

Windows schedule

Window ID	Window no.	Height (mm)	Width (mm)	Orientation	Zone name	Outdoor shade
TND-017-01 A	Opening 11	2100	2900	ESE	Bedroom 1	No
TND-021-01 A	Opening 6	2040	900	WNW	Bedroom 2	No
TND-001-02 A	Opening 15	2100	300	WNW	Bath	No
TND-017-01 A	21.18	2100	1800	SSW	Kitchen/Living	No
TND-001-02 A	21.32	2100	3200	ESE	Kitchen/Living	No
TND-001-02 A	Opening 12	1500	700	ESE	Ensuite	No

Roof windows and skylight type and performance value							
ID	Window type	U-value S	HGC				
Roof window and	skylight schedule						
ID	Roof window/ skylight no. Area (m ²) Orientation Zone name	Outdoor Indo shade diffu	or shade/ ser				

External wall type Insulation Wall wrap Туре 1 : AFS - AFS 200mm (75mm Glasswool) Glass fibre batt (k = 0.044 density = 12 kg/m3) (R1.7) No 2 : FC Sheet - 90mm FC Sheet with R2.0 Glass fibre batt: R2.0 (R2.0) No **External wall schedule** Area (m²) Fixed shade Eaves Wall type Orientation Zone name 1: AFS - AFS 200mm (75mm Glasswool) 10.6 SSW Bedroom 1 No No 2 : FC Sheet - 90mm FC Sheet with R2.0 ESE Bedroom 1 8.1 Yes Yes **WNW** Bedroom 2 1: AFS - AFS 200mm (75mm Glasswool) 3.9 Yes Yes 1: AFS - AFS 200mm (75mm Glasswool) 1.6 NNE Bedroom 2 Yes Yes 1 : AFS - AFS 200mm (75mm Glasswool) 4.3 **WNW** Bedroom 2 Yes No

SSW

Bedroom 2

* Nationwide House Energy Rating Scheme (NatHERS) is an initiative of the Australian, state and territory governments. For more details see www.nathers.gov.au

10.1

1: AFS - AFS 200mm (75mm Glasswool)

No

No

Certificate Number: 9CYD5R29VN

Date of Certificate: 3 Oct 2018

★ Star rating: 6.2



Building Features

2.7	WNW	Bath	No	No
3.8	SSW	Bath	Yes	Yes
10.6	WNW	Entry	No	No
4	NNE	Entry	No	No
0.9	WNW	Kitchen/Living	No	No
5	SSW	Kitchen/Living	Yes	Yes
12	ESE	Kitchen/Living	No	Yes
24.1	NNE	Kitchen/Living	No	No
2.5	ESE	Ensuite	Yes	Yes
	3.8 10.6 4 0.9 5 12 24.1	3.8 SSW 10.6 WNW 4 NNE 0.9 WNW 5 SSW 12 ESE 24.1 NNE	3.8SSWBath10.6WNWEntry4NNEEntry0.9WNWKitchen/Living5SSWKitchen/Living12ESEKitchen/Living24.1NNEKitchen/Living	3.8SSWBathYes10.6WNWEntryNo4NNEEntryNo0.9WNWKitchen/LivingNo5SSWKitchen/LivingYes12ESEKitchen/LivingNo24.1NNEKitchen/LivingNo

Internal wall type

Туре	Area (m ²)	Insulation
1 : FR5 - Internal Plasterboard Stud Wall	66.2	

Floors

Location	Construction	Area (m ²)	Sub floor ventilation	Added insulation	Covering
Bedroom 1	SuspSlab : 175mm: 175mm concrete slab	15.4	Enclosed	0.0	Carpet
Bedroom 2	SuspSlab : 175mm: 175mm concrete slab	10.4	Enclosed	0.0	Carpet
Bath	SuspSlab : 175mm: 175mm concrete slab	3.3	Enclosed	0.0	Tiles
Entry	SuspSlab : 175mm: 175mm concrete slab	6.2	Enclosed	0.0	Tiles
Kitchen/Living	SuspSlab : 175mm: 175mm concrete slab	35.9	Enclosed	0.0	Tiles
Ensuite	SuspSlab : 175mm: 175mm concrete slab	3.5	Enclosed	0.0	Tiles

Ceiling type

Location	Material	Added insulation	Roof space above
Bedroom 1	Plasterboard	3.0	No
Bedroom 2	Plasterboard	3.0	No
Bath	Plasterboard	3.0	No
Entry	Plasterboard	3.0	No
Kitchen/Living	Plasterboard	3.0	No

Certificate Number: 9CYD5R29VN

Date of Certificate: 3 Oct 2018

★ Star rating: 6.2



Building Features

Ensuite	Plasterboard		3.0	No
Ceiling pene	trations			
Location	Number Type	Width (mm)	Length (mm)	Seal/ unsealed
Ceiling fans				
Location	Number Diameter (mm)			

Roof type		
Material	Added insulation	Roof colour
SlabExt:Slab - Suspended Slab - External Insul : 175mm: 175mm Suspended Slab - External Insul	0.0	medium

Certificate Number: 9CYD5R29VN

Date of Certificate: 3 Oct 2018

★ Star rating: 6.2



Additional information

Explanatory notes

About this report

Residential energy ratings address the quality of the building fabric i.e. walls, windows, floors and roof/ceilings. Ratings do not cover the energy or water efficiency of appliances including heating and cooling, hot water, dishwashers, ovens, fridges, TVs etc. or solar panel or water tank requirements. The efficiency or specification of these items is generally covered by other regulations, standards or guidelines.

General Information

A NatHERS House Energy Rating is a comprehensive, dynamic computer modelling evaluation of the floorplans, elevations and specifications to predict an energy load of a home. Not all of us use our homes in the same way, so ratings are generated using standard assumptions. This means homes can be compared across the country.

The actual energy consumption of your home may vary significantly from the predicted energy load figures in this report depending on issues such as the size of your household and your personal preferences, e.g. in terms of heating or cooling.

While the figures are an indicative guide to energy use, they can be used as a reliable guide for comparative purposes between different house designs and for demonstrating that the design meets the required regulatory compliance.

Homes that are energy efficient use less energy, are warmer in winter, cooler in summer and cost less to run. The higher the star rating the more energy efficient.

This NatHERS House Energy Rating report was carefully prepared by your assessor on the basis of comprehensive modelling using standard procedures to rate your home using an underlying engine developed by the Australian Commonwealth Scientific and Industrial Research Organisation (CSIRO).

All information relating to energy loads presented in this report is based on a range of standard assumptions in order to allow for comparisons with reports prepared for other homes and to demonstrate minimum regulatory compliance. The standard assumptions include figures for occupancy, indoor air temperature and are based on a unique climate file for your region.

Accredited Assessors

To ensure you get a high-quality, professional NatHERS House Energy Rating report, you should always use an accredited assessor, accredited assessors are members of a professional body called an Assessor Accrediting Organisation (AAO).

AAOs have specific quality assurance processes in place and continuing professional development requirements to maintain a high and consistent standard of assessments across the country. Non-accredited assessors do not have this level of quality assurance or any on-going training requirements.

If you have any questions or concerns about this report, please direct them to your assessor in the first instance.

If your assessor is unable to address your questions or concerns, please contact their AAO listed under 'assessor details'. You can also find a range of information about accredited assessors on the AAO websites.

Disclaimer

The energy values quoted are for comparison purposes only; they are not a prediction of actual energy use. This rating only applies to the floor plan, construction details, orientation and climate as submitted and included in the attached drawing set that bears a stamp with the same number as this certificate. Changes to any of these details could affect the rating.

Contact

For more information on the Nationwide House Energy Rating Scheme (NatHERS), visit www.nathers.gov.au For more information on energy efficient design and insulation visit www.yourhome.gov.au

Certificate Number: BW2VH8T1CL

Date of Certificate: 3 Oct 2018

★ Star rating: 6.7



Assessor details

Accreditation	
number:	VIC/BDAV/14/1658
Name:	Duncan Hope
Organisation:	Senica Consultancy Group
Email:	duncan@senica.com.au
Phone:	61280067784
Declaration	Employed by organisation constructing
of interest:	the building
Software:	FirstRate5: 5.2.9 (3.13)
AAO:	BDAV

Overview

Dwelling details

Address: Suburb:	301, 21 Whistl MANLY	er Street	
State:	NSW	Postcode:	2095
Type:	New Home	NCC Class:	Class 2
Lot/DP		NatHERS	
number:	-	climate zone:	56
Exposure:	suburban		

NATI DNWI ENERGY RATING SCHEME Predicted annual energy load for heating and cooling based on standard occupancy assumptions 42.2 MJ/m² For more information on your dwelling's rating see: www.nathers.gov.au

Key construction and insulation materials	5

(see following pages for details)

Construction:	Wall: As indicated
	Roof: As indicated
	Floor: As indicated
Insulation:	Wall: As indicated
	Roof: As indicated
	Floor: As indicated
Glazing:	As indicated
	As indicated

Ceiling penetrations (see following pages for

details)

Sealed:	0
Unsealed:	0
TOTAL:**	0

**NOTE: This total is the maximum number of ceiling penetrations allowed to a ceiling (under a roof) for this certificate. If this number is exceded in construction then this certificate IS NOT VALID and a new certificate is required. Loss of ceiling insulation for the penetrations listed has been taken into account with the rating.

Principal downlight type:

Compact fluorescent

Net floor area (Annual thermal	
Conditioned: Unconditioned:	71.7 3.2	performance loa (MJ/m ²)
Garage: TOTAL:	74.9	Heating: Cooling:
		TOTAL:

formance loads /m²) 24.3 iting: ling: 17.9 AL: 42.2

Plan documents

Plan ref/date: Project No. 21806 Prepared by: Wolski Coppin Architecture

Window selection default windows only

Note on allowable window values: Only a 5% tolerance to the nominated SHGC window values shown on page 2 can be used with this rating.

Note: Only a +/-5% SHGC tolerance is allowed with this rating.

NB: This tolerance ONLY applies to SHGC, the U-value can always be lower but not higher than the values stated on page 2.

If any of the windows selected are outside the 5% tolerance then this certificate is no longer valid and the

dwelling will need to be rerated to confirm compliance.

Scan to access this certificate online and confirm this is valid.



https://www.fr5.com.au/QRCodeLand ing?PublicId=BW2VH8T1CL

Certificate Number: BW2VH8T1CL

Date of Certificate: 3 Oct 2018

★ Star rating: 6.7



Building Features

Windows type and performance value					
Window ID	Window type	U-value	SHGC		
TND-017-01 A	Trend Al Sliding Door SG 4Clr	6.18	0.73		
TND-021-01 A	Trend Al Hinged Door SG 4Clr T	6.03	0.61		
TND-001-02 A	Trend Al Sliding Window SG 4Clr	6.41	0.72		

Windows schedule

Window ID	Window no.	Height (mm)	Width (mm)	Orientation	Zone name	Outdoor shade
TND-017-01 A	Opening 11	2100	2900	ESE	Bedroom 1	No
TND-021-01 A	Opening 6	2040	1021	WNW	Bedroom 2	No
TND-017-01 A	Opening 15	2100	350	WNW	Bath	No
TND-001-02 A	21.32	2100	2504	ESE	Kitchen/Living	No
TND-017-01 A	21.18	2100	1800	NNE	Kitchen/Living	No
TND-001-02 A	Opening 12	1500	1200	ESE	Ensuite	No

Roof windows and skylight type and performance value							
ID	Window type				U-value	SHGC	
Roof window and	skylight schedule						
ID	Roof window/ skylight no.	Area (m ²)	Orientation	Zone name	Outdoor shade	Indoor shade/ diffuser	

External wall type

Туре	Insulation	Wall wrap
1 : FC Sheet - 90mm FC Sheet with R2.0	Glass fibre batt: R2.0 (R2.0)	No
2 : AFS - AFS 225 with 10mm EPS	Polystyrene expanded ($k = 0.039$) (R0.3)	No

External wall schedule

Wall type	Area (m ²)	Orientation	Zone name	Fixed shade	Eaves
1 : FC Sheet - 90mm FC Sheet with R2.0	8.3	ESE	Bedroom 1	Yes	Yes
2 : AFS - AFS 225 with 10mm EPS	10.6	NNE	Bedroom 1	No	No
2 : AFS - AFS 225 with 10mm EPS	10.1	NNE	Bedroom 2	No	No
2 : AFS - AFS 225 with 10mm EPS	4	WNW	Bedroom 2	Yes	No
2 : AFS - AFS 225 with 10mm EPS	1.6	SSW	Bedroom 2	Yes	Yes
2 : AFS - AFS 225 with 10mm EPS	3.8	WNW	Bedroom 2	Yes	Yes

Certificate Number: BW2VH8T1CL

Date of Certificate: 3 Oct 2018

★ Star rating: 6.7



Building Features

2 : AFS - AFS 225 with 10mm EPS	3.7	NNE	Bath	Yes	Yes
2 : AFS - AFS 225 with 10mm EPS	2.7	WNW	Bath	No	No
2 : AFS - AFS 225 with 10mm EPS	4	SSW	Entry	No	No
2 : AFS - AFS 225 with 10mm EPS	10.6	WNW	Entry	No	No
2 : AFS - AFS 225 with 10mm EPS	24.2	SSW	Kitchen/Living	No	No
2 : AFS - AFS 225 with 10mm EPS	2.8	ESE	Kitchen/Living	No	No
2 : AFS - AFS 225 with 10mm EPS	1.3	SSW	Kitchen/Living	No	No
1 : FC Sheet - 90mm FC Sheet with R2.0	7.3	ESE	Kitchen/Living	No	No
2 : AFS - AFS 225 with 10mm EPS	0.8	NNE	Kitchen/Living	No	No
2 : AFS - AFS 225 with 10mm EPS	0.5	ESE	Kitchen/Living	No	No
1 : FC Sheet - 90mm FC Sheet with R2.0	5.7	NNE	Kitchen/Living	Yes	Yes
2 : AFS - AFS 225 with 10mm EPS	0.9	WNW	Kitchen/Living	No	No
1 : FC Sheet - 90mm FC Sheet with R2.0	3.5	ESE	Ensuite	Yes	Yes

Internal wall type

Туре	Area (m ²)	Insulation
1 : FR5 - Internal Plasterboard Stud Wall	65.3	

Location	Construction	Area (m ²)	Sub floor ventilation	Added insulation	Covering
Bedroom 1	SuspSlab : 175mm: 175mm concrete slab	15.5	Enclosed	0.0	Carpet
Bedroom 2	SuspSlab : 175mm: 175mm concrete slab	10.2	Enclosed	0.0	Carpet
Bath	SuspSlab : 175mm: 175mm concrete slab	3.2	Enclosed	0.0	Tiles
Entry	SuspSlab : 175mm: 175mm concrete slab	6.1	Enclosed	0.0	Tiles
Kitchen/Living	SuspSlab : 175mm: 175mm concrete slab	36.3	Enclosed	0.0	Tiles
Ensuite	SuspSlab : 175mm: 175mm concrete slab	3.6	Enclosed	0.0	Tiles

Ceiling type			
Location	Material	Added insulation	Roof space above

Certificate Number: BW2VH8T1CL

Date of Certificate: 3 Oct 2018

★ Star rating: 6.7



Building Features

Ceiling penetrati	ons			
Location	Number Type	Width (mm)	Length (mm)	Seal/ unsealed
Ceiling fans				
Location	Number Diameter (mm)			
Roof type				
Material			Added insulation	on Roof colour
Slab:Slab - Suspen	ded Slab : 175mm: 175mm Suspended Slab		0.0	medium

Certificate Number: BW2VH8T1CL

Date of Certificate: 3 Oct 2018

★ Star rating: 6.7



Additional information

Explanatory notes

About this report

Residential energy ratings address the quality of the building fabric i.e. walls, windows, floors and roof/ceilings. Ratings do not cover the energy or water efficiency of appliances including heating and cooling, hot water, dishwashers, ovens, fridges, TVs etc. or solar panel or water tank requirements. The efficiency or specification of these items is generally covered by other regulations, standards or guidelines.

General Information

A NatHERS House Energy Rating is a comprehensive, dynamic computer modelling evaluation of the floorplans, elevations and specifications to predict an energy load of a home. Not all of us use our homes in the same way, so ratings are generated using standard assumptions. This means homes can be compared across the country.

The actual energy consumption of your home may vary significantly from the predicted energy load figures in this report depending on issues such as the size of your household and your personal preferences, e.g. in terms of heating or cooling.

While the figures are an indicative guide to energy use, they can be used as a reliable guide for comparative purposes between different house designs and for demonstrating that the design meets the required regulatory compliance.

Homes that are energy efficient use less energy, are warmer in winter, cooler in summer and cost less to run. The higher the star rating the more energy efficient.

This NatHERS House Energy Rating report was carefully prepared by your assessor on the basis of comprehensive modelling using standard procedures to rate your home using an underlying engine developed by the Australian Commonwealth Scientific and Industrial Research Organisation (CSIRO).

All information relating to energy loads presented in this report is based on a range of standard assumptions in order to allow for comparisons with reports prepared for other homes and to demonstrate minimum regulatory compliance. The standard assumptions include figures for occupancy, indoor air temperature and are based on a unique climate file for your region.

Accredited Assessors

To ensure you get a high-quality, professional NatHERS House Energy Rating report, you should always use an accredited assessor, accredited assessors are members of a professional body called an Assessor Accrediting Organisation (AAO).

AAOs have specific quality assurance processes in place and continuing professional development requirements to maintain a high and consistent standard of assessments across the country. Non-accredited assessors do not have this level of quality assurance or any on-going training requirements.

If you have any questions or concerns about this report, please direct them to your assessor in the first instance.

If your assessor is unable to address your questions or concerns, please contact their AAO listed under 'assessor details'. You can also find a range of information about accredited assessors on the AAO websites.

Disclaimer

The energy values quoted are for comparison purposes only; they are not a prediction of actual energy use. This rating only applies to the floor plan, construction details, orientation and climate as submitted and included in the attached drawing set that bears a stamp with the same number as this certificate. Changes to any of these details could affect the rating.

Contact

For more information on the Nationwide House Energy Rating Scheme (NatHERS), visit www.nathers.gov.au For more information on energy efficient design and insulation visit www.yourhome.gov.au

Certificate Number: DVV3MJSYN4

Date of Certificate: 3 Oct 2018

★ Star rating: 6.7




Assessor details

Accreditation	
number:	VIC/BDAV/14/1658
Name:	Duncan Hope
Organisation:	Senica Consultancy Group
Email:	duncan@senica.com.au
Phone:	61280067784
Declaration	Employed by organisation constructing
of interest:	the building
Software:	FirstRate5: 5.2.9 (3.13)
AAO:	BDAV

Overview

Dwelling details

Address: Suburb:	201, 21 Whistl MANLY	er Street	
State:	NSW	Postcode:	2095
Туре:	New Home	NCC Class:	Class 2
Lot/DP		NatHERS	
number:	-	climate zone:	56
Exposure:	suburban		



Key	construction	and	insulation	materials
(coo f	following pages for	r dotai	ile)	

(see following pages for details)

Net floor area (m²)

Conditioned:

Garage:

TOTAL:

Unconditioned:

Plan documents

Plan ref/date:

Prepared by:

Construction:	Wall: As indicated
	Roof: As indicated
	Floor: As indicated
Insulation:	Wall: As indicated
	Roof: As indicated
	Floor: As indicated
Glazing:	As indicated
	As indicated

71.7

74.9

3.2

Ceiling penetrations

(see following pages for details)

-	
Sealed:	0
Unsealed:	0
TOTAL:**	0

**NOTE: This total is the maximum number of ceiling penetrations allowed to a ceiling (under a roof) for this certificate. If this number is exceded in construction then this certificate IS NOT VALID and a new certificate is required. Loss of ceiling insulation for the penetrations listed has been taken into account with the rating.

Principal downlight type:

Compact fluorescent

Window selection default windows only

Note on allowable window values: Only a 5% tolerance to the nominated SHGC window values shown on page 2 can be used with this rating.

Note: Only a +/-5% SHGC tolerance is allowed with this rating.

NB: This tolerance ONLY applies to SHGC, the U-value can always be lower but not higher than the values stated on page 2.

If any of the windows selected are outside the 5% tolerance then this certificate is no longer valid and the

dwelling will need to be rerated to confirm compliance.

Scan to access this certificate online and confirm this is valid.



https://www.fr5.com.au/QRCodeLand ing?PublicId=DVV3MJSYN4

Annual thermal

 (MJ/m^2)

Heating:

Cooling:

TOTAL:

Wolski Coppin Architecture

Project No. 21806

performance loads

23.4

18.8

42.2

Certificate Number: DVV3MJSYN4

Date of Certificate: 3 Oct 2018

★ Star rating: 6.7



Building Features

Windows type and performance value				
Window ID	Window type	U-value SHG	C O	
TND-017-01 A	Trend Al Sliding Door SG 4Clr	6.18 0.73		
TND-021-01 A	Trend Al Hinged Door SG 4Clr T	6.03 0.61		
TND-001-02 A	Trend Al Sliding Window SG 4Clr	6.41 0.72		

Windows schedule

Window ID	Window no.	Height (mm)	Width (mm)	Orientation	Zone name	Outdoor shade
TND-017-01 A	Opening 11	2100	2900	ESE	Bedroom 1	No
TND-021-01 A	Opening 6	2040	1021	WNW	Bedroom 2	No
TND-017-01 A	Opening 15	2100	350	WNW	Bath	No
TND-001-02 A	21.32	2100	2504	ESE	Kitchen/Living	No
TND-017-01 A	21.18	2100	1800	NNE	Kitchen/Living	No
TND-001-02 A	Opening 12	1500	1200	ESE	Ensuite	No

Roof windows and	d skylight type and perf	ormance v	alue			
ID	Window type				U-value	SHGC
Roof window and	skylight schedule					
ID	Roof window/ skylight no.	Area (m ²)	Orientation	Zone name	Outdoor shade	Indoor shade/ diffuser

External wall type

Туре	Insulation	Wall wrap
1 : FC Sheet - 90mm FC Sheet with R2.0	Glass fibre batt: R2.0 (R2.0)	No
2 : AFS - AFS 225 with 10mm EPS	Polystyrene expanded (k = 0.039) (R0.3)	No

External wall schedule

Wall type	Area (m ²)	Orientation	Zone name	Fixed shade	Eaves
1 : FC Sheet - 90mm FC Sheet with R2.0	8.3	ESE	Bedroom 1	Yes	Yes
2 : AFS - AFS 225 with 10mm EPS	10.6	NNE	Bedroom 1	No	No
2 : AFS - AFS 225 with 10mm EPS	10.1	NNE	Bedroom 2	No	No
2 : AFS - AFS 225 with 10mm EPS	4	WNW	Bedroom 2	Yes	No
2 : AFS - AFS 225 with 10mm EPS	1.6	SSW	Bedroom 2	Yes	Yes
2 : AFS - AFS 225 with 10mm EPS	3.8	WNW	Bedroom 2	Yes	Yes

Certificate Number: DVV3MJSYN4

Date of Certificate: 3 Oct 2018

★ Star rating: 6.7



Building Features

2 : AFS - AFS 225 with 10mm EPS	3.7	NNE	Bath	Yes	Yes
2 : AFS - AFS 225 with 10mm EPS	2.7	WNW	Bath	No	No
2 : AFS - AFS 225 with 10mm EPS	4	SSW	Entry	No	No
2 : AFS - AFS 225 with 10mm EPS	10.6	WNW	Entry	No	No
2 : AFS - AFS 225 with 10mm EPS	24.2	SSW	Kitchen/Living	No	No
2 : AFS - AFS 225 with 10mm EPS	2.8	ESE	Kitchen/Living	No	No
2 : AFS - AFS 225 with 10mm EPS	1.3	SSW	Kitchen/Living	No	No
1 : FC Sheet - 90mm FC Sheet with R2.0	7.3	ESE	Kitchen/Living	No	No
2 : AFS - AFS 225 with 10mm EPS	0.8	NNE	Kitchen/Living	No	No
2 : AFS - AFS 225 with 10mm EPS	0.5	ESE	Kitchen/Living	No	No
1 : FC Sheet - 90mm FC Sheet with R2.0	5.7	NNE	Kitchen/Living	Yes	Yes
2 : AFS - AFS 225 with 10mm EPS	0.9	WNW	Kitchen/Living	No	No
1 : FC Sheet - 90mm FC Sheet with R2.0	3.5	ESE	Ensuite	Yes	Yes

Internal wall type

Туре	Area (m ²)	Insulation
1 : FR5 - Internal Plasterboard Stud Wall	65.3	

Location	Construction	Area (m ²)	Sub floor ventilation	Added insulation	Covering
Bedroom 1	SuspSlab : 175mm: 175mm concrete slab	15.5	Enclosed	0.0	Carpet
Bedroom 2	SuspSlab : 175mm: 175mm concrete slab	10.2	Enclosed	0.0	Carpet
Bath	SuspSlab : 175mm: 175mm concrete slab	3.2	Enclosed	0.0	Tiles
Entry	SuspSlab : 175mm: 175mm concrete slab	6.1	Enclosed	0.0	Tiles
Kitchen/Living	SuspSlab : 175mm: 175mm concrete slab	36.3	Enclosed	0.0	Tiles
Ensuite	SuspSlab : 175mm: 175mm concrete slab	3.6	Enclosed	0.0	Tiles

Ceiling type			
Location	Material	Added insulation	Roof space above

Certificate Number: DVV3MJSYN4

Date of Certificate: 3 Oct 2018

★ Star rating: 6.7



Building Features

Ceiling penetr	ations					
Location	Number Ty	ре		Width (mm)	Length (mm)	Seal/ unsealed
Ceiling fans						
Location	Number Dia	ameter (mm)				
Roof type						
Material					Added insula	ation Roof colour
Slab:Slab - Susp	ended Slab : 175r	mm: 175mm Suspende	d Slab		0.0	medium

Certificate Number: DVV3MJSYN4

Date of Certificate: 3 Oct 2018

★ Star rating: 6.7



Additional information

Explanatory notes

About this report

Residential energy ratings address the quality of the building fabric i.e. walls, windows, floors and roof/ceilings. Ratings do not cover the energy or water efficiency of appliances including heating and cooling, hot water, dishwashers, ovens, fridges, TVs etc. or solar panel or water tank requirements. The efficiency or specification of these items is generally covered by other regulations, standards or guidelines.

General Information

A NatHERS House Energy Rating is a comprehensive, dynamic computer modelling evaluation of the floorplans, elevations and specifications to predict an energy load of a home. Not all of us use our homes in the same way, so ratings are generated using standard assumptions. This means homes can be compared across the country.

The actual energy consumption of your home may vary significantly from the predicted energy load figures in this report depending on issues such as the size of your household and your personal preferences, e.g. in terms of heating or cooling.

While the figures are an indicative guide to energy use, they can be used as a reliable guide for comparative purposes between different house designs and for demonstrating that the design meets the required regulatory compliance.

Homes that are energy efficient use less energy, are warmer in winter, cooler in summer and cost less to run. The higher the star rating the more energy efficient.

This NatHERS House Energy Rating report was carefully prepared by your assessor on the basis of comprehensive modelling using standard procedures to rate your home using an underlying engine developed by the Australian Commonwealth Scientific and Industrial Research Organisation (CSIRO).

All information relating to energy loads presented in this report is based on a range of standard assumptions in order to allow for comparisons with reports prepared for other homes and to demonstrate minimum regulatory compliance. The standard assumptions include figures for occupancy, indoor air temperature and are based on a unique climate file for your region.

Accredited Assessors

To ensure you get a high-quality, professional NatHERS House Energy Rating report, you should always use an accredited assessor, accredited assessors are members of a professional body called an Assessor Accrediting Organisation (AAO).

AAOs have specific quality assurance processes in place and continuing professional development requirements to maintain a high and consistent standard of assessments across the country. Non-accredited assessors do not have this level of quality assurance or any on-going training requirements.

If you have any questions or concerns about this report, please direct them to your assessor in the first instance.

If your assessor is unable to address your questions or concerns, please contact their AAO listed under 'assessor details'. You can also find a range of information about accredited assessors on the AAO websites.

Disclaimer

The energy values quoted are for comparison purposes only; they are not a prediction of actual energy use. This rating only applies to the floor plan, construction details, orientation and climate as submitted and included in the attached drawing set that bears a stamp with the same number as this certificate. Changes to any of these details could affect the rating.

Contact

For more information on the Nationwide House Energy Rating Scheme (NatHERS), visit www.nathers.gov.au For more information on energy efficient design and insulation visit www.yourhome.gov.au

Certificate Number: KEOCEM3VXC

Date of Certificate: 3 Oct 2018

★ Star rating: 5.7




Assessor details

Accreditation number:	VIC/BDAV/14/1658
Name:	Duncan Hope
Organisation:	Senica Consultancy Group
Email:	duncan@senica.com.au
Phone:	61280067784
Declaration of interest:	Employed by organisation constructing the building
Software:	FirstRate5: 5.2.9 (3.13)
AAO:	BDAV

Overview

Dwelling details

Address: Suburb:	401, 21 Whistl MANLY	er Street	
State:	NSW	Postcode:	2095
Type:	New Home	NCC Class:	Class 2
Lot/DP		NatHERS	
number:	-	climate zone:	56
Exposure:	open		



Key construction and insulation materials (see following pages for details)

Construction:	Wall: As indicated
	Roof: As indicated
	Floor: As indicated
Insulation:	Wall: As indicated
	Roof: As indicated
	Floor: As indicated
Glazing:	As indicated
	As indicated

Ceiling penetrations

(see following pages for details)

-	
Sealed:	0
Unsealed:	0
TOTAL:**	0

**NOTE: This total is the maximum number of ceiling penetrations allowed to a ceiling (under a roof) for this certificate. If this number is exceded in construction then this certificate IS NOT VALID and a new certificate is required. Loss of ceiling insulation for the penetrations listed has been taken into account with the rating.

Principal downlight type:

Compact fluorescent

Net floor area (m ²)		Annual thermal performance loads (MJ/m ²)	
Conditioned: 71 Unconditioned: 3.7			
Garage:	-	Heating:	39
TOTAL:	74.7	Cooling:	15
		TOTAL:	54

Plan documents

Plan ref/date: Project No. 21806 Prepared by: Wolski Coppin Architecture

Window selection default windows only

Note on allowable window values: Only a 5% tolerance to the nominated SHGC window values shown on page 2 can be used with this rating.

Note: Only a +/-5% SHGC tolerance is allowed with this rating.

NB: This tolerance ONLY applies to SHGC, the U-value can always be lower but not higher than the values stated on page 2.

If any of the windows selected are outside the 5% tolerance then this certificate is no longer valid and the

dwelling will need to be rerated to confirm compliance.

Scan to access this certificate online and confirm this is valid.



https://www.fr5.com.au/QRCodeLand ing?PublicId=KEOCEM3VXC

39.5

15.2

54.7

Certificate Number: KEOCEM3VXC

Date of Certificate: 3 Oct 2018

★ Star rating: 5.7



Building Features

Windows type and performance value					
Window ID	Window type	U-value	SHGC		
TND-017-01 A	Trend Al Sliding Door SG 4Clr	6.18	0.73		
TND-021-01 A Trend Al Hinged Door SG 4Clr T 6.03					
TND-001-02 A	Trend Al Sliding Window SG 4Clr	6.41	0.72		

Windows schedule

Window ID	Window no.	Height (mm)	Width (mm)	Orientation	Zone name	Outdoor shade
TND-017-01 A	Opening 11	2100	2900	ESE	Bedroom 1	No
TND-021-01 A	Opening 6	2040	1021	WNW	Bedroom 2	No
TND-017-01 A	Opening 15	2100	350	WNW	Bath	No
TND-001-02 A	21.32	2100	2800	ESE	Kitchen/Living	No
TND-017-01 A	21.18	2100	1800	NNE	Kitchen/Living	No
TND-017-01 A	Opening 18	2100	776	ESE	Ensuite	No

Roof windows and	d skylight type and perf	ormance v	alue			
ID	Window type				U-value	SHGC
Roof window and	skylight schedule					
ID	Roof window/ skylight no.	Area (m ²)	Orientation	Zone name	Outdoor shade	Indoor shade/ diffuser

External wall type

Туре	Insulation	Wall wrap
1 : FC Sheet - 90mm FC Sheet with R2.0	Glass fibre batt: R2.0 (R2.0)	No
2 : AFS - AFS 225 with 10mm EPS	Polystyrene expanded ($k = 0.039$) (R0.3)	No

External wall schedule

Wall type	Area (m ²)	Orientation	Zone name	Fixed shade	Eaves
1 : FC Sheet - 90mm FC Sheet with R2.0	8.3	ESE	Bedroom 1	Yes	Yes
2 : AFS - AFS 225 with 10mm EPS	10.6	NNE	Bedroom 1	No	No
2 : AFS - AFS 225 with 10mm EPS	10.1	NNE	Bedroom 2	No	No
2 : AFS - AFS 225 with 10mm EPS	4	WNW	Bedroom 2	Yes	No
2 : AFS - AFS 225 with 10mm EPS	1.6	SSW	Bedroom 2	Yes	Yes
2 : AFS - AFS 225 with 10mm EPS	3.8	WNW	Bedroom 2	Yes	Yes

Certificate Number: KEOCEM3VXC

Date of Certificate: 3 Oct 2018

★ Star rating: 5.7



Building Features

2 : AFS - AFS 225 with 10mm EPS	3.7	NNE	Bath	Yes	Yes
2 : AFS - AFS 225 with 10mm EPS	3.9	WNW	Bath	No	No
2 : AFS - AFS 225 with 10mm EPS	4	SSW	Entry	No	No
2 : AFS - AFS 225 with 10mm EPS	9.2	WNW	Entry	No	No
2 : AFS - AFS 225 with 10mm EPS	24.3	SSW	Kitchen/Living	No	No
2 : AFS - AFS 225 with 10mm EPS	11.8	ESE	Kitchen/Living	No	No
1 : FC Sheet - 90mm FC Sheet with R2.0	5	NNE	Kitchen/Living	Yes	Yes
2 : AFS - AFS 225 with 10mm EPS	1	WNW	Kitchen/Living	No	No
1 : FC Sheet - 90mm FC Sheet with R2.0	2.8	ESE	Ensuite	Yes	Yes

Internal wall type

Туре	Area (m ²)	Insulation
1 : FR5 - Internal Plasterboard Stud Wall	65	

Floors

Location	Construction	Area (m ²)	Sub floor ventilation	Added insulation	Covering
Bedroom 1	SuspSlab : 175mm: 175mm concrete slab	15.5	Enclosed	0.0	Carpet
Bedroom 2	SuspSlab : 175mm: 175mm concrete slab	10.2	Enclosed	0.0	Carpet
Bath	SuspSlab : 175mm: 175mm concrete slab	3.7	Enclosed	0.0	Tiles
Entry	SuspSlab : 175mm: 175mm concrete slab	5.8	Enclosed	0.0	Tiles
Kitchen/Living	SuspSlab : 175mm: 175mm concrete slab	36	Enclosed	0.0	Tiles
Ensuite	SuspSlab : 175mm: 175mm concrete slab	3.5	Enclosed	0.0	Tiles

Ceiling type

Location	Material	Added insulation	on Roof space above
Bedroom 1	Plasterboard	3.0	No
Bedroom 2	Plasterboard	3.0	No
Bath	Plasterboard	3.0	No
Entry	Plasterboard	3.0	No
Kitchen/Living	Plasterboard	3.0	No

Certificate Number: KEOCEM3VXC

Date of Certificate: 3 Oct 2018

★ Star rating: 5.7



Building Features

Ensuite	Plasterboard		3.0	No
Ceiling pene	trations			
Location	Number Type	Width (mm)	Length (mm)	Seal/ unsealed
Ceiling fans				
Location	Number Diameter (mm)			

Roof type		
Material	Added insulation	Roof colour
SlabExt:Slab - Suspended Slab - External Insul : 175mm: 175mm Suspended Slab - External Insul	0.0	medium

Certificate Number: KEOCEM3VXC

Date of Certificate: 3 Oct 2018

★ Star rating: 5.7



Additional information

Explanatory notes

About this report

Residential energy ratings address the quality of the building fabric i.e. walls, windows, floors and roof/ceilings. Ratings do not cover the energy or water efficiency of appliances including heating and cooling, hot water, dishwashers, ovens, fridges, TVs etc. or solar panel or water tank requirements. The efficiency or specification of these items is generally covered by other regulations, standards or guidelines.

General Information

A NatHERS House Energy Rating is a comprehensive, dynamic computer modelling evaluation of the floorplans, elevations and specifications to predict an energy load of a home. Not all of us use our homes in the same way, so ratings are generated using standard assumptions. This means homes can be compared across the country.

The actual energy consumption of your home may vary significantly from the predicted energy load figures in this report depending on issues such as the size of your household and your personal preferences, e.g. in terms of heating or cooling.

While the figures are an indicative guide to energy use, they can be used as a reliable guide for comparative purposes between different house designs and for demonstrating that the design meets the required regulatory compliance.

Homes that are energy efficient use less energy, are warmer in winter, cooler in summer and cost less to run. The higher the star rating the more energy efficient.

This NatHERS House Energy Rating report was carefully prepared by your assessor on the basis of comprehensive modelling using standard procedures to rate your home using an underlying engine developed by the Australian Commonwealth Scientific and Industrial Research Organisation (CSIRO).

All information relating to energy loads presented in this report is based on a range of standard assumptions in order to allow for comparisons with reports prepared for other homes and to demonstrate minimum regulatory compliance. The standard assumptions include figures for occupancy, indoor air temperature and are based on a unique climate file for your region.

Accredited Assessors

To ensure you get a high-quality, professional NatHERS House Energy Rating report, you should always use an accredited assessor, accredited assessors are members of a professional body called an Assessor Accrediting Organisation (AAO).

AAOs have specific quality assurance processes in place and continuing professional development requirements to maintain a high and consistent standard of assessments across the country. Non-accredited assessors do not have this level of quality assurance or any on-going training requirements.

If you have any questions or concerns about this report, please direct them to your assessor in the first instance.

If your assessor is unable to address your questions or concerns, please contact their AAO listed under 'assessor details'. You can also find a range of information about accredited assessors on the AAO websites.

Disclaimer

The energy values quoted are for comparison purposes only; they are not a prediction of actual energy use. This rating only applies to the floor plan, construction details, orientation and climate as submitted and included in the attached drawing set that bears a stamp with the same number as this certificate. Changes to any of these details could affect the rating.

Contact

For more information on the Nationwide House Energy Rating Scheme (NatHERS), visit www.nathers.gov.au For more information on energy efficient design and insulation visit www.yourhome.gov.au

Certificate Number: Q64JOXDGAT

Date of Certificate: 3 Oct 2018

★ Star rating: 5




Assessor details

Accreditation number:	VIC/BDAV/14/1658
Name:	Duncan Hope
Organisation:	Senica Consultancy Group
Email:	duncan@senica.com.au
Phone:	61280067784
Declaration of interest:	Employed by organisation constructing the building
Software:	FirstRate5: 5.2.9 (3.13)
AAO:	BDAV

Overview

Dwelling details

Address: Suburb:	202, 21 Whistl MANLY	er Street	
State:	NSW	Postcode:	2095
Туре:	New Home	NCC Class:	Class 2
Lot/DP		NatHERS	
number:	-	climate zone:	56
Exposure:	suburban		



Kow	construction	and	inculation	matoriale
ney	construction	anu	moulation	materials
1000	following pages fo	r data	ile)	

(see following pages for details)

Net floor area (m²)

Conditioned:

Garage:

TOTAL:

Unconditioned:

Plan documents

Plan ref/date:

Prepared by:

Construction:	Wall:	As indicated
	Roof:	As indicated
	Floor:	As indicated
Insulation:	Wall:	As indicated
	Roof:	As indicated
	Floor:	As indicated
Glazing:	As inc	licated
	As inc	dicated

72.2

75.5

3.3

Ceiling penetrations

(see following pages for details)

Sealed:	0
Unsealed:	0
TOTAL:**	0

**NOTE: This total is the maximum number of ceiling penetrations allowed to a ceiling (under a roof) for this certificate. If this number is exceded in construction then this certificate IS NOT VALID and a new certificate is required. Loss of ceiling insulation for the penetrations listed has been taken into account with the rating.

Principal downlight type:

Compact fluorescent

Window selection - default windows only

Note on allowable window values: Only a 5% tolerance to the nominated SHGC window values shown on page 2 can be used with this rating.

Note: Only a +/-5% SHGC tolerance is allowed with this rating.

NB: This tolerance ONLY applies to SHGC, the U-value can always be lower but not higher than the values stated on

page 2. If any of the windows selected are outside the 5% tolerance then this certificate is no longer valid and the dwelling will need to be rerated to

confirm compliance.

Scan to access this certificate online and confirm this is valid.



https://www.fr5.com.au/QRCodeLand ing?PublicId=Q64JOXDGAT

* Nationwide House Energy Rating Scheme (NatHERS) is an initiative of the Australian, state and territory governments. For more details see www.nathers.gov.au

Annual thermal

 (MJ/m^2)

Heating:

Cooling:

TOTAL:

Wolski Coppin Architecture

Project No. 21806

performance loads

44

21.7

65.7

Certificate Number: Q64JOXDGAT

Date of Certificate: 3 Oct 2018

★ Star rating: 5



Building Features

Windows type and performance value					
Window ID	Window type	U-value SHGC			
TND-017-01 A	Trend Al Sliding Door SG 4Clr	6.18 0.73			
TND-021-01 A	Trend Al Hinged Door SG 4Clr T	6.03 0.61			
TND-001-02 A	Trend Al Sliding Window SG 4Clr	6.41 0.72			

Windows schedule

Window ID	Window no.	Height (mm)	Width (mm)	Orientation	Zone name	Outdoor shade
TND-017-01 A	Opening 11	2100	2900	ESE	Bedroom 1	No
TND-021-01 A	Opening 6	2040	900	WNW	Bedroom 2	No
TND-001-02 A	Opening 15	2100	300	WNW	Bath	No
TND-017-01 A	21.18	2100	1800	SSW	Kitchen/Living	No
TND-001-02 A	21.32	2100	3200	ESE	Kitchen/Living	No
TND-001-02 A	Opening 12	1500	1200	ESE	Ensuite	No

Roof windows and skylight type and performance value							
ID	Window type	U-value	SHGC				
Roof window and skylight schedule							
ID	Roof window/ skylight no. Area (m ²) Orientation Zone name	Outdoor shade	Indoor shade/ diffuser				

External wall type

Туре	Insulation	Wall wrap
1 : AFS - AFS 225 with 10mm EPS	Polystyrene expanded (k = 0.039) (R0.3)	No
2 : FC Sheet - 90mm FC Sheet with R2.0	Glass fibre batt: R2.0 (R2.0)	No

External wall schedule

Wall type	Area (m ²)	Orientation	Zone name	Fixed shade	Eaves
1 : AFS - AFS 225 with 10mm EPS	10.6	SSW	Bedroom 1	No	No
2 : FC Sheet - 90mm FC Sheet with R2.0	8.1	ESE	Bedroom 1	Yes	Yes
1 : AFS - AFS 225 with 10mm EPS	3.9	WNW	Bedroom 2	Yes	Yes
1 : AFS - AFS 225 with 10mm EPS	1.6	NNE	Bedroom 2	Yes	Yes
1 : AFS - AFS 225 with 10mm EPS	4.3	WNW	Bedroom 2	Yes	No
1 : AFS - AFS 225 with 10mm EPS	10.1	SSW	Bedroom 2	No	No

Certificate Number: Q64JOXDGAT

Date of Certificate: 3 Oct 2018

★ Star rating: 5



Building Features

1 : AFS - AFS 225 with 10mm EPS	2.7	WNW	Bath	No	No
1 : AFS - AFS 225 with 10mm EPS	3.8	SSW	Bath	Yes	Yes
1 : AFS - AFS 225 with 10mm EPS	10.6	WNW	Entry	No	No
1 : AFS - AFS 225 with 10mm EPS	4.1	NNE	Entry	No	No
1 : AFS - AFS 225 with 10mm EPS	0.9	WNW	Kitchen/Living	No	No
2 : FC Sheet - 90mm FC Sheet with R2.0	5.7	SSW	Kitchen/Living	Yes	Yes
1 : AFS - AFS 225 with 10mm EPS	0.5	ESE	Kitchen/Living	No	No
1 : AFS - AFS 225 with 10mm EPS	0.8	SSW	Kitchen/Living	No	No
2 : FC Sheet - 90mm FC Sheet with R2.0	9.2	ESE	Kitchen/Living	No	No
1 : AFS - AFS 225 with 10mm EPS	1.2	NNE	Kitchen/Living	No	No
1 : AFS - AFS 225 with 10mm EPS	1	ESE	Kitchen/Living	Yes	No
1 : AFS - AFS 225 with 10mm EPS	24	NNE	Kitchen/Living	No	No
2 : FC Sheet - 90mm FC Sheet with R2.0	3.5	ESE	Ensuite	Yes	Yes

Internal wall type

Туре	Area (m ²)	Insulation
1 : FR5 - Internal Plasterboard Stud Wall	65.1	

Location	Construction	Area (m ²)	Sub floor ventilation	Added insulation	Covering
Bedroom 1	SuspSlab : 175mm: 175mm concrete slab	15.4	Enclosed	0.0	Carpet
Bedroom 2	SuspSlab : 175mm: 175mm concrete slab	10.4	Enclosed	0.0	Carpet
Bath	SuspSlab : 175mm: 175mm concrete slab	3.3	Enclosed	0.0	Tiles
Entry	SuspSlab : 175mm: 175mm concrete slab	6.6	Enclosed	0.0	Tiles
Kitchen/Living	SuspSlab : 175mm: 175mm concrete slab	36.2	Enclosed	0.0	Tiles
Ensuite	SuspSlab : 175mm: 175mm concrete slab	3.5	Enclosed	0.0	Tiles

Ceiling type			
Location	Material	Added insulation	Roof space above

Certificate Number: Q64JOXDGAT

Date of Certificate: 3 Oct 2018

 \star Star rating: 5



Building Features

Ceiling penet	rations				
Location	Number	Туре	Width (mm)	Length (mm)	Seal/ unsealed
Ceiling fans					
Location	Number	Diameter (mm)			
Roof type					
Material				Added insula	ation Roof colour
Slab:Slab - Susp	pended Slab : 1	75mm: 175mm Suspended Slab		0.0	medium

Certificate Number: Q64JOXDGAT

Date of Certificate: 3 Oct 2018

★ Star rating: 5



Additional information

Explanatory notes

About this report

Residential energy ratings address the quality of the building fabric i.e. walls, windows, floors and roof/ceilings. Ratings do not cover the energy or water efficiency of appliances including heating and cooling, hot water, dishwashers, ovens, fridges, TVs etc. or solar panel or water tank requirements. The efficiency or specification of these items is generally covered by other regulations, standards or guidelines.

General Information

A NatHERS House Energy Rating is a comprehensive, dynamic computer modelling evaluation of the floorplans, elevations and specifications to predict an energy load of a home. Not all of us use our homes in the same way, so ratings are generated using standard assumptions. This means homes can be compared across the country.

The actual energy consumption of your home may vary significantly from the predicted energy load figures in this report depending on issues such as the size of your household and your personal preferences, e.g. in terms of heating or cooling.

While the figures are an indicative guide to energy use, they can be used as a reliable guide for comparative purposes between different house designs and for demonstrating that the design meets the required regulatory compliance.

Homes that are energy efficient use less energy, are warmer in winter, cooler in summer and cost less to run. The higher the star rating the more energy efficient.

This NatHERS House Energy Rating report was carefully prepared by your assessor on the basis of comprehensive modelling using standard procedures to rate your home using an underlying engine developed by the Australian Commonwealth Scientific and Industrial Research Organisation (CSIRO).

All information relating to energy loads presented in this report is based on a range of standard assumptions in order to allow for comparisons with reports prepared for other homes and to demonstrate minimum regulatory compliance. The standard assumptions include figures for occupancy, indoor air temperature and are based on a unique climate file for your region.

Accredited Assessors

To ensure you get a high-quality, professional NatHERS House Energy Rating report, you should always use an accredited assessor, accredited assessors are members of a professional body called an Assessor Accrediting Organisation (AAO).

AAOs have specific quality assurance processes in place and continuing professional development requirements to maintain a high and consistent standard of assessments across the country. Non-accredited assessors do not have this level of quality assurance or any on-going training requirements.

If you have any questions or concerns about this report, please direct them to your assessor in the first instance.

If your assessor is unable to address your questions or concerns, please contact their AAO listed under 'assessor details'. You can also find a range of information about accredited assessors on the AAO websites.

Disclaimer

The energy values quoted are for comparison purposes only; they are not a prediction of actual energy use. This rating only applies to the floor plan, construction details, orientation and climate as submitted and included in the attached drawing set that bears a stamp with the same number as this certificate. Changes to any of these details could affect the rating.

Contact

For more information on the Nationwide House Energy Rating Scheme (NatHERS), visit www.nathers.gov.au For more information on energy efficient design and insulation visit www.yourhome.gov.au