
## WESTFIELD WARRINGAH **STAGE 2D DEVELOPMENT APPLICATION**



SHEET NO.	SHEET NAME	SCALE	CU
01.0010	COVER SHEET	NTS	
01.0011	SITE ANALYSIS	NTS	
01.0012	SITE PLAN – GROUND LEVEL	1:700	
01.0013	SITE PLAN - LEVEL 01	1:700	
01.0014	SITE PLAN - LEVEL 02	1:700	
01.0015	GFA PLAN	1:500	
01.0411	EXISTING PLAN - GROUND LEVEL	1:200	
01.0412	EXISTING PLAN - LEVEL 01	1:200	
01.0413	EXISTING PLAN - LEVEL 02	1:200	
01.0414	EXISTING PLAN - ROOF	1:200	
01.0511	DEMOLITION PLAN - GROUND LEVEL	1:200	
01.0512	DEMOLITION PLAN - LEVEL 01	1:200	
01.0513	DEMOLITION PLAN - LEVEL 02	1:200	
01.0514	DEMOLITION PLAN - ROOF	1:200	
01.0811	PROPOSED PLAN – GROUND LEVEL	1:200	
01.0812	PROPOSED PLAN - LEVEL 01	1:200	
01.0813	PROPOSED PLAN - LEVEL 02	1:200	
01.0814	PROPOSED PLAN - ROOF	1:200	
01.2010	NORTH ELEVATION	1:100	
01.2011	EAST ELEVATION	1:100	
01.2012	SOUTH ELEVATION	1:100	
01.2013	WEST ELEVATION	1:100	
01.2510	SECTIONS - EAST	1:100	
01.2511	SECTIONS - WEST	1:100	
01.2550	DETAIL – NEW BRIDGE LINK	1:50	
01.3010	3D PERSPECTIVES	NTS	
01.4010	SHADOW DIAGRAMS – SUMMER	1:500	
01.4011	SHADOW DIAGRAMS – WINTER	1:500	
01.5010	DCP OVERLAY	1:700	
01.5011	DCP – HEIGHT PROVISIONS DIAGRAM	NTS	



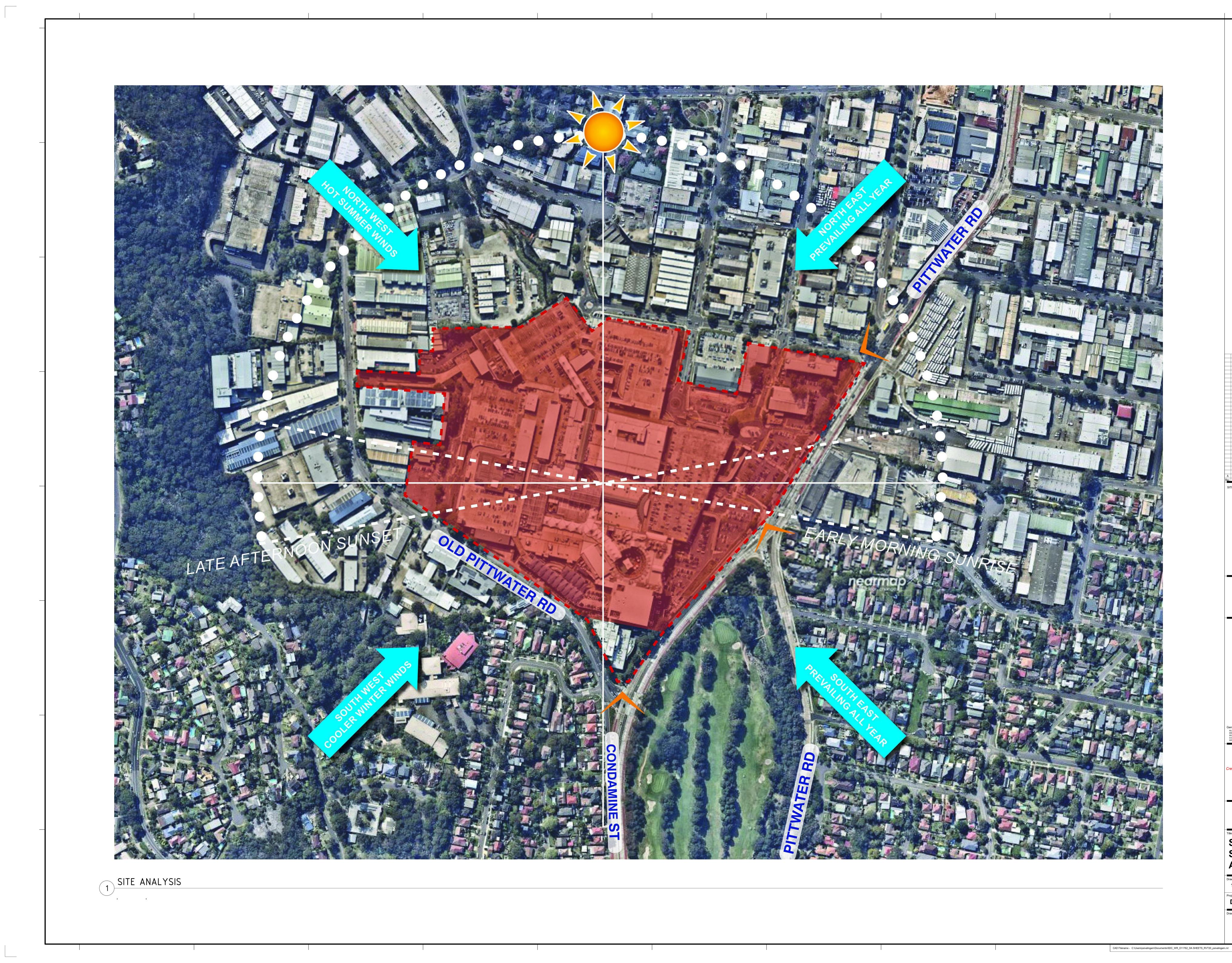
## 


INT REVISION
A
А
А
А
A
А
А
А
А
А
А
Α
А
А
A
А
А
А
А
А
А
А
А
А
А
А
А
А
A A
A

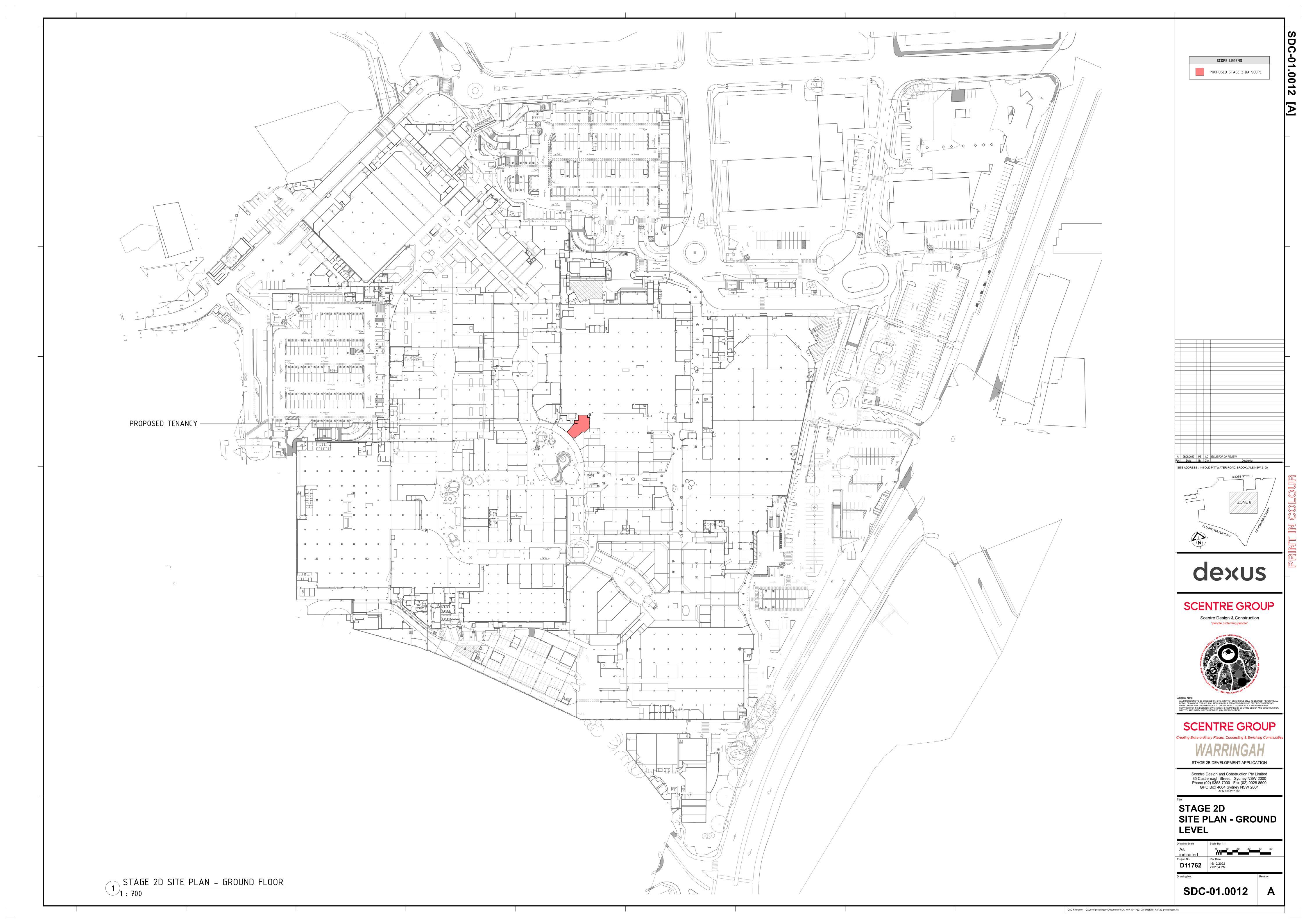
Revision

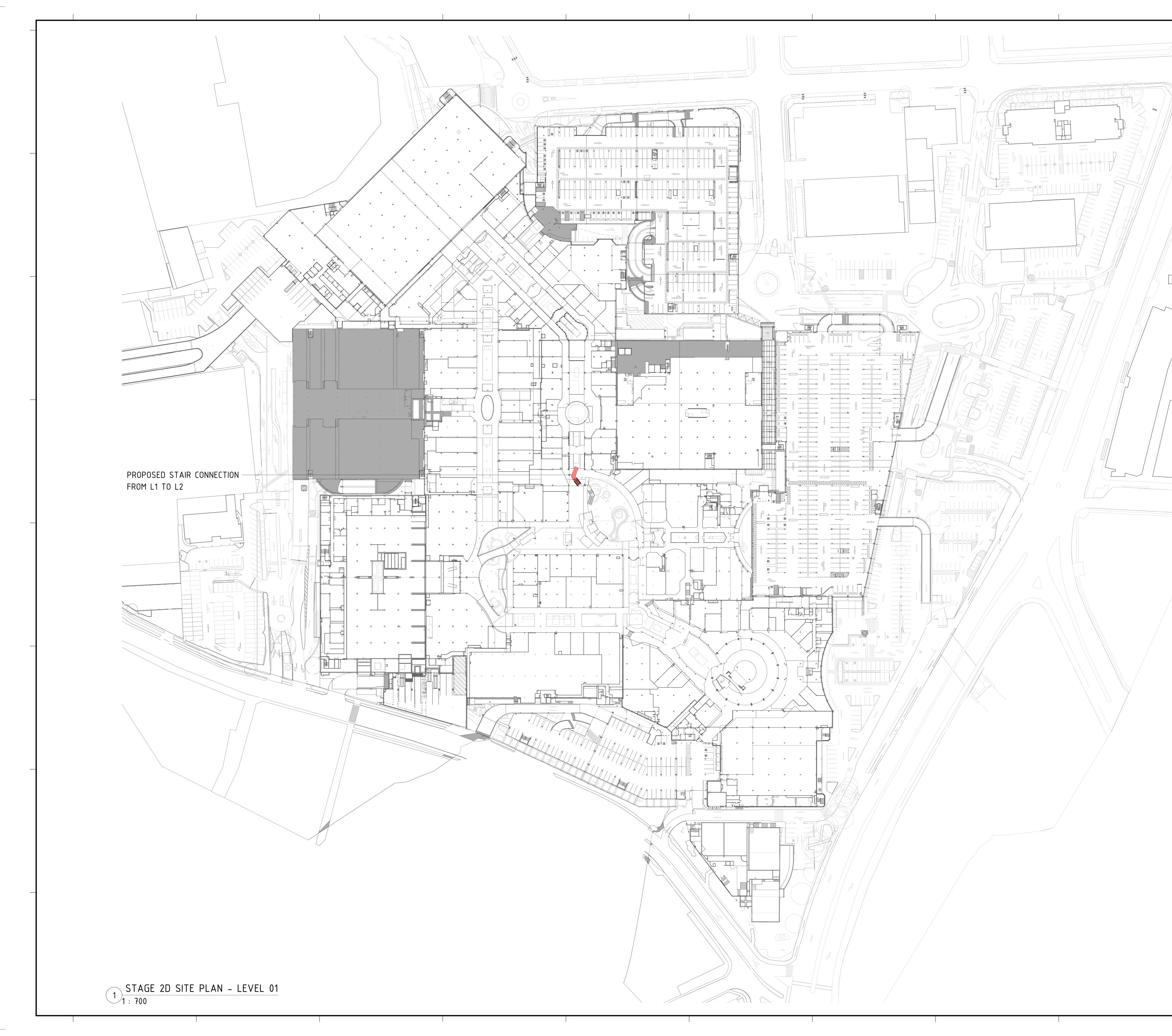
Α

Drawing No.



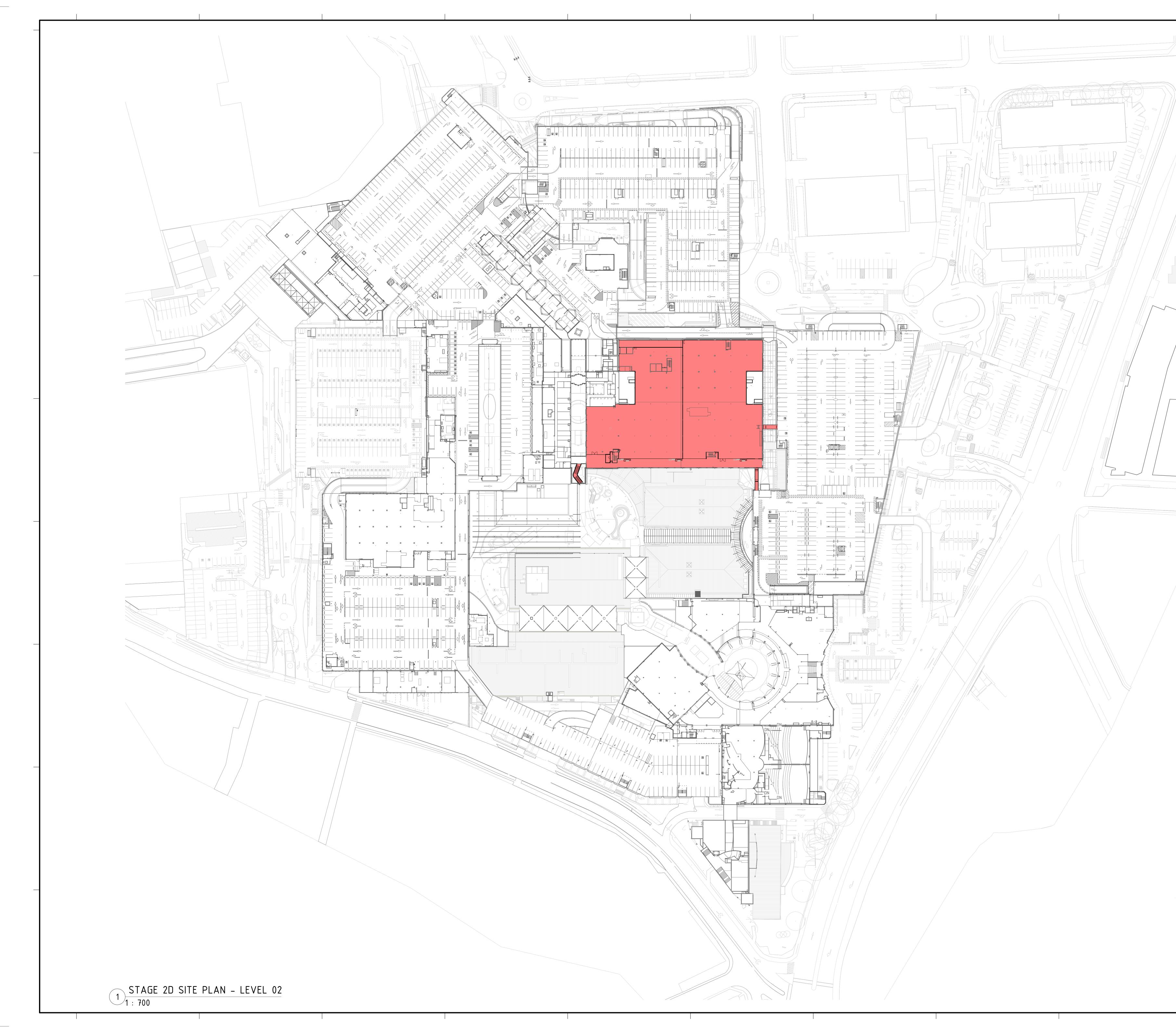


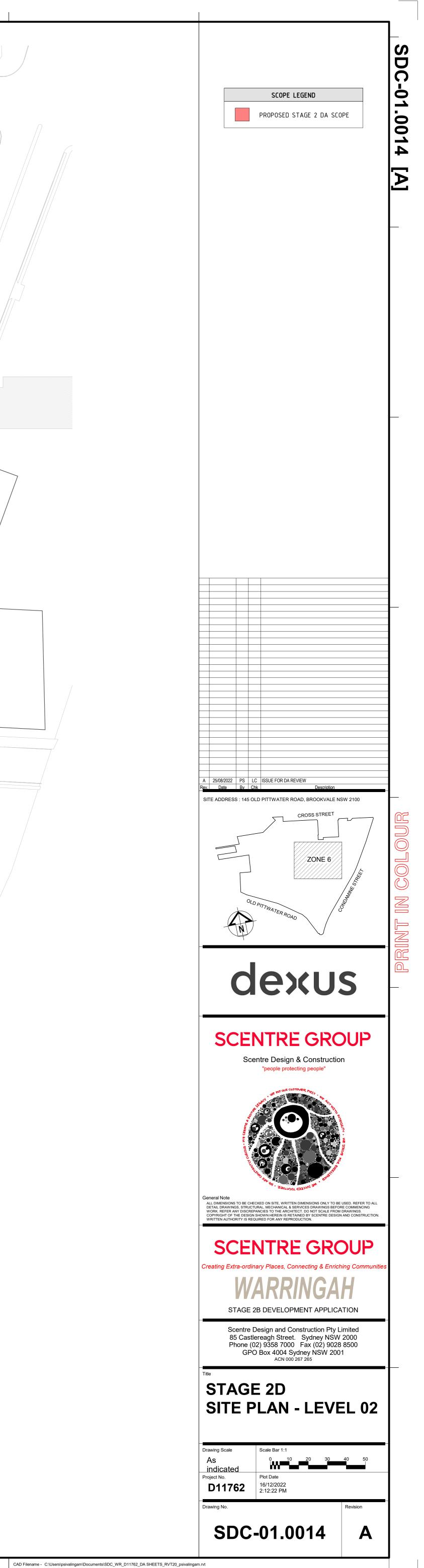




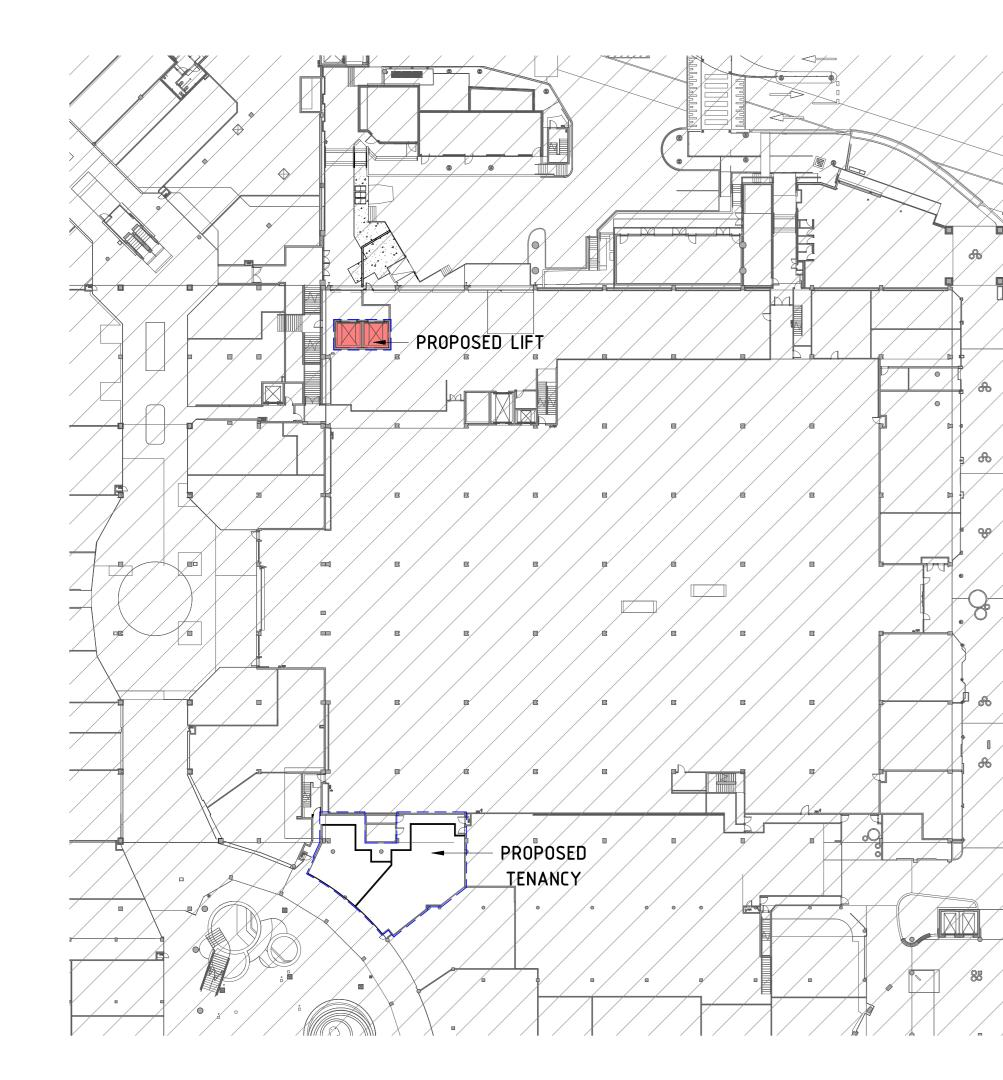
SCOPE LEGEND 0 **\_\_** PROPOSED STAGE 2 DA SCOPE 00 \_\_\_\_\_ \_\_\_\_\_ \_\_\_\_\_ \_\_\_\_\_ \_\_\_\_\_ 
 A
 25/08/2022
 PS
 LC
 ISSUE FOR DA REVIEW

 Rev.
 Date
 By
 Chk
 SITE ADDRESS : 145 OLD PITTWATER ROAD, BROOKVALE NSW 2100 CROSS STREET ZÓNE 6 dexus **SCENTRE GROUP** Scentre Design & Construction "people protecting people" General Note ALL DIMENSIONS TO BE CHECKED ON SITE, WRITTEN DIMENSIONS ONLY TO BE USED. REFER TO ALL DETAIL DRAWINGS, STRUCTURAL, MECHANICAL & SERVICES DRAWINGS BEFORE COMMENCING WORK, REFER ANY DISCREPANCIES TO THE ARCHITECT. DO NOT SCALE FROM DRAWINGS. COPYRIGHT OF THE DESIGN SHOWN HEREIN IS RETAINED BY SCENTRE DESIGN AND CONSTRUCTION WRITTEN AUTHORITY IS REQUIRED FOR ANY REPRODUCTION. General Note SCENTRE GROUP Creating Extra-ordinary Places, Connecting & Enriching Communit WARRINGAH STAGE 2B DEVELOPMENT APPLICATION Scentre Design and Construction Pty Limited 85 Castlereagh Street. Sydney NSW 2000 Phone (02) 9358 7000 Fax (02) 9028 8500 GPO Box 4004 Sydney NSW 2001 ACN 000 267 265 Drawing Scale Scale Bar 1:1 As indicated Project No. Plot Date D11762 16/12/2022 2:06:47 PM Revision rawing No. SDC-01.0013 Α CAD Filename - C:\Users\psivalingam\Documents\SDC\_WR\_D11762\_DA SHEETS\_RVT20\_psivalingam.rvt

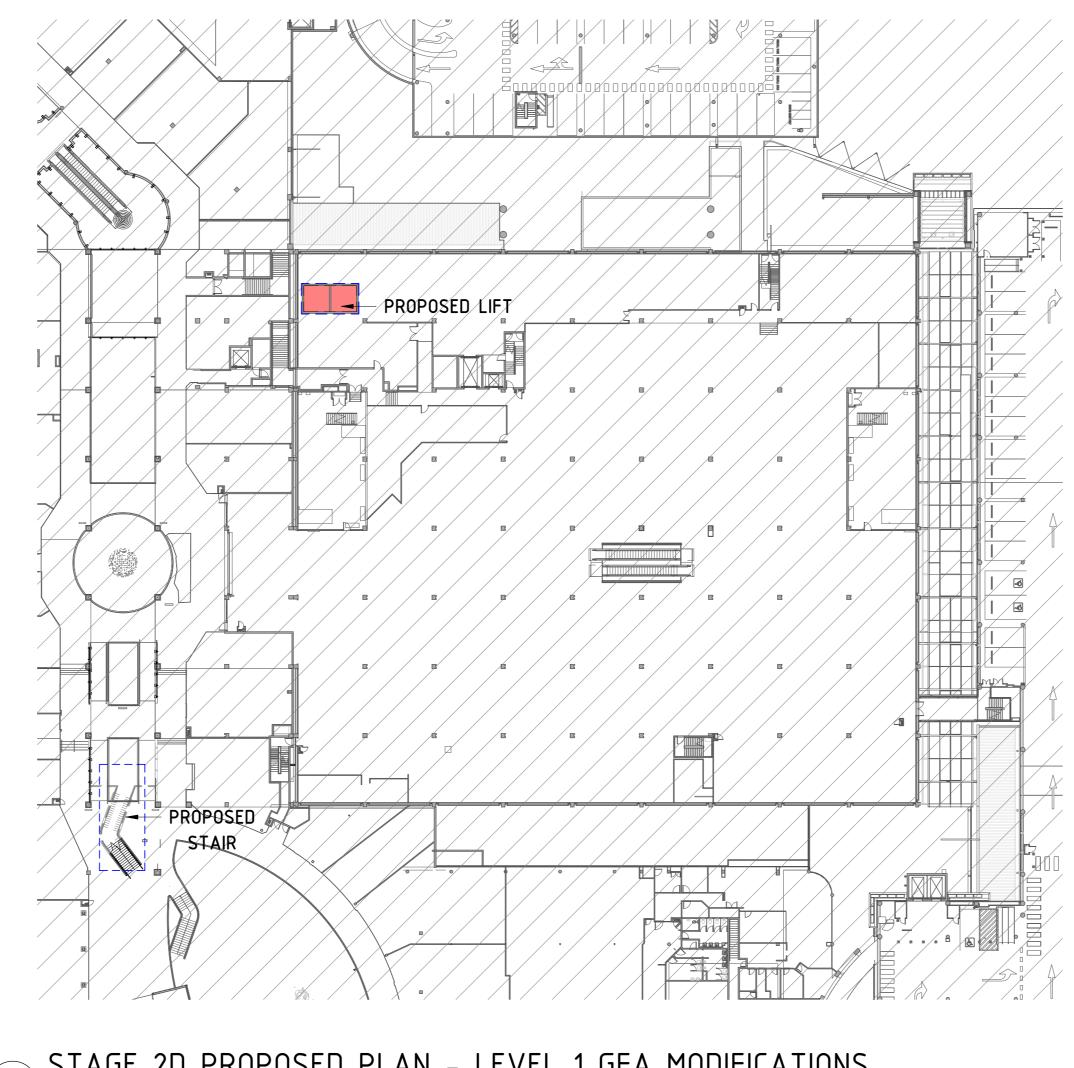




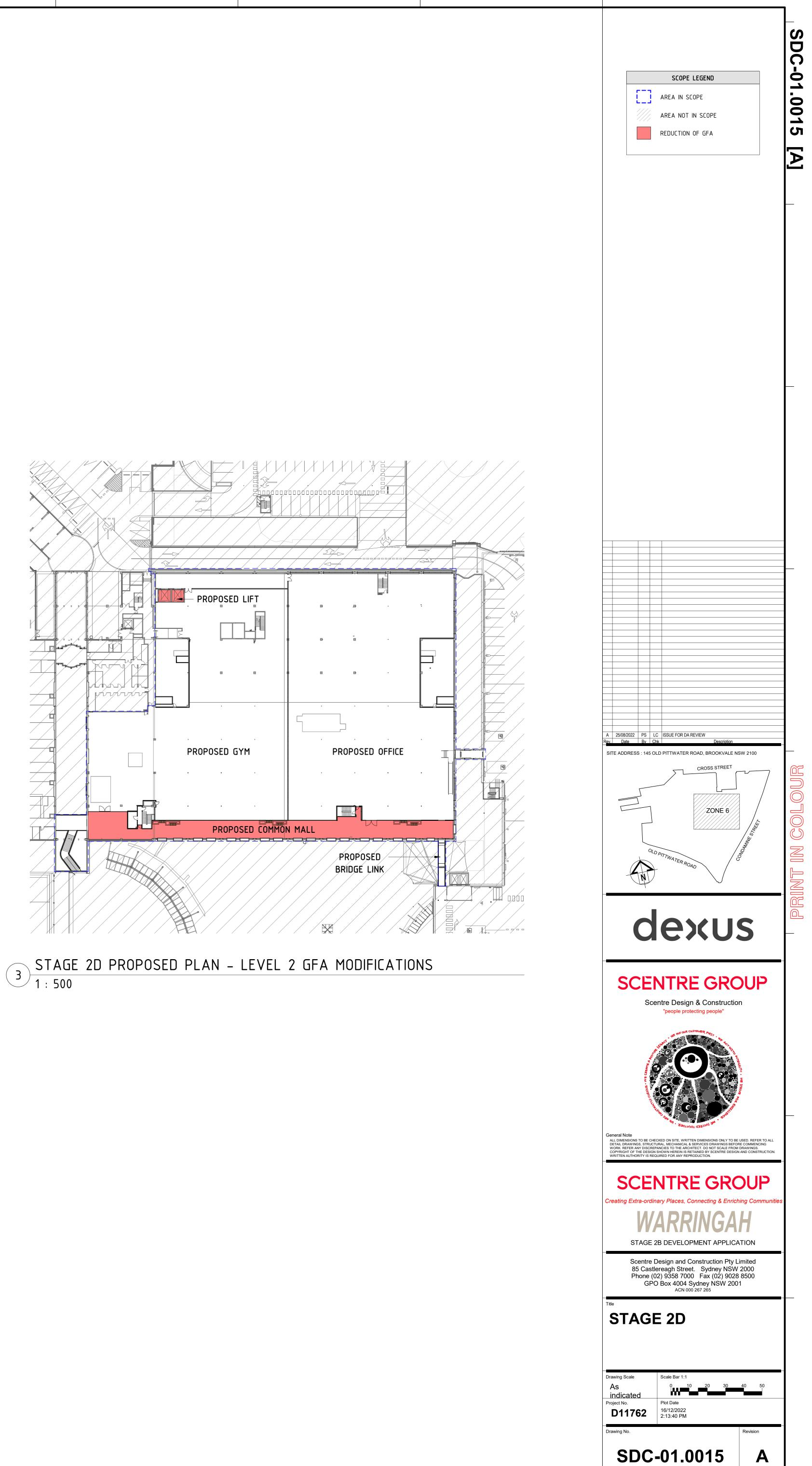
STAGE 2D GFA MODIFICATIONS										
LEVEL	LOST AREA	GAINED AREA	TOTAL INCREMENTAL							
GROUND	-24.15 m <sup>2</sup>	0	-24.15 m <sup>2</sup>							
LEVEL 1	-24.15 m <sup>2</sup>	0	-24.15 m <sup>2</sup>							
LEVEL 2	-541.76 m <sup>2</sup>	0	-541.76 m <sup>2</sup>							
TOTAL	-590.06 m <sup>2</sup>	0	-590.06 m <sup>2</sup>							

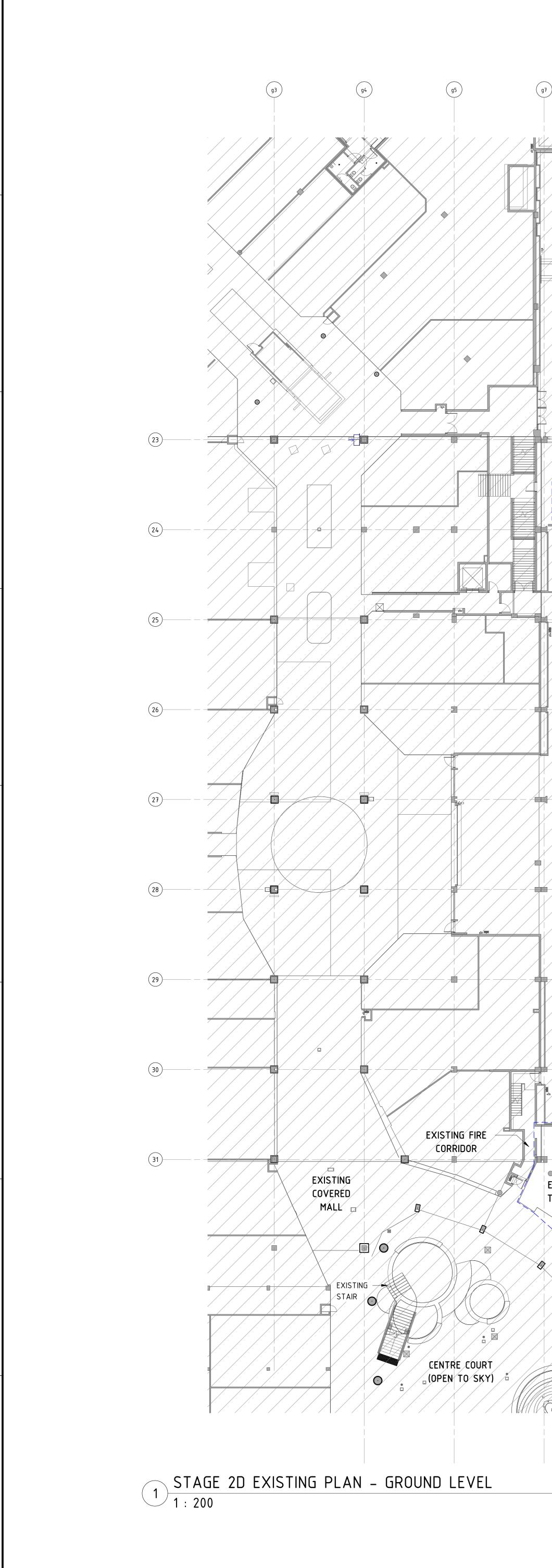


 $\begin{array}{c} \hline 2 \\ \hline 1:500 \end{array} \hspace{1.5cm} \text{STAGE 2D PROPOSED PLAN - GROUND LEVEL GFA MODIFICATIONS} \end{array}$ 

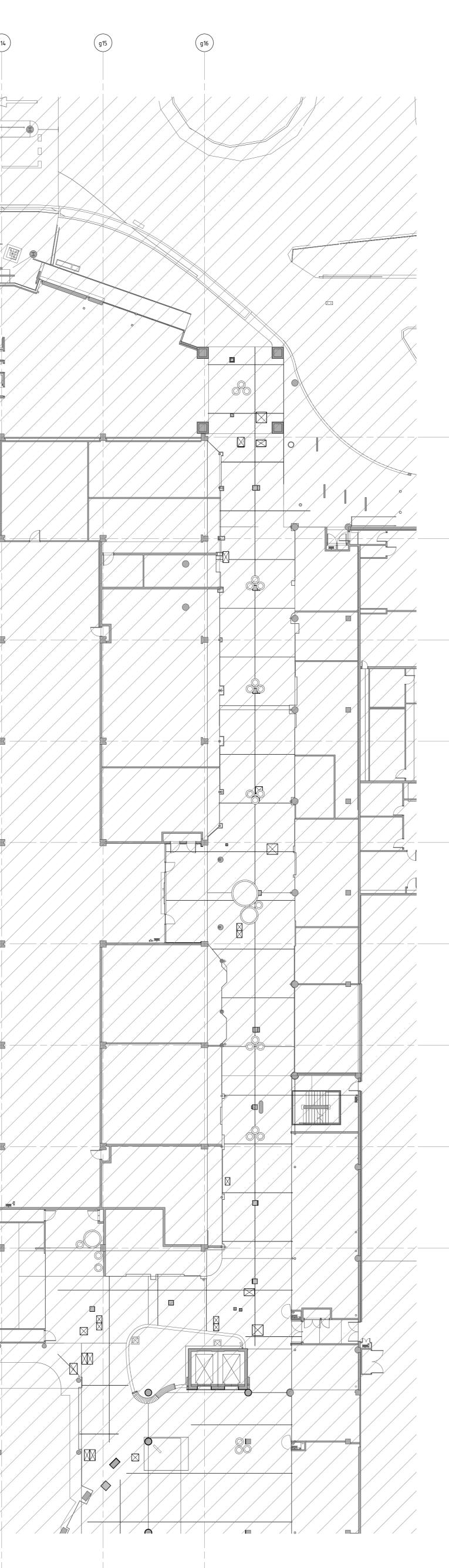


 $\underbrace{1}_{1:500} STAGE 2D PROPOSED PLAN - LEVEL 1 GFA MODIFICATIONS$ 



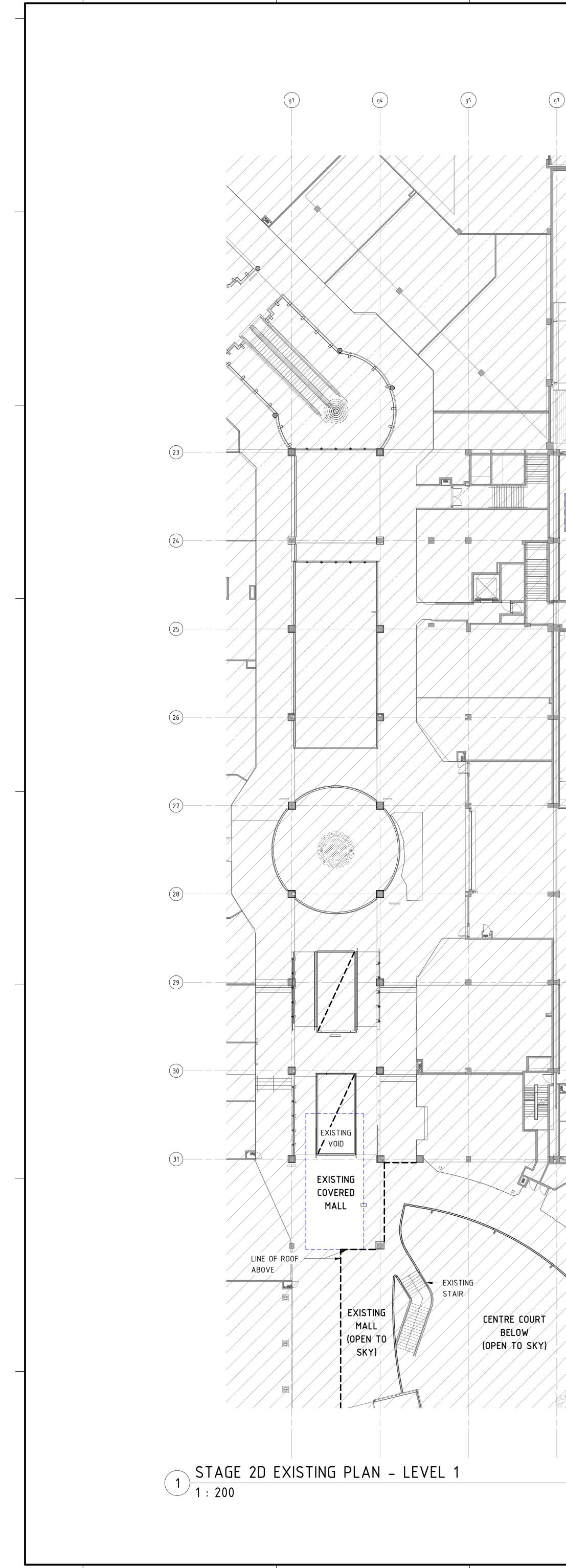


)			( 9)	g10	(g11)	(g12)	(g13)	(g14)	g15
					V				
									°
		LIFT APROVED BY CDC							
					EXISTING DAVID JO TENANCY	NES			
		EX. PLANT/SERVICE	S						
EXISTING ENANCY		EXISTING MALL SPACE			EXISTING TENANCY				
EXISTIN COVERE	G D	EXIS	TING						
MALL		TENA			AREA NOT IN SCOPE OF WORK				

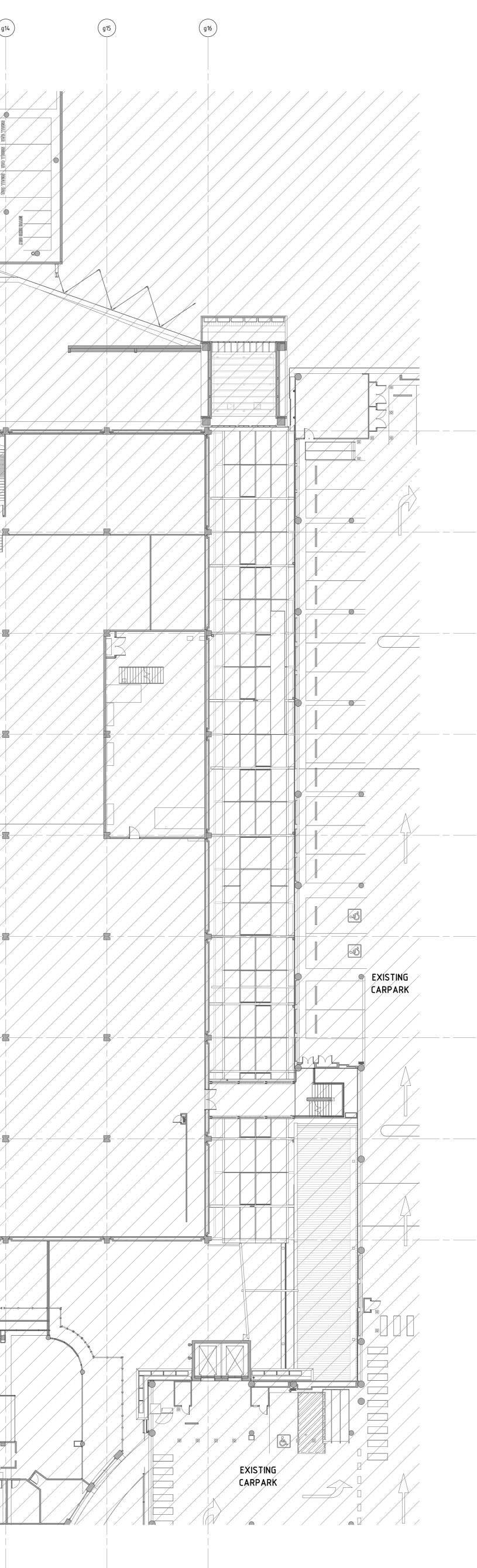


SCOPE LEGEND 0 AREA IN SCOPE 041 AREA NOT IN SCOPE 
 Image: set of the set of th 
 A
 25/08/2022
 PS
 LC
 ISSUE FOR DA REVIEW

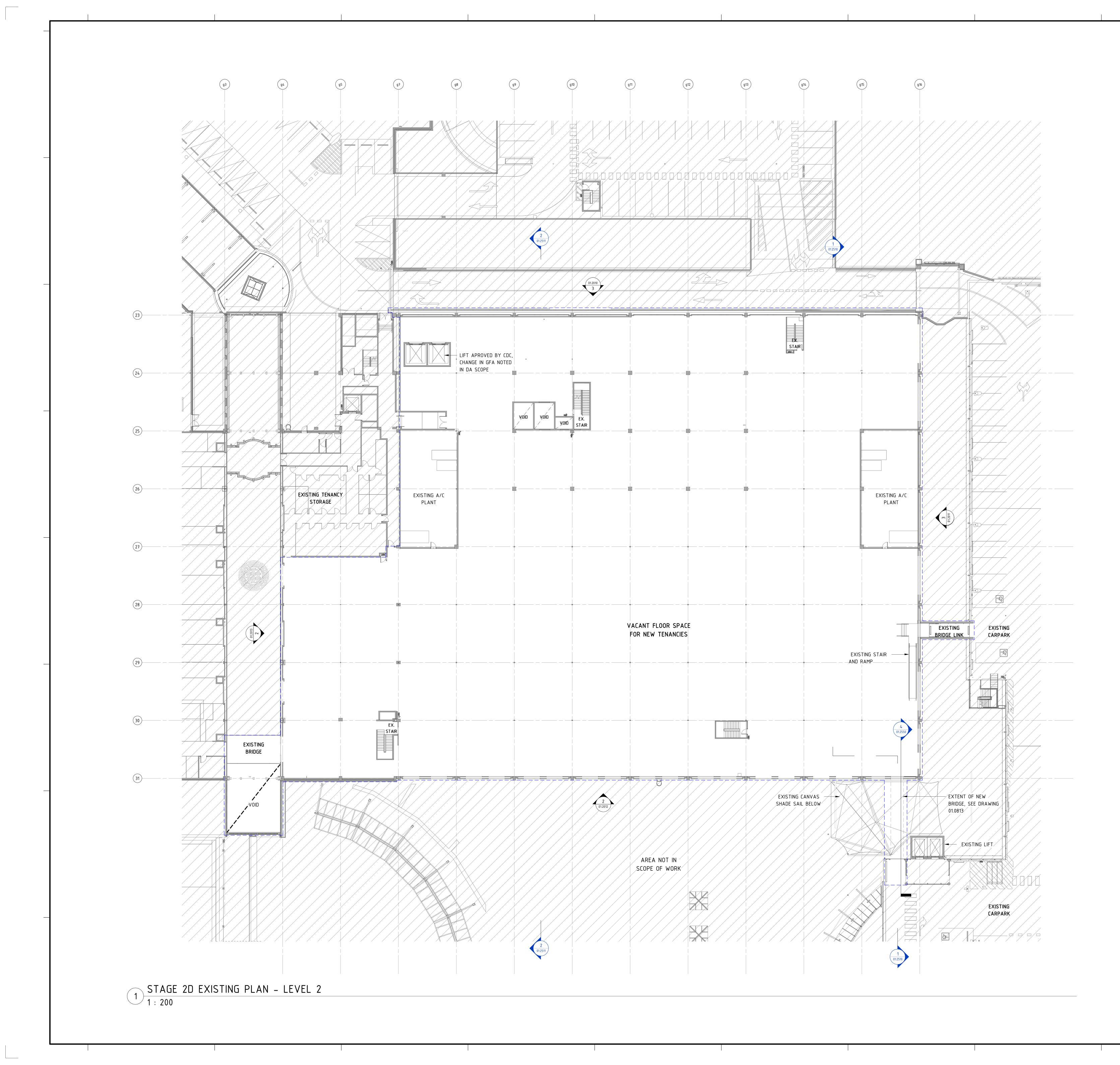
 Rev.
 Date
 By
 Chk
 SITE ADDRESS : 145 OLD PITTWATER ROAD, BROOKVALE NSW 2100 CROSS STREET ZONE 6 \_\_\_\_\_\_ dexus SCENTRE GROUP Scentre Design & Construction
"people protecting people" General Note ALL DIMENSIONS TO BE CHECKED ON SITE, WRITTEN DIMENSIONS ONLY TO BE USED. REFER TO ALL DETAIL DRAWINGS, STRUCTURAL, MECHANICAL & SERVICES DRAWINGS BEFORE COMMENCING WORK. REFER ANY DISCREPANCIES TO THE ARCHITECT. DO NOT SCALE FROM DRAWINGS. COPYRIGHT OF THE DESIGN SHOWN HEREIN IS RETAINED BY SCENTRE DESIGN AND CONSTRUCTION WRITTEN AUTHORITY IS REQUIRED FOR ANY REPRODUCTION. SCENTRE GROUP Creating Extra-ordinary Places, Connecting & Enriching Communitie WARRINGAH STAGE 2B DEVELOPMENT APPLICATION Scentre Design and Construction Pty Limited 85 Castlereagh Street. Sydney NSW 2000 Phone (02) 9358 7000 Fax (02) 9028 8500 GPO Box 4004 Sydney NSW 2001 ACN 000 267 265 STAGE 2D **EXISTING PLAN -GROUND FLOOR** Drawing Scale Scale Bar 1:1 As indicated Project No. Plot Date **D11762** 16/12/2022 2:14:05 PM rawing No. Revision SDC-01.0411 Α CAD Filename - C:\Users\psivalingam\Documents\SDC\_WR\_D11762\_DA SHEETS\_RVT20\_psivalingam.rvt



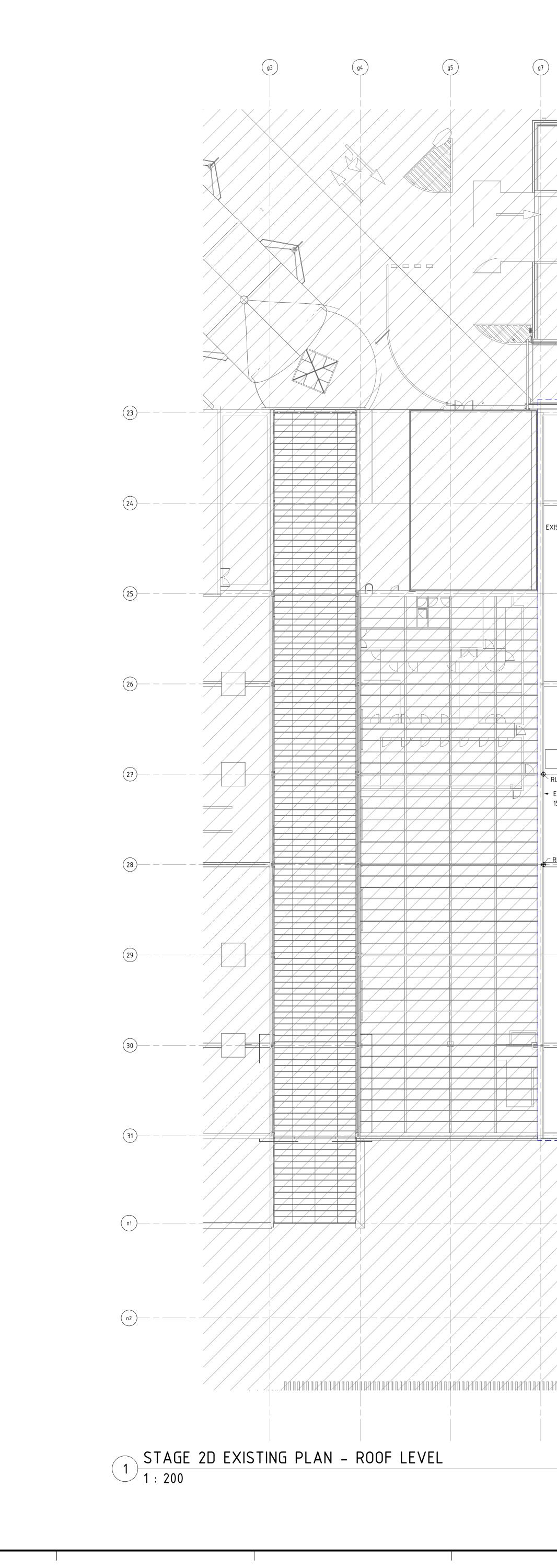
	9) (g1		(g11) (g		13) g14
LIFT APROVED BY CDC, CHANGE IN GFA NOTED IN DA SCOPE					
			EXISTING DAVID JONE TENANCY	S	
		T	AREA NOT IN SCOPE OF WORK		
		· / / / / /		<b>* /                                   </b>	



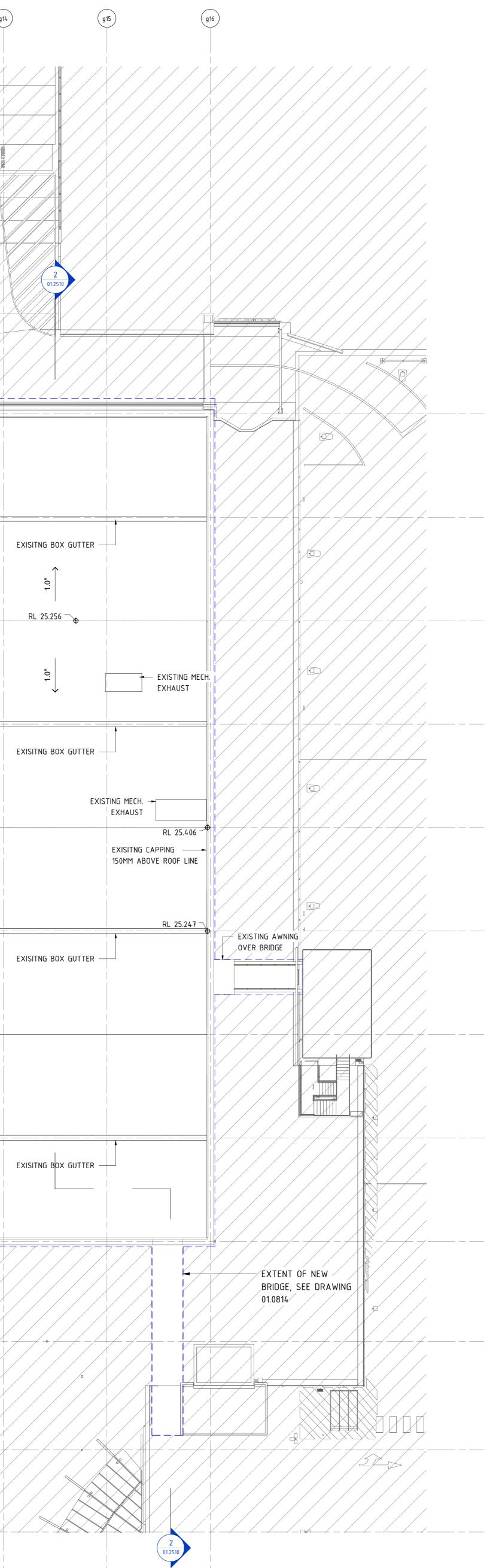
	SCOPE LEGEND         AREA IN SCOPE         Image: Area not in scope	SDC-01.0412 [A]
	A 2508/2022 PS LC ISSUE FOR DA REVIEW Rev. Date BV Chk Description SITE ADDRESS : 145 OLD PITTWATER ROAD, BROOKVALE NSW 2100 CROSS STREET JOINTINA TER ROAD, BROOKVALE NSW 2100	PRINT IN COLOUR
	<section-header><section-header><section-header><text><text><image/><image/><text></text></text></text></section-header></section-header></section-header>	
CAD Filename - C:\Users\psivalingam\Documents\SDC_WR_D11762_DA SHEETS_RVT20_psivalingam	Waresult   State 2B DEVELOPMENT APPLICATION   Scentre Design and Construction Pty Limited   & Castlereagh Street.   Sydney NSW 2000   Phone (02) 9358 7000   Fax (02) 9028 8500   GP Davidous Yang No.   Traving No.   Revision   Revision   Revision	



	SCOPE LEGEND AREA IN SCOPE AREA NOT IN SCOPE	SDC-01.0413 [A]
	A 25/08/2022 PS LC ISSUE FOR DA REVIEW Rev. Date By Chk Description SITE ADDRESS : 145 OLD PITTWATER ROAD, BROOKVALE NSW 2100	
	Contraction of Contra	PRINT IN COLOUR
	<image/> <section-header><section-header><text><text><text><text><text></text></text></text></text></text></section-header></section-header>	
CAD Filename - C:\Users\psivalingam\Documents\SDC_WR_D11762_DA SHEETS_RVT20_psivalingam	85 Castlereagh Street.       Sydney NSW 2000         Phone (02) 9358 7000       Fax (02) 9028 8500         GPO Box 4004 Sydney NSW 2001       ACN 000 267 265         Title       STAGE 2D         STAGE 2D       EXISTING PLAN -         LEVEL 02       Drawing Scale         Project No.       Plot Date         16/12/2022       2:14:57 PM         Drawing No.       Revision	

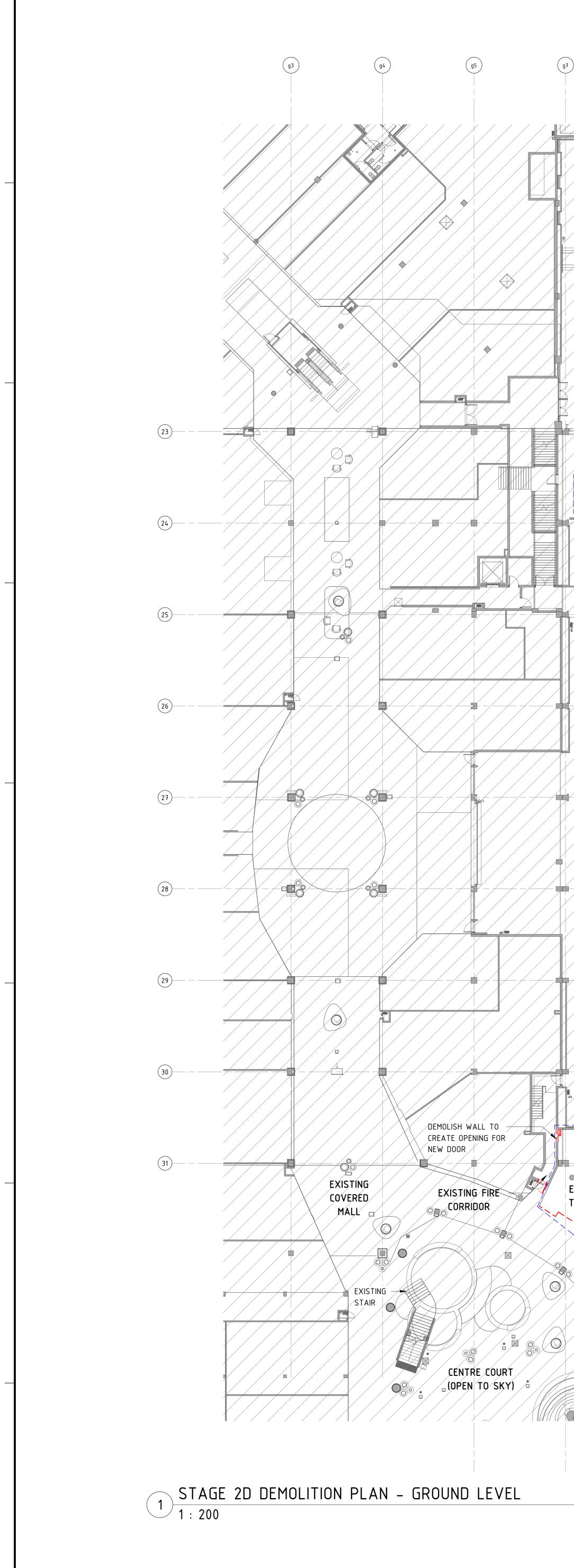


		19) (g	10) (g	11) (g	12) (g1	3) (g14)
		1 01.2511				
			EXISTING METAL ROOF	↓ 1.0°		
EXISTING METAL SHEETING	1.0°		EXISTING PLANT ROOM OPEN TO SKY			EXISTING METAL SHEETING
	EXISTING MECH.					
EXISTING EXHAUST			EXISTING METAL ROOF	1.0°		
RL 25.406 EXISITNG CAPPING 150MM ABOVE ROOF LINE				RL 25.256 →		
<u>∕~ RL 25.247</u>			EXISTING METAL ROOF	1.0°		
				RL 25.256 →		
			EXISTING METAL ROOF			
				AREA NOT IN SCOPE OF WORK		
I GATA GATA GATA GATA GATA GATA GATA GAT	141104110410     	1 01.2511				

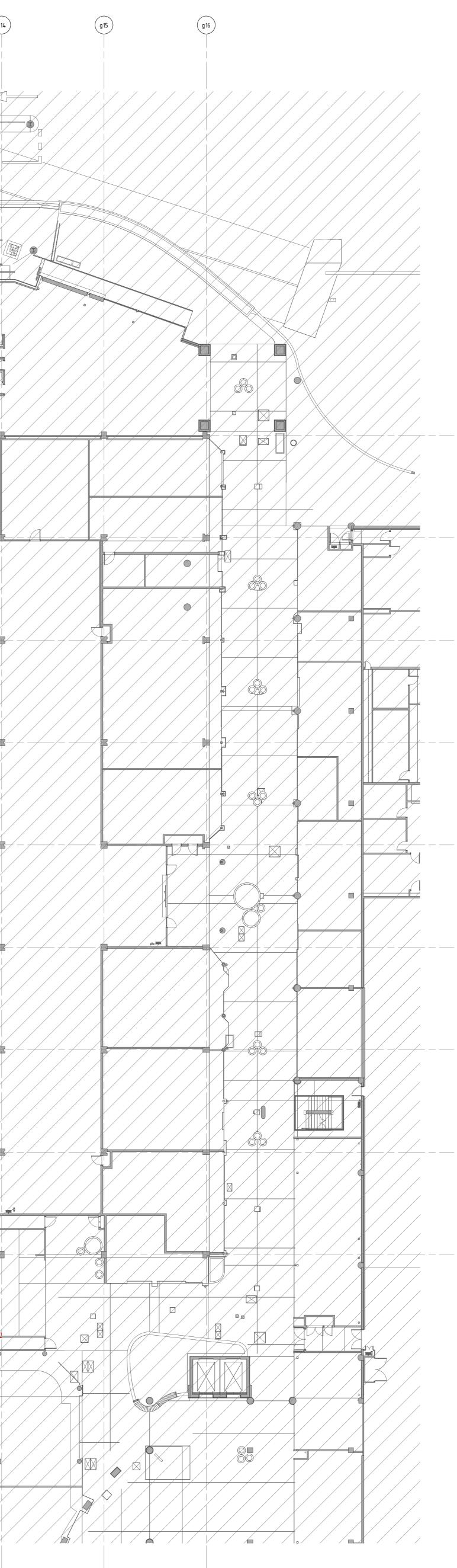



01 SCOPE LEGEND AREA IN SCOPE 041 AREA NOT IN SCOPE 
 A
 25/08/2022
 PS
 LC
 ISSUE FOR DA REVIEW

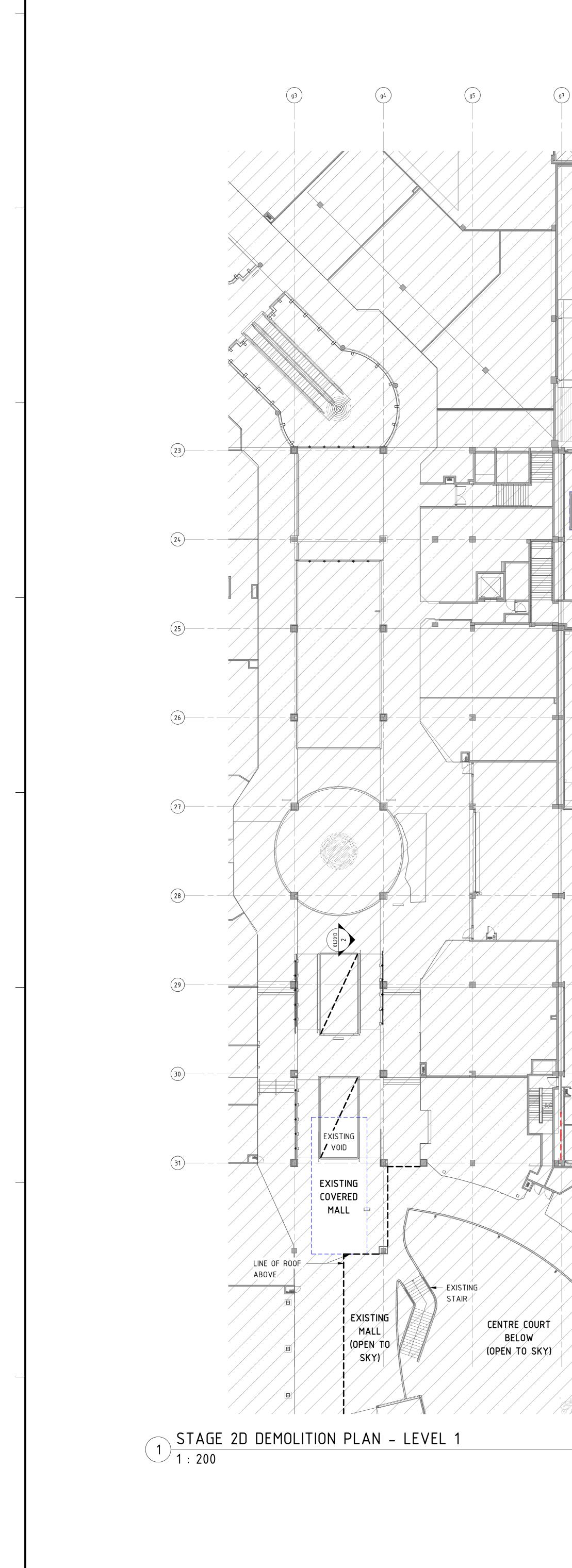
 Rev.
 Date
 By
 Chk
 SITE ADDRESS : 145 OLD PITTWATER ROAD, BROOKVALE NSW 2100 CROSS STREET ZONE 6 dexus SCENTRE GROUP Scentre Design & Construction "people protecting people" General Note ALL DIMENSIONS TO BE CHECKED ON SITE, WRITTEN DIMENSIONS ONLY TO BE USED. REFER TO ALL DETAIL DRAWINGS, STRUCTURAL, MECHANICAL & SERVICES DRAWINGS BEFORE COMMENCING WORK. REFER ANY DISCREPANCIES TO THE ARCHITECT. DO NOT SCALE FROM DRAWINGS. COPYRIGHT OF THE DESIGN SHOWN HEREIN IS RETAINED BY SCENTRE DESIGN AND CONSTRUCTION WRITTEN AUTHORITY IS REQUIRED FOR ANY REPRODUCTION. SCENTRE GROUP Creating Extra-ordinary Places, Connecting & Enriching Communit WARRINGAH STAGE 2B DEVELOPMENT APPLICATION Scentre Design and Construction Pty Limited 85 Castlereagh Street. Sydney NSW 2000 Phone (02) 9358 7000 Fax (02) 9028 8500 GPO Box 4004 Sydney NSW 2001 ACN 000 267 265 STAGE 2D EXISTING PLAN -ROOF Drawing Scale Scale Bar 1:1 As indicated Project No. Plot Date **D11762** 16/12/2022 2:15:19 PM rawing No. Revision SDC-01.0414 Α CAD Filename - C:\Users\psivalingam\Documents\SDC\_WR\_D11762\_DA SHEETS\_RVT20\_psivalingam.rvt



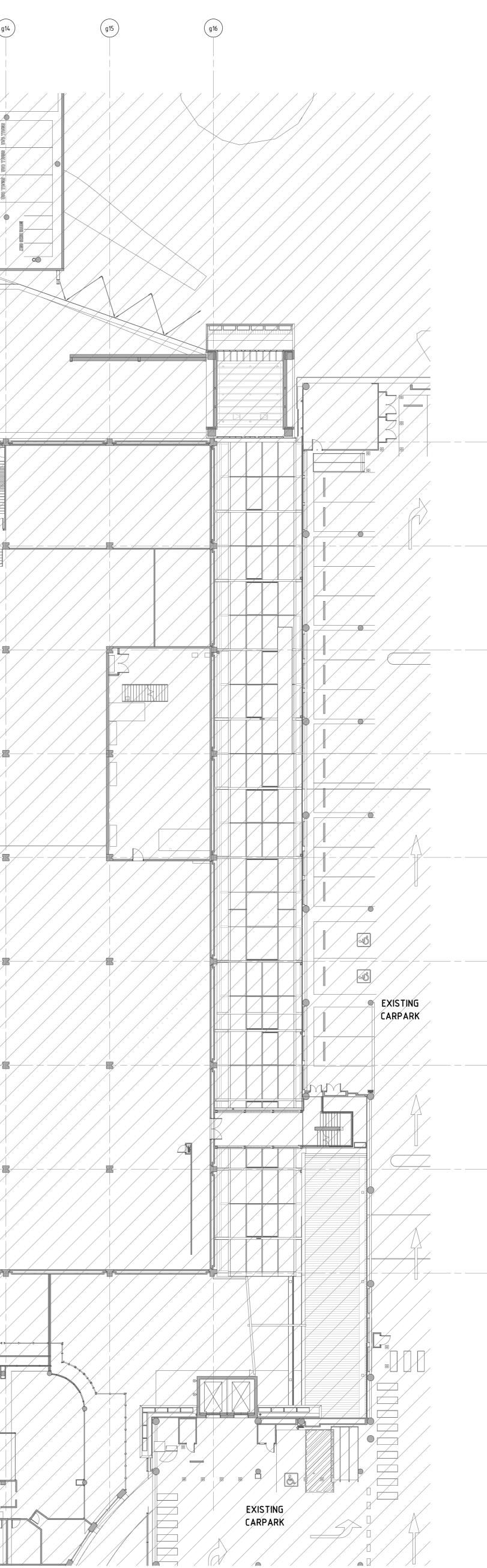
g7)		gg) (g		g11)	g12)	g14) (g	15)
	LIFT APROVED BY CDC, CHANGE IN GFA NOTED IN DA SCOPE						
							1
			E B	EXISTING DAVID JONE TENANCY			
	EX. PLANT/SERVICES	EXISTING FIRE HOS					
EXISTING TENANCY	EXISTING MALL SPACE	TO BE DECOMISSION TENANCY WALL TO B DEMOLISHED EXISTING FLOOR AND FINISHES TO BE DEMO	E CEILING	EXISTING TENANCY			
EXISTING COVERED MALL	EXIST TENAN			AREA NOT IN SCOPE OF WORK			




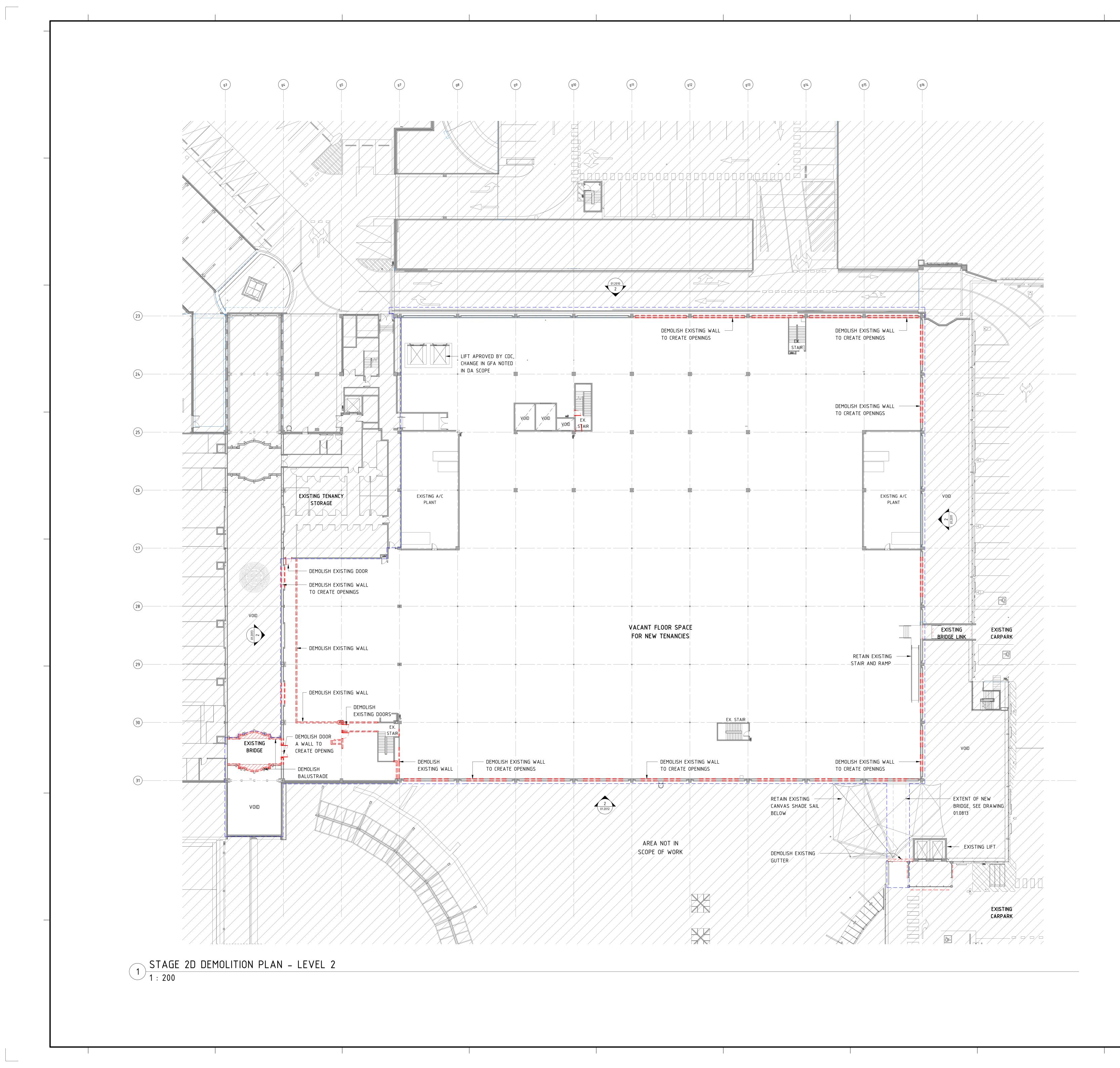





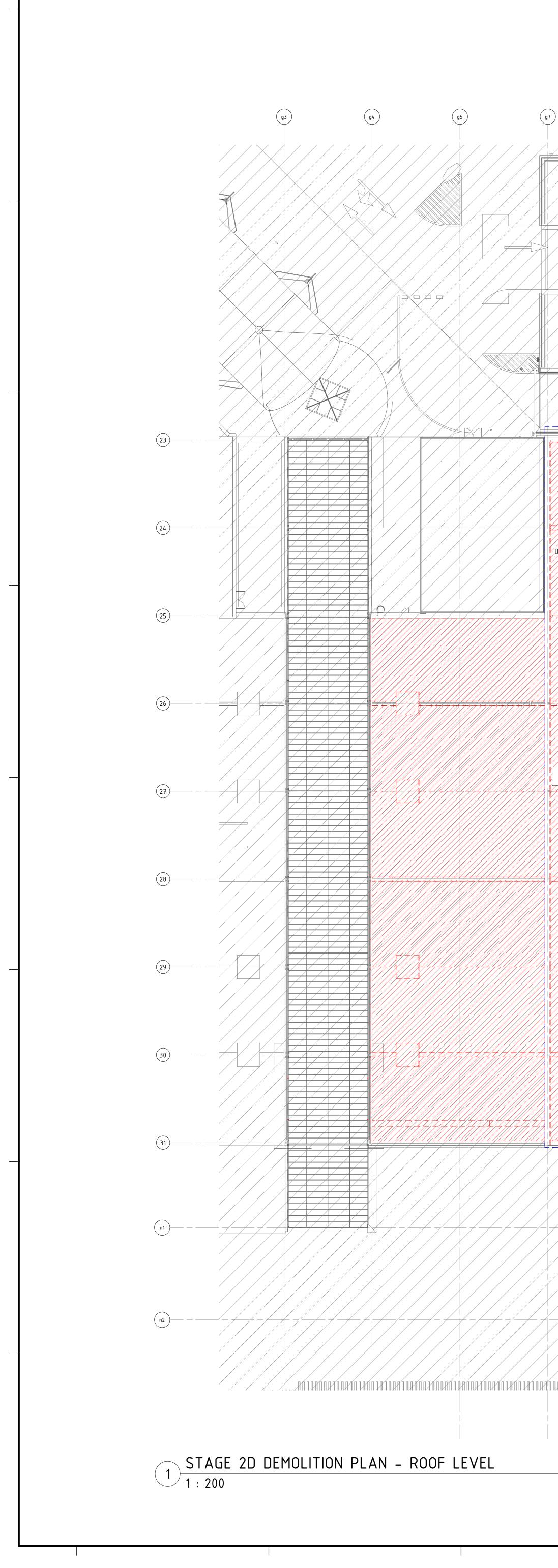
)	gg	a) (g	9) (g1	0) (	g11	g12	(g13)       	
								/
		LIFT APROVED BY CDC, CHANGE IN GFA NOTED IN DA SCOPE						
					EXISTING DAVID JOI TENANCY	VES		
					AREA NOT IN SCOPE OF WORK			



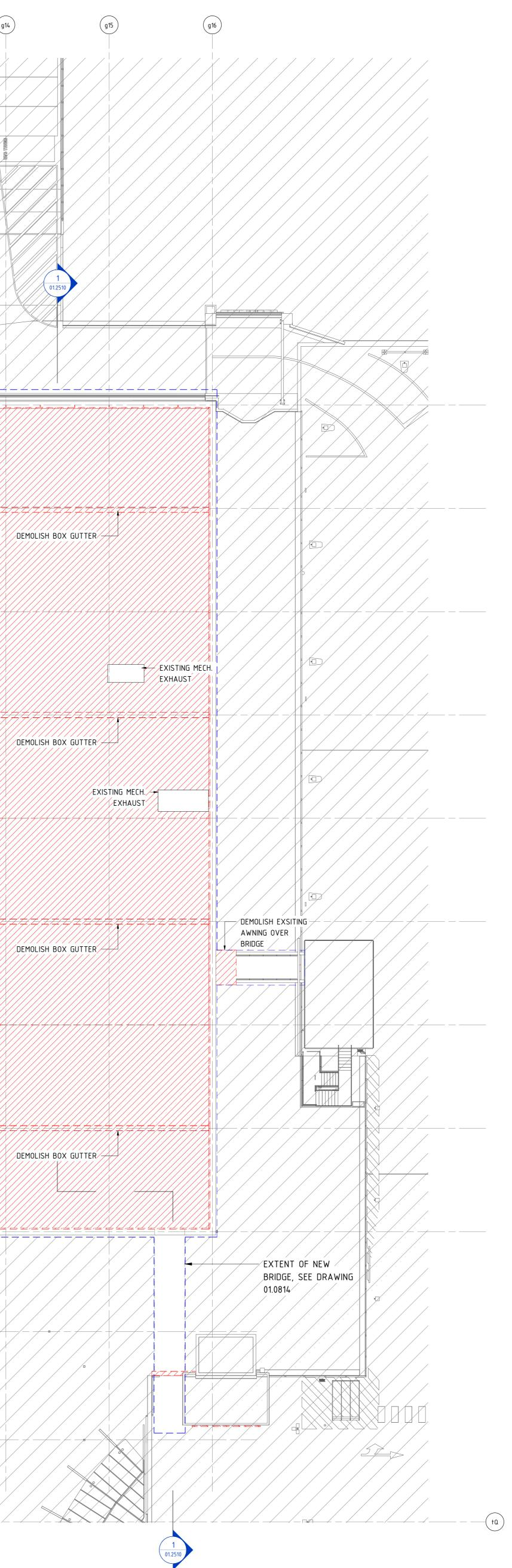





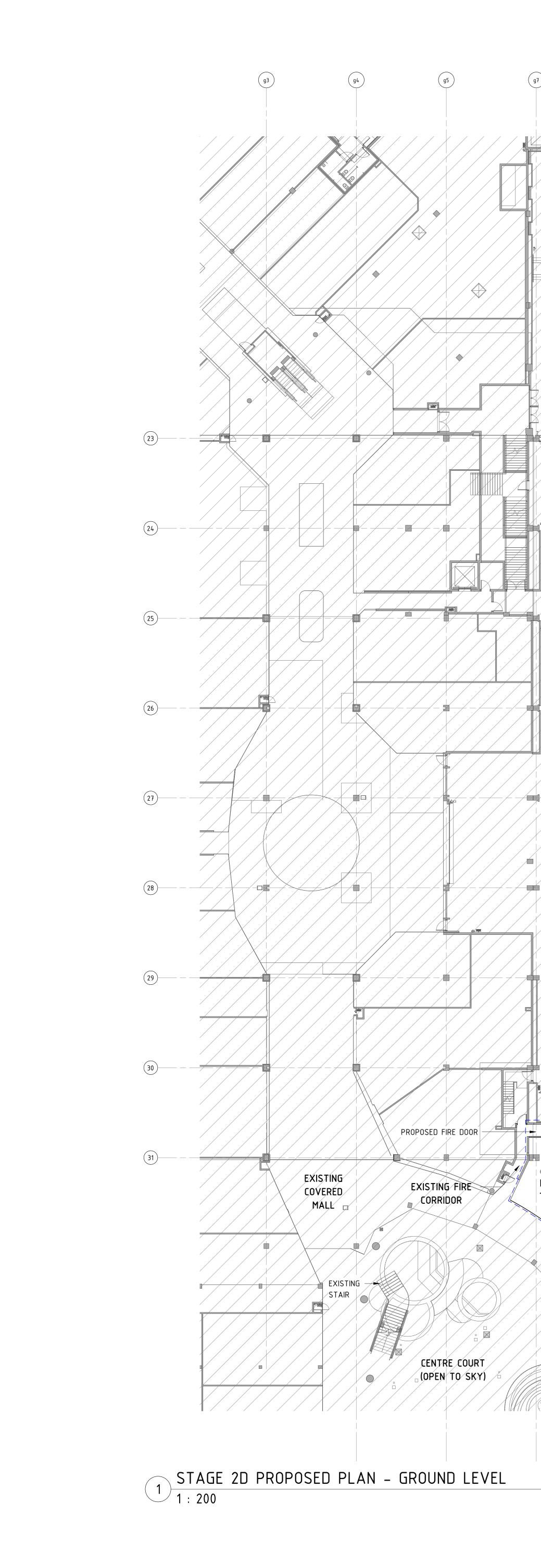




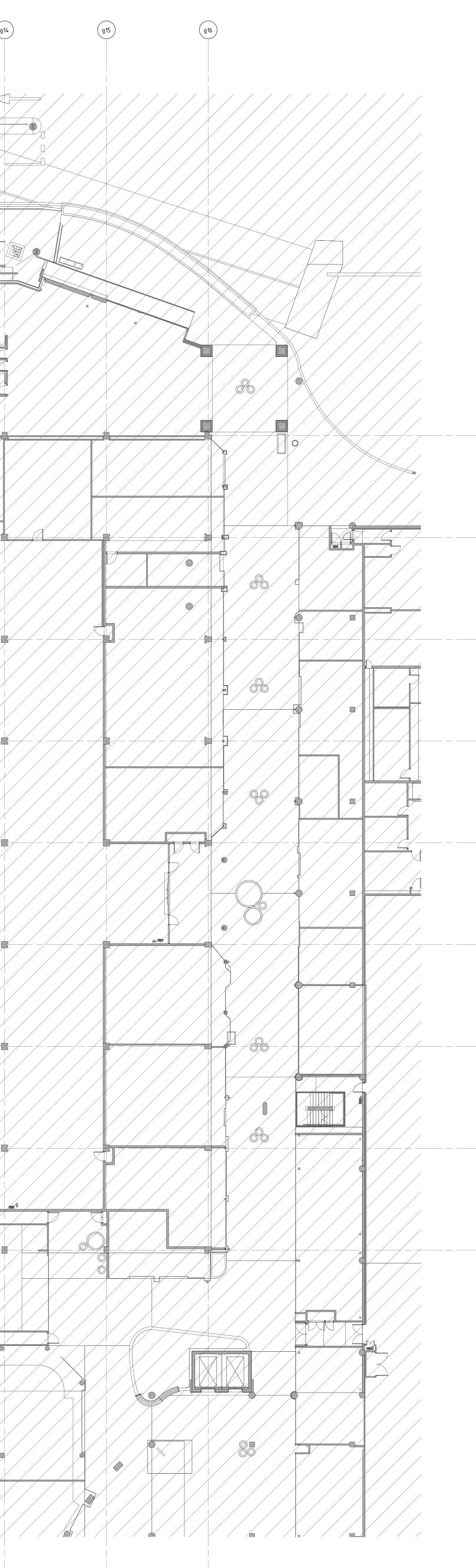
	g8	(ep)	g10	g11	g12	(g13	
			2				
				XISTING ROOF ETING			
DEMOLISH EXIST SHEETIN		BOX GUTTER		PLANT ROOM TO SKY			Demolish existing roof Sheeting
	EXISTING M EXHAUST						
	- EXISTING MECH. EXHAUST			XISTING ROOF			
				XISTING ROOF ETING			
			2 12511				



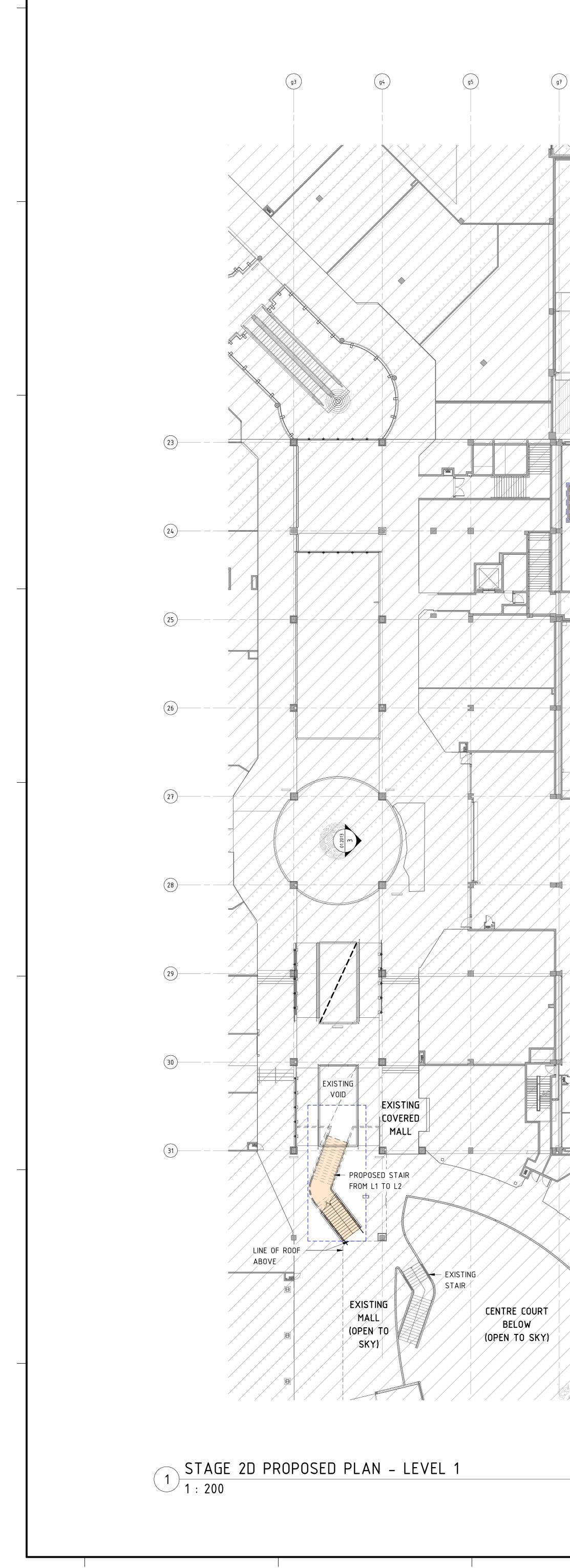




)	g8	3) (g	9) (g10		11) (g		
		LIFT APROVED BY CDC, CHANGE IN GFA NOTED IN DA SCOPE					
				E	XIŚTING DAVID JÓNE TENANCY	S	
	E	EX. PLANT/SERVICES		RÉ			
			NEW WALLS FOR				
EXISTING		PROPOSED TENANCY -	PROPOSED FIRE CORRIE INTERNAL FINISHES BY TENANT		EXISTING TENANCY		
			PROPOSED INTERTENANCY WALL				
EXISTIN COVERE MALL		EXISTI			AREA NOT IN		
		TENAN			SCOPE OF WORK		
B							



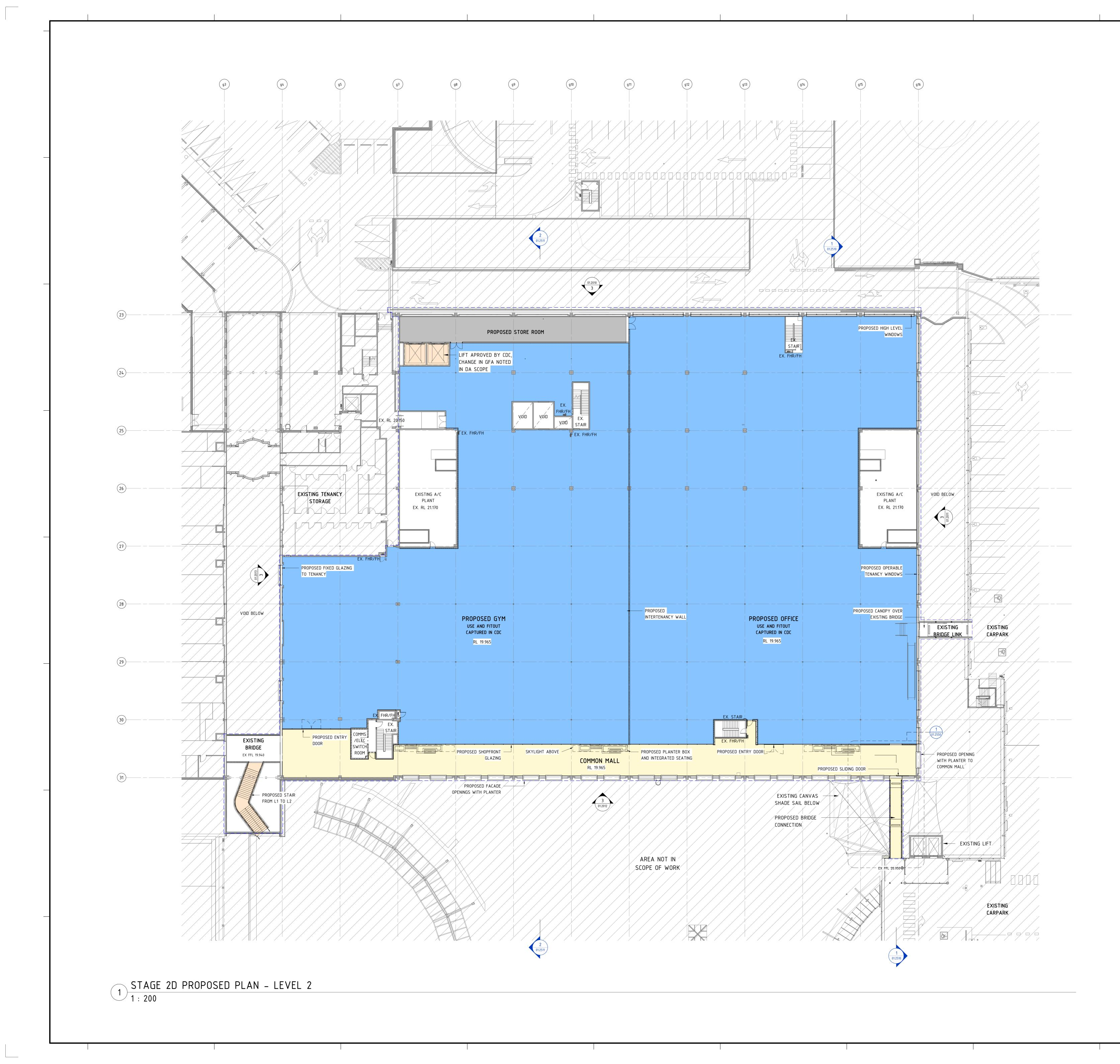
							n J
		AREA IN	t in scope				
		PROPOSEI PROPOSEI	) TENANCY A ) COMMON MA ) ROOF ) VERTICAL (	ALL ARI		2	
			Fa Modifica				
	LEVEL GROUND	LOST AREA -24.15 m <sup>2</sup>	GAINED AREA 0	TOT INCREMI -24.1	ENTAL		
	LEVEL 1	-24.15 m <sup>2</sup> -561.29 m <sup>2</sup>	0	-24.1			
A 25/08 Rev. Da		LC ISSUE FOR D Chk	A REVIEW Desc	ription			
SITE ADI		OLD PITTWATER	CROSS STR	EET	V 2100		
	C	le	<b>)</b> (	JS	5		
S		centre Desi	gn & Constr otecting people	uction	UF		
General N	CUBIOUS - M & CERANTE A B.			A A A A A A A A A A A A A A A A A A A			
ALL DIME DETAIL DI WORK. RI COPYRIG WRITTEN	NSIONS TO BE C RAWINGS, STRU EFER ANY DISCF HT OF THE DESI AUTHORITY IS F	ICTURAL, MECHANICA REPANCIES TO THE AF GN SHOWN HEREIN IS REQUIRED FOR ANY RI		GS BEFORE LE FROM DF E DESIGN A	Commencing Rawings. Nd Constru	G CTION.	
	g Extra-ord	linary Places,	Connecting & RING	Enrichir	ng Comm		
	85 Cas Phone	tlereagh Stre (02) 9358 70 PO Box 4004	Construction eet. Sydney 00 Fax (02) Sydney NSV 000 267 265	NŚW 2 9028 8	2000		
PF GF	ROP	IND I	D PL/ .EVE		-		
Project No	ated 	Scale Bar 1:1 0 Plot Date 16/12/2022 2:17:30 PM	10 <u>2</u> 0		0 50 Revision		
S	DC	-01.	0811		Δ		



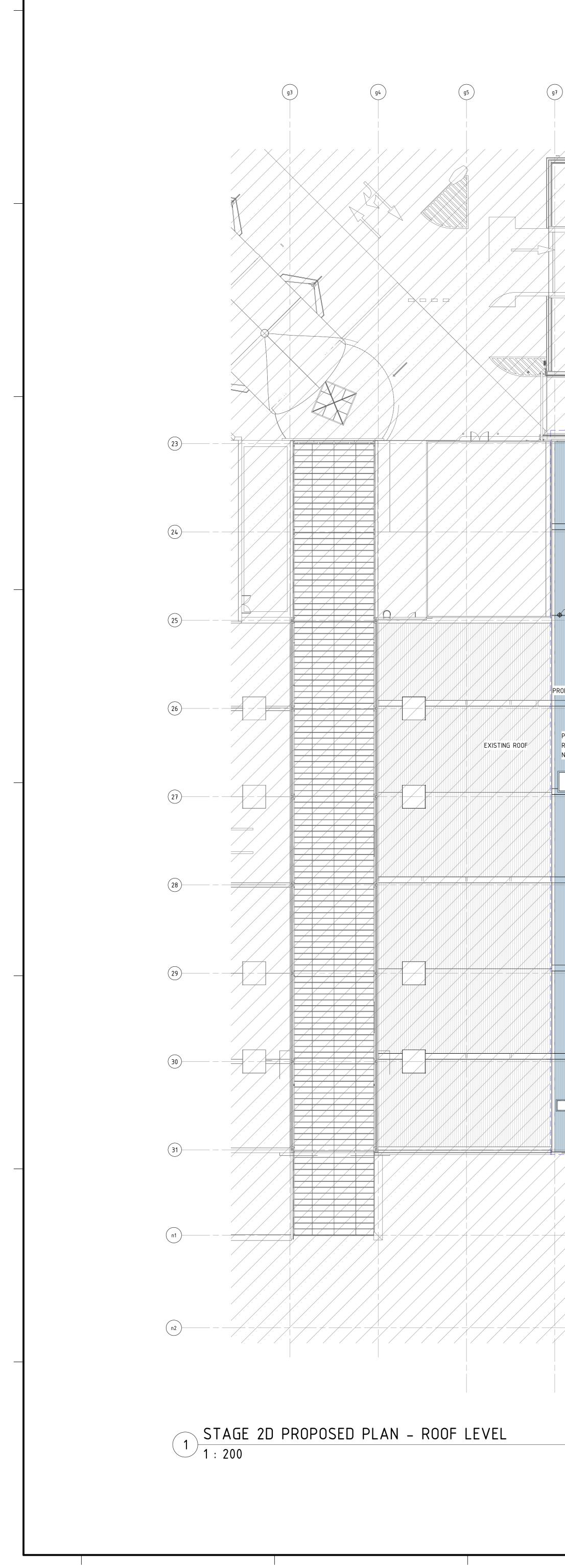
)	8) (g	9) (g1	0) (g		12) (g	13) (g14
		2 01.2511				
	LIFT APROVED BY CDC, CHANGE IN GFA NOTED IN DA SCOPE					
					S	
				AREA NOT IN		
			T	SCOPE OF WORK		
		2 01.2511	, , , , ,	. , , , , , ,	. / 10 1 / /	, <del>,,,,,,,,,,,</del>

	(g15)	(g16)	
1 01.2510			
<u> </u>			
			EXISTING CARPARK
A			
		EXISTING	
		CARPARK	
	//////		

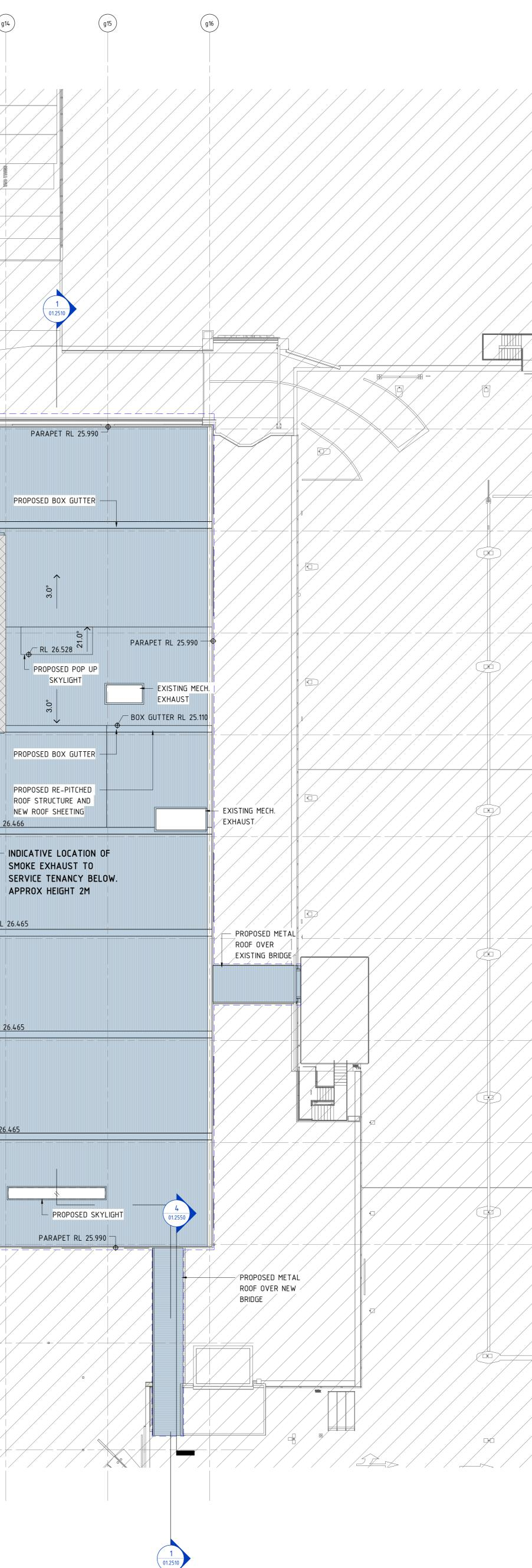
							SDC-01.0812
		SCOPI	e legend				
	[-]	AREA IN S	SCOPE				<b>1</b> .
	////	AREA NOT	IN SCOPE				100
		PROPOSED	) TENANCY A	REA			N
		PROPOSED	) Common MA	ALL AF	REA		
		PROPOSED	) R00F				-
		PROPOSED	) VERTICAL (	IRCUL	ATION		
	S EVEL	LOST	GAINED		TAL		
		AREA -24.15 m <sup>2</sup>	0 AREA		1ENTAL		
	VEL 1	-24.15 m <sup>2</sup>	0		15 m <sup>2</sup>		
	VEL 2	-561.29 m <sup>2</sup>	0		29 m <sup>2</sup> 59 m <sup>2</sup>		
		-009.19 III	0	-009.	111 50		
A 25/08/2022 Rev. Date SITE ADDRE	By C SS : 145 C		Desc ROAD, BROOK CROSS STF	EET	W 2100		RINT IN COLOLIB
	C	e	<b>X</b> (	J	S		
SC		entre Desig	E G gn & Constr ptecting people	uctior		2	
	CUBIOUS • WE CREATE A POIN.						
DETAIL DRAWI WORK. REFER COPYRIGHT OF	NGS, STRUC ANY DISCRE THE DESIGN	TURAL, MECHANICAL PANCIES TO THE AR	TTEN DIMENSIONS ON & SERVICES DRAWIN CHITECT. DO NOT SC/ RETAINED BY SCENTF PRODUCTION.	IGS BEFOR	E COMMENC DRAWINGS.	ING	
Creating Ex	ktra-ordii	nary Places, ARF	EGI Connecting & RING	Enrich	ing Con	-	
S S	Scentre 35 Cast Phone (1	Design and lereagh Stre 02) 9358 70	Construction eet. Sydney 00 Fax (02) Sydney NSV	Pty Li NSW 9028	mited 2000 8500	-	
Title <b>ST</b>		ACN 0	Sydney NSV 000 267 265	• ∠UU1			_
PR( LE\	OP /EL	_ 01	D PL	AN	-		
Drawing Scale As		Scale Bar 1:1	10 20	30	40	50	
indicate Project No. D117		Plot Date 16/12/2022				-	
D117 Drawing No.	J <u>L</u>	2:18:19 PM			Revision		
•	C	-01.0	0812	)		4	




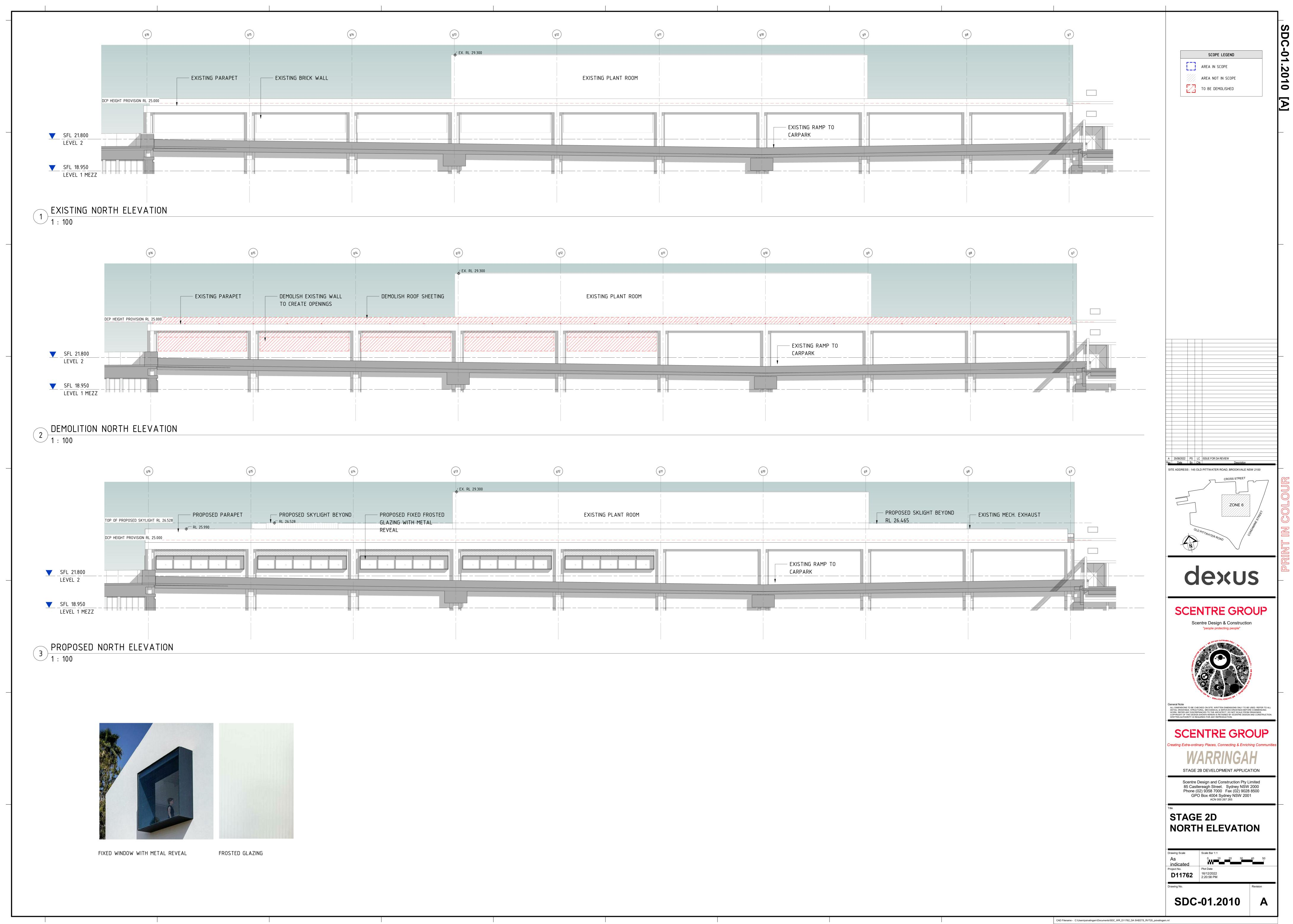
	[_]	SCOPI Area in s	E LEGEND				
			IN SCOPE				2
			) TENANCY 4 ) COMMON M		REA		
		PROPOSEE	) R00F			2	2
		PROPOSEE	) VERTICAL (	IRCUL/	ATION		
[	SI	LOST	FA MODIFICA	TO	TAL		
_	GROUND	AREA -24.15 m <sup>2</sup>	AREA 0		1ENTAL 15 m <sup>2</sup>		
F	LEVEL 1	-24.15 m <sup>2</sup> -561.29 m <sup>2</sup>	0		15 m² 29 m²		
	TOTAL	-609.59 m²	0	-609.	59 m <sup>2</sup>		
General No ALL DIMENS DEVAIL DAR WORKING WITTEN AT S Creating Title ST PR LE Drawing Sc As indica Project No. D11	te scale te te te te te te te te te t	A Constraints Portwarter Por	ROAD, BROOK CROSS STF ZONE 2010 2010 2010 2010 2010 2010 2010 201	AN AN AN AN AN AN AN AN AN AN	SED. REFER COMMENCIA SED. REFER COMMENCIA SOURCE COMMENCIA COMMENI	o ALL CTION.	



	g8	(g9)	(g10)	(g11)	(	g12 (	g13                 
		2 01.2511					
	PROPOSED BOX	GUTTER	STRUCTURE	E-PITCHED ROOF AND NEW ROOF EETING	3.0°		· · · · · · · · · · · · · · · · · · ·
° ° ° ° ° ° ° ° ° ° ° ° ° ° °	INDICATIVE LOC OF FUTURE PL ROOM DECK F TENANCY BEL APPROX. HEIGHT APPROX. BL 276	ANT OR OW. [ 2.5M		METAL ROOF LANT ROOM		EX. ROOF RL 29.300	INDICATIVE LOEATION OF FUTURE PLANT ROOM DECK FOR TENANCY BELOW. APPROX. HEIGHT 2.5M APPROX. RL 27:980
°°. °°. ROPOSED BOX GUTTER —	EXISTING MECH. EXHAUST			PLANT ROOM I TO SKY			
PROPOSED RE-PITCHED ROOF STRUCTURE AND NEW ROOF SHEETING EXISTI	NG MECH. JST	PROPOSED BOX GUT	STRUCTURE SH	E-PITCHED ROOF AND NEW ROOF EETING	0.0°	PROPOSED POP UP SKYLIGHT	<u>IP OF PROPOSED SKYLIGHT RL 26.</u>
SMOKE SERVICE TEN	ELOCATION OF EXHAUST TO NANCY BELOW. OX HEIGHT 2M	APPRDX. RL 27:578	STRUCTURE	E-PITCHED ROOF AND NEW ROOF EETING		PROPOSED POP UP SKYLIGHT	APPROX. RL 27,578 S S APPROX. RL 27,578 S APPROPOSED SKYLIGHT RL 26
		PROPOSED BOX GUTTER	PROPOSED R STRUCTURE	E-PITCHED ROOF AND NEW ROOF EETING	°0. 0.	PROPOSED POP UP SKYLIGHT	<u>P OF PROPOSED SKYLIGHT RL 26.</u>
		PROPOSED BOX GUTTER	PROPOSED R STRUCTURE	E-PITCHED ROOF AND NEW ROOF EETING		PROPOSED POP UP SKYLIGHT	<u>P OF PROPOSED SKYLIGHT RL 26.4</u>
PROPOSED SH		PROPOSED BOX GUTTER		PROPOSED SKYLIGHT	3.0°	PROPOSED RE-PITCHED ROO STRUCTURE AND NEW ROOI SHEETING	
				SC SC	AREA NOT IN OPE OF WORK		
		2 01.2511					








g1	4		g12	g11
IGHT BEYOND	PROPOSED FIXED FROSTED GLAZING WITH METAL REVEAL	<pre></pre>	EXISTING PLANT ROOM	



26	25	24	(
EX. RL 29.300 EXISTING PLA	NT ROOM	EXISTING	PARAPET

		25	24	(
ED SKYLIGHT	EXISTING PLANT ROOM		PROPOSED PARAPET	
			RL 25.990	



SCOPE LEGEND         AREA IN SCOPE         AREA NOT IN SCOPE         Image: Demolished	SDC-01.2012 [A]
Image: Second	
SITE ADDRESS : 145 OLD PITTWATER ROAD, BROOKVALE NSW 2100	PRINT IN COLOUR
<section-header><section-header><section-header><text><text><image/><section-header></section-header></text></text></section-header></section-header></section-header>	
<section-header><text><section-header><section-header><text><text><text><text></text></text></text></text></section-header></section-header></text></section-header>	5
Drawing Scale         Scale Bar 1:1           As indicated         0         10         20         30         40         50           Project No.         Plot Date         16/12/2022         2:23:58 PM         Example         Example         Example           Drawing No.         Revision         Revision         Revision	 






FIXED GLAZING WITH METAL REVEAL

SCOPE LEGEND         AREA IN SCOPE         AREA NOT IN SCOPE         TO BE DEMOLISHED	SDC-01.2013 [A]
Image: Section of the section of th	
A 25/08/2022 PS LC ISSUE FOR DA REVIEW Rev. Date BV Chk Description SITE ADDRESS : 145 OLD PITTWATER ROAD, BROOKVALE NSW 2100 CROSS STREET CROSS STREET CROSS STREET COL D PITTWATER ROAD	RINT IN COLOUR
<section-header><section-header><section-header><section-header><text><text></text></text></section-header></section-header></section-header></section-header>	
<section-header><section-header><section-header><text><text><section-header><text><text><text></text></text></text></section-header></text></text></section-header></section-header></section-header>	
STAGE 2D beside       Scale Bar 1:1         As indicated       0       20       30       40       50         Project No.       Plot Date       16/12/2022       2:26:18 PM       16/12/2022       2:26:18 PM         Drawing No.       Revision       A       A       A       A       A       A         SDC-01.2013       A <t< td=""><td></td></t<>	



(25)	(26)	27)	28	29	30	31
	PROPOSED PARAP	ET PROPOSED RE-P	TCHED PROPOSED BOX GUTTER		4 01.2550 PROPOSED	SKYLIGHT
	← RL 25.990	PROPOSED GLAZ WINDOWS	ED EXISTING ENTRY I PROPOSED OFFICE	DOOR PROPOSED SKYLIGHT PROPOSED GLAZED WINDOWS EXISTING STAIR AND RAMP	PROPOSED SLIDIN PROPOSED C MALL	OMMON PROPOSED BRIDGE
			EXISTING RETAIL			
	AREA NOT IN SCOPE OF WORK		EXISTING RETAIL			

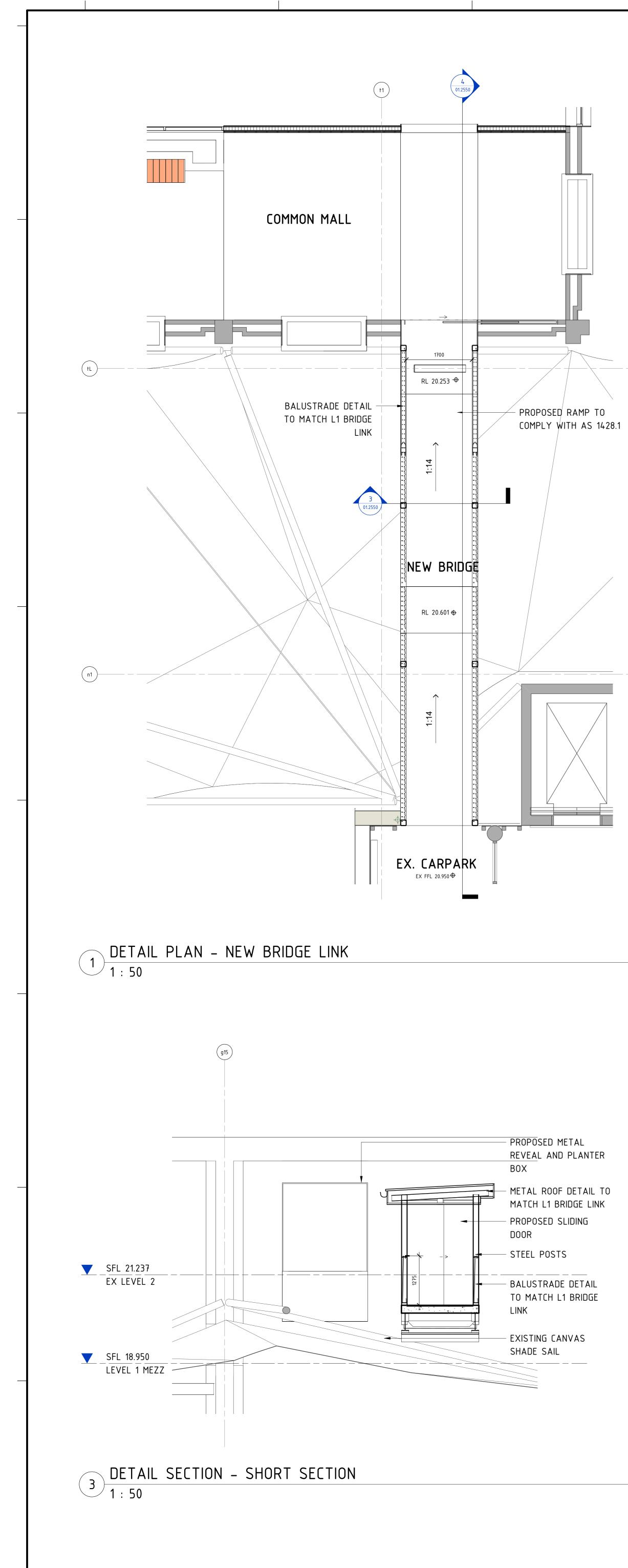


SDC-01.2510

CAD Filename - C:\Users\psivalingam\Documents\SDC\_WR\_D11762\_DA SHEETS\_RVT20\_psivalingam.rvt

Α





NEW COLORBOND EAVES GUTTER AND DP'S -

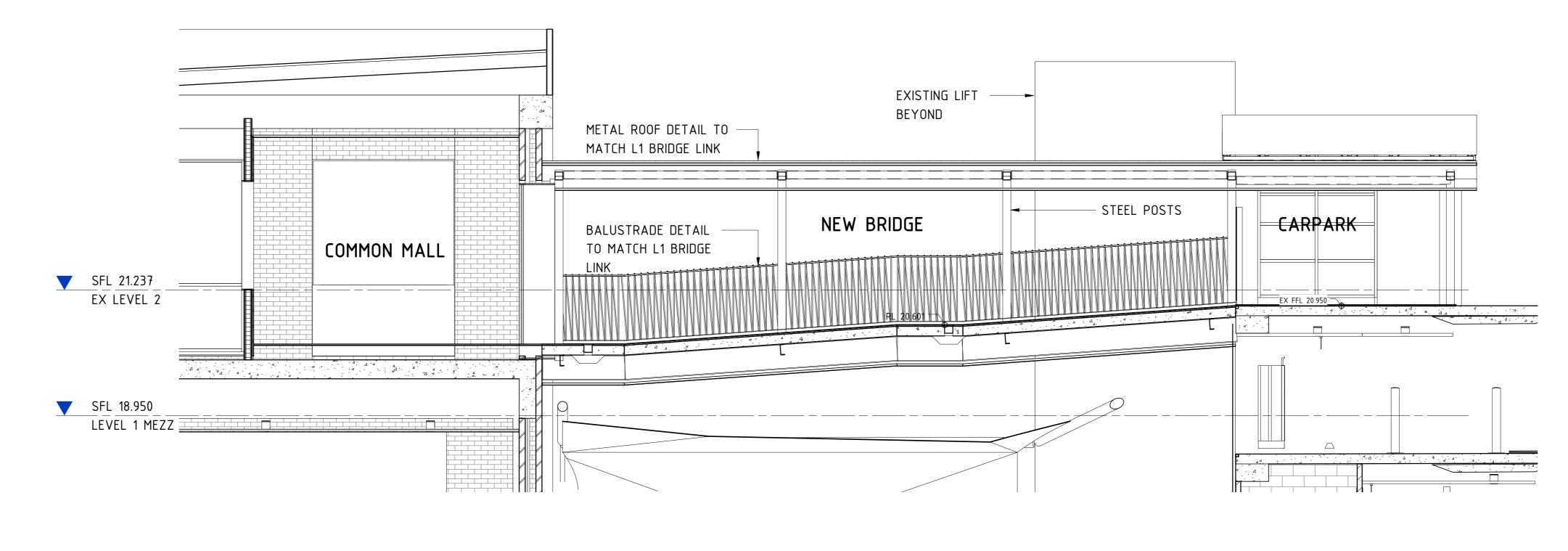
ROOF STRUCTURE. REFER TO STRUCTURAL ENGINEERS DETAILS.

FOLDED 3mm ALUMINIUM FASCIA AND BARGE FLASHINGS

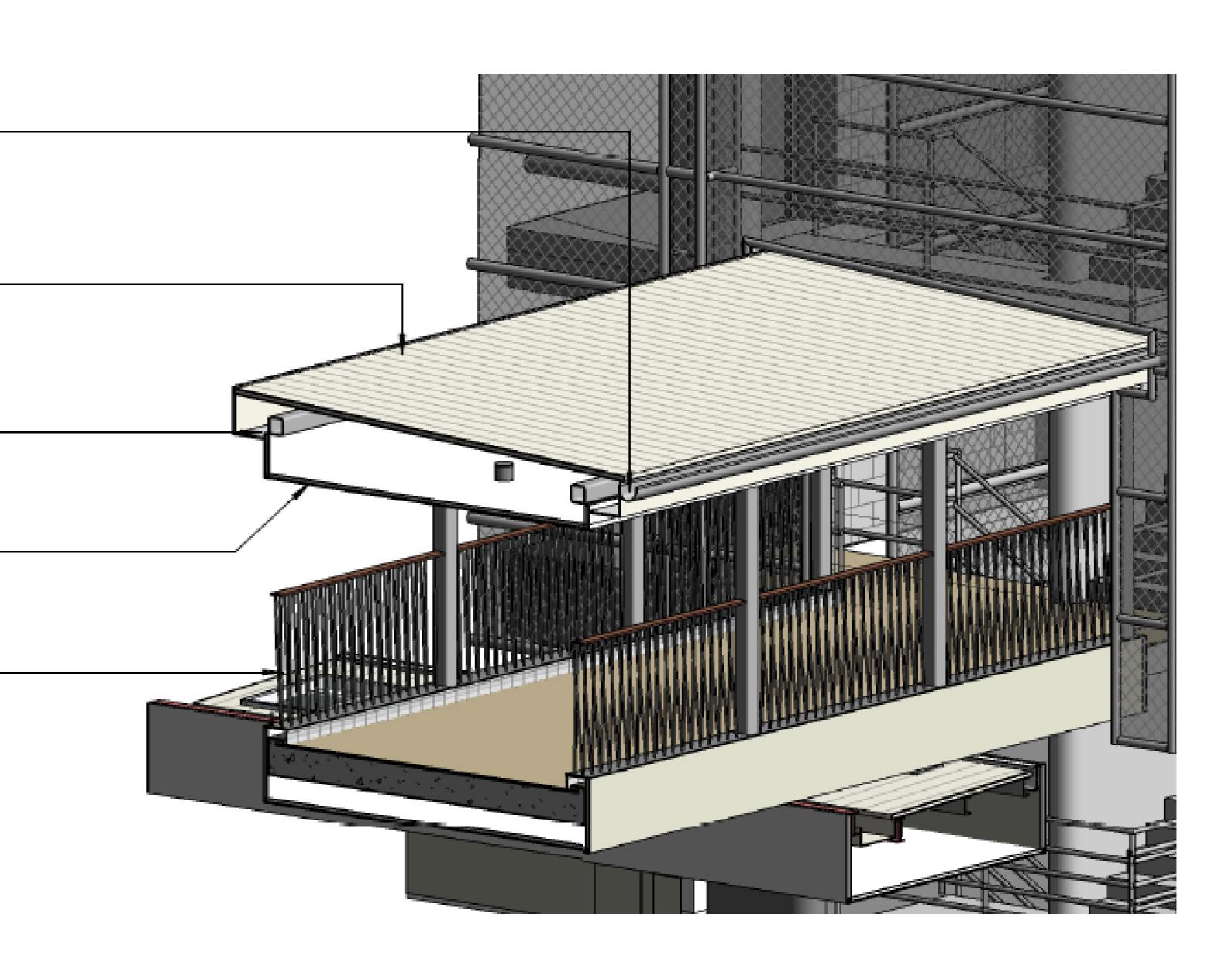
NEW FLUSH-SET 9mm USG BORAL AQUA TOUGH SUSPENDED CEILING. PAINT FINISH. REFER SDC-14 SERIES FOR DETAILS.


NEW BALUSTRADE. REFER TO ENGINEERS DETIALS.


 $(2) \frac{\text{METAL ROOF AND BALUSTRADE TO MATCH EXISTING LEVEL 1 BRIDGE DETAIL}{\text{NTS}}$ 




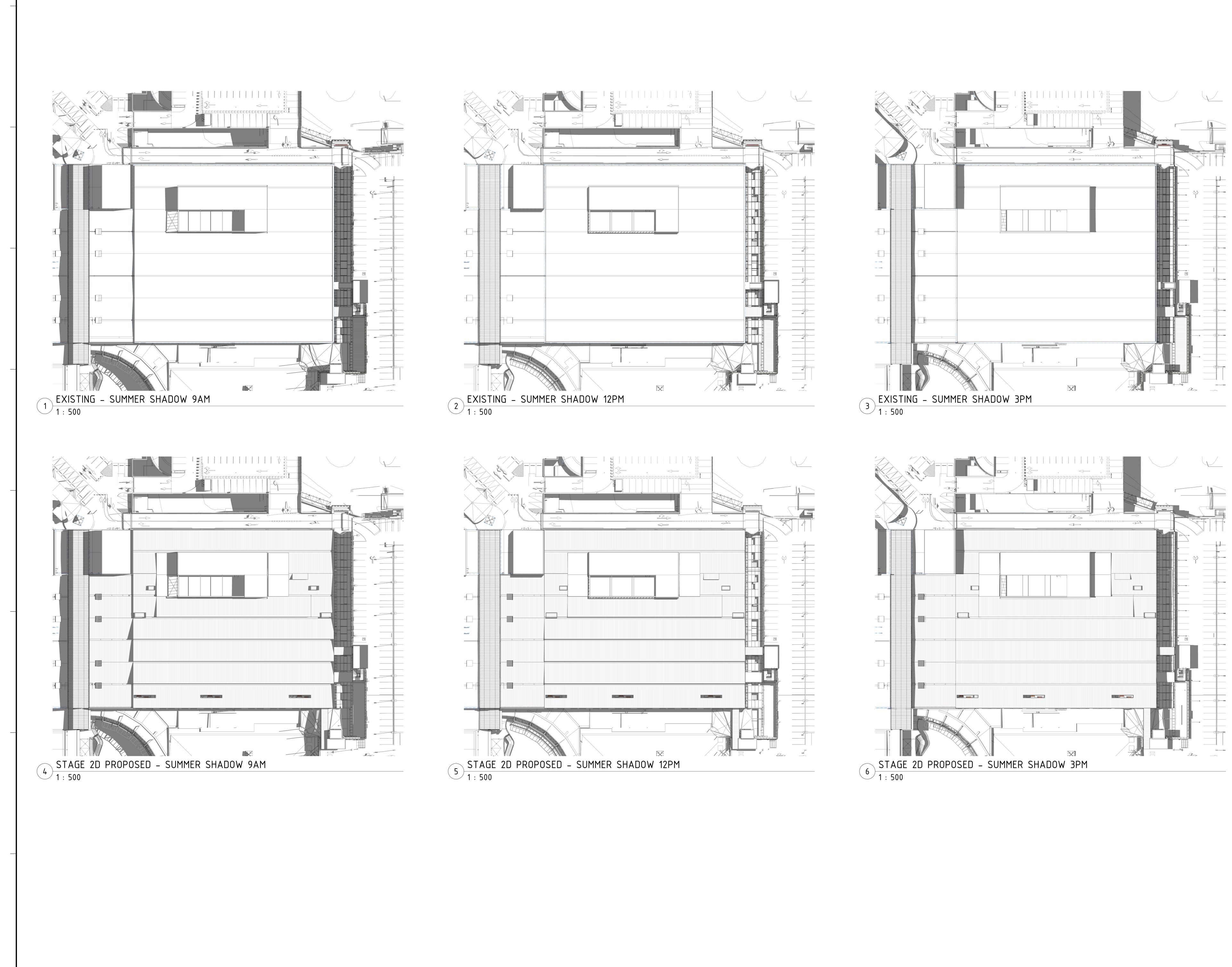
 $(4) \frac{\text{DETAIL SECTION - LONG SECTION}}{1:50}$ 




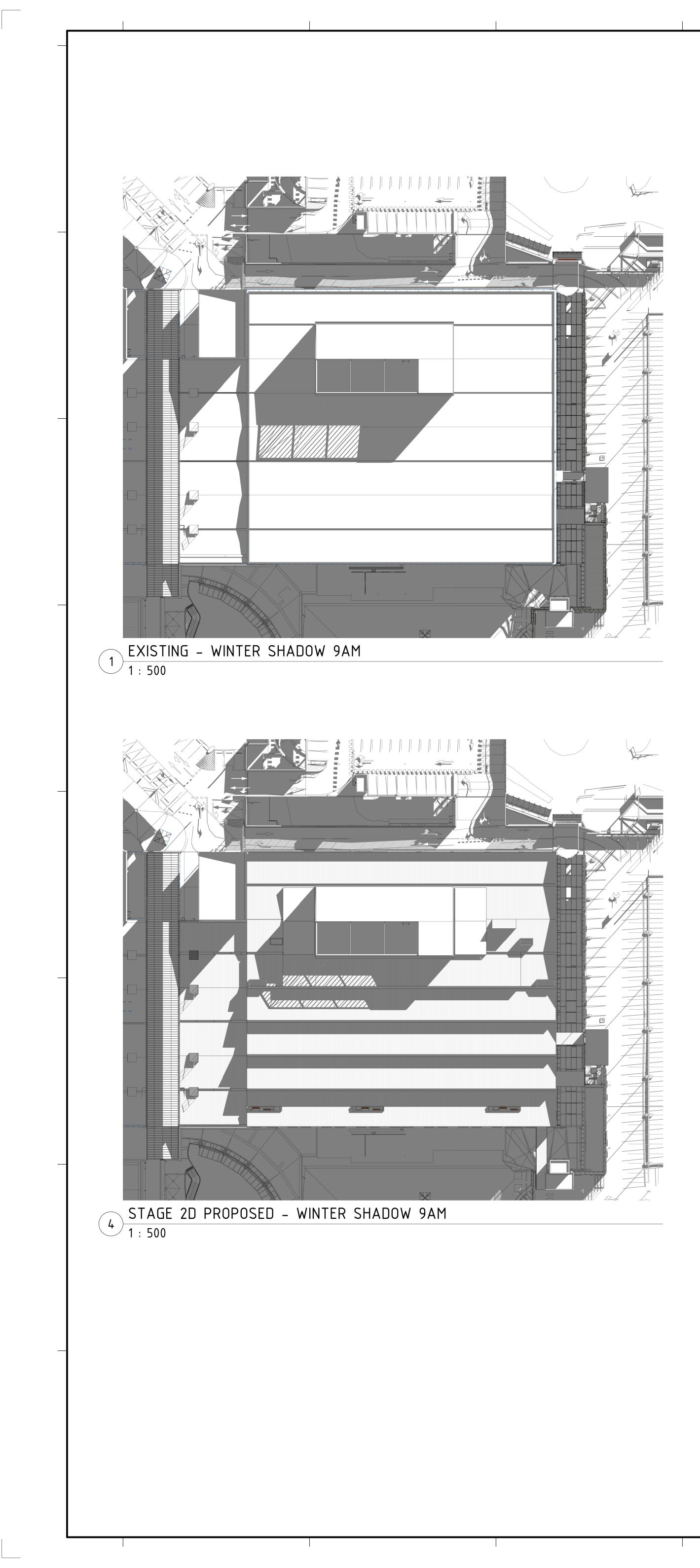


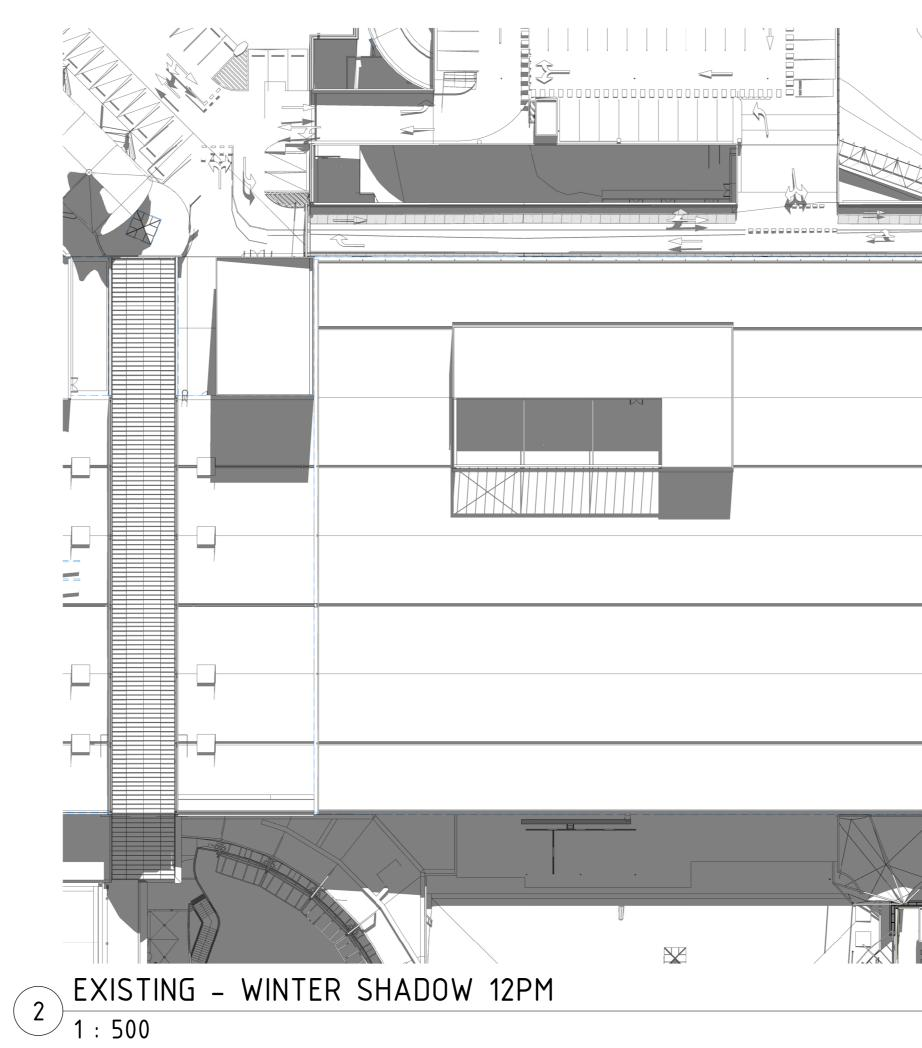


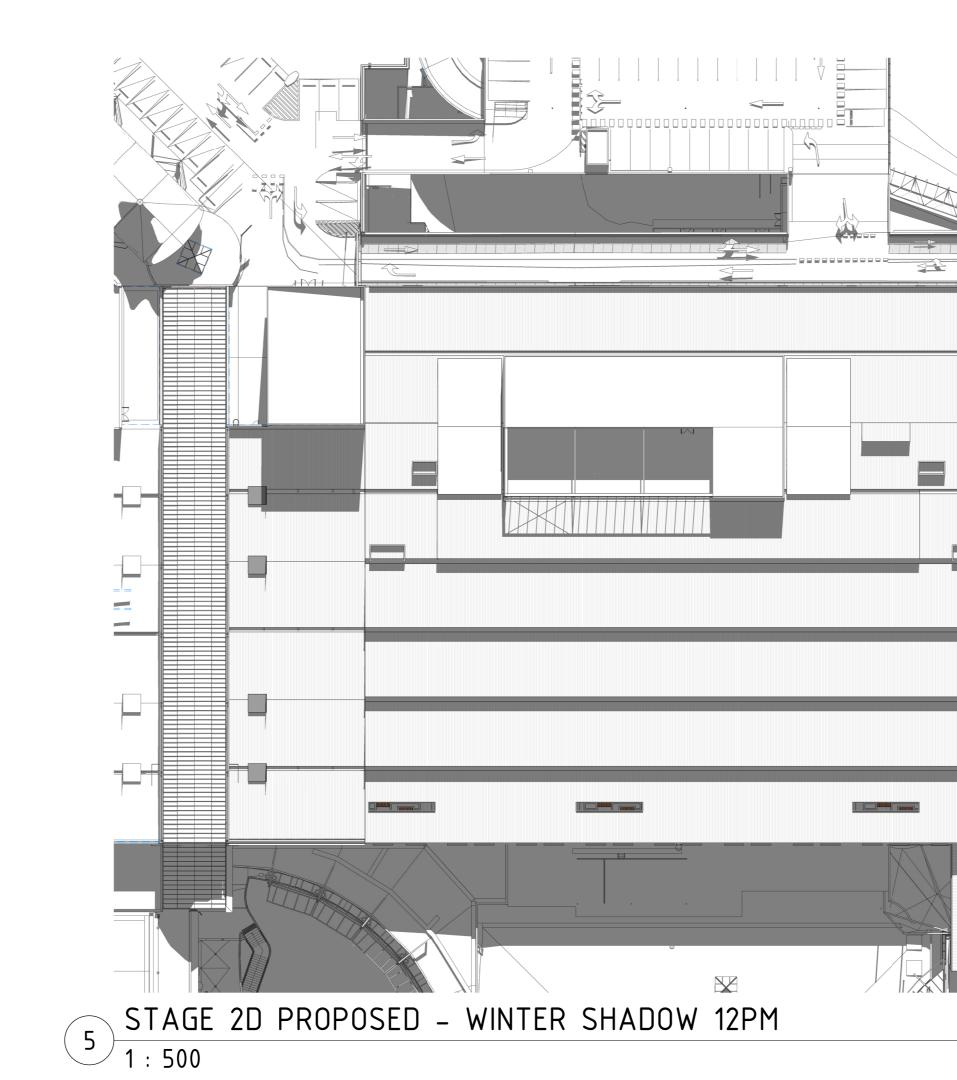


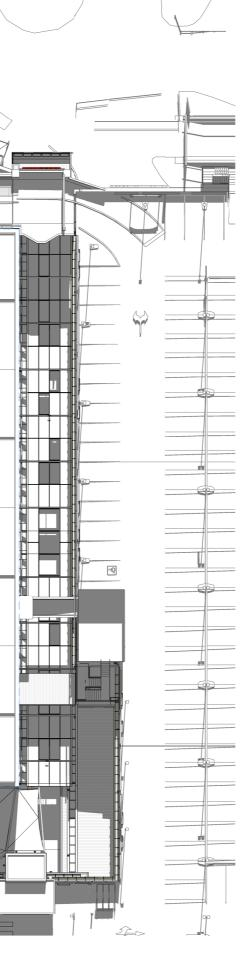


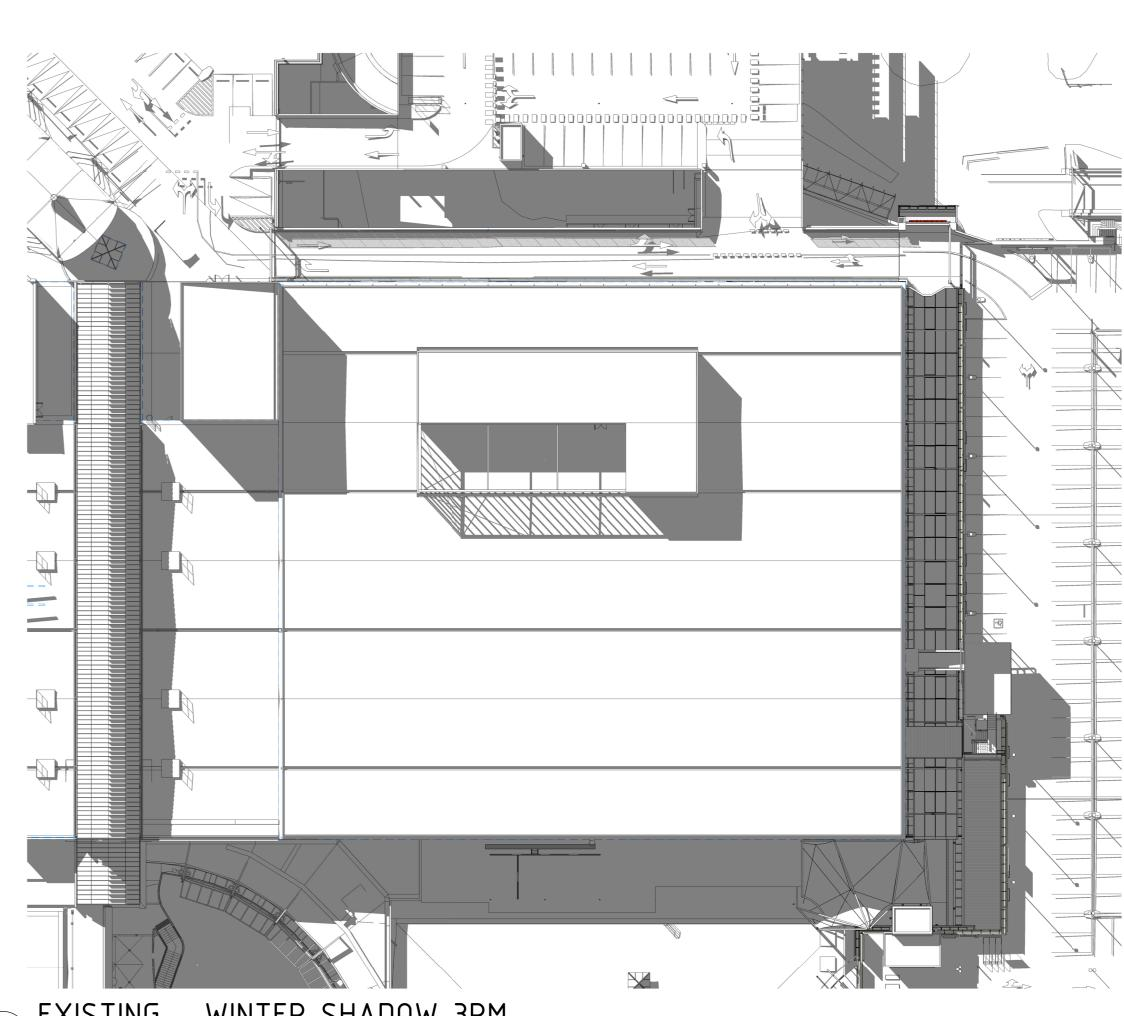




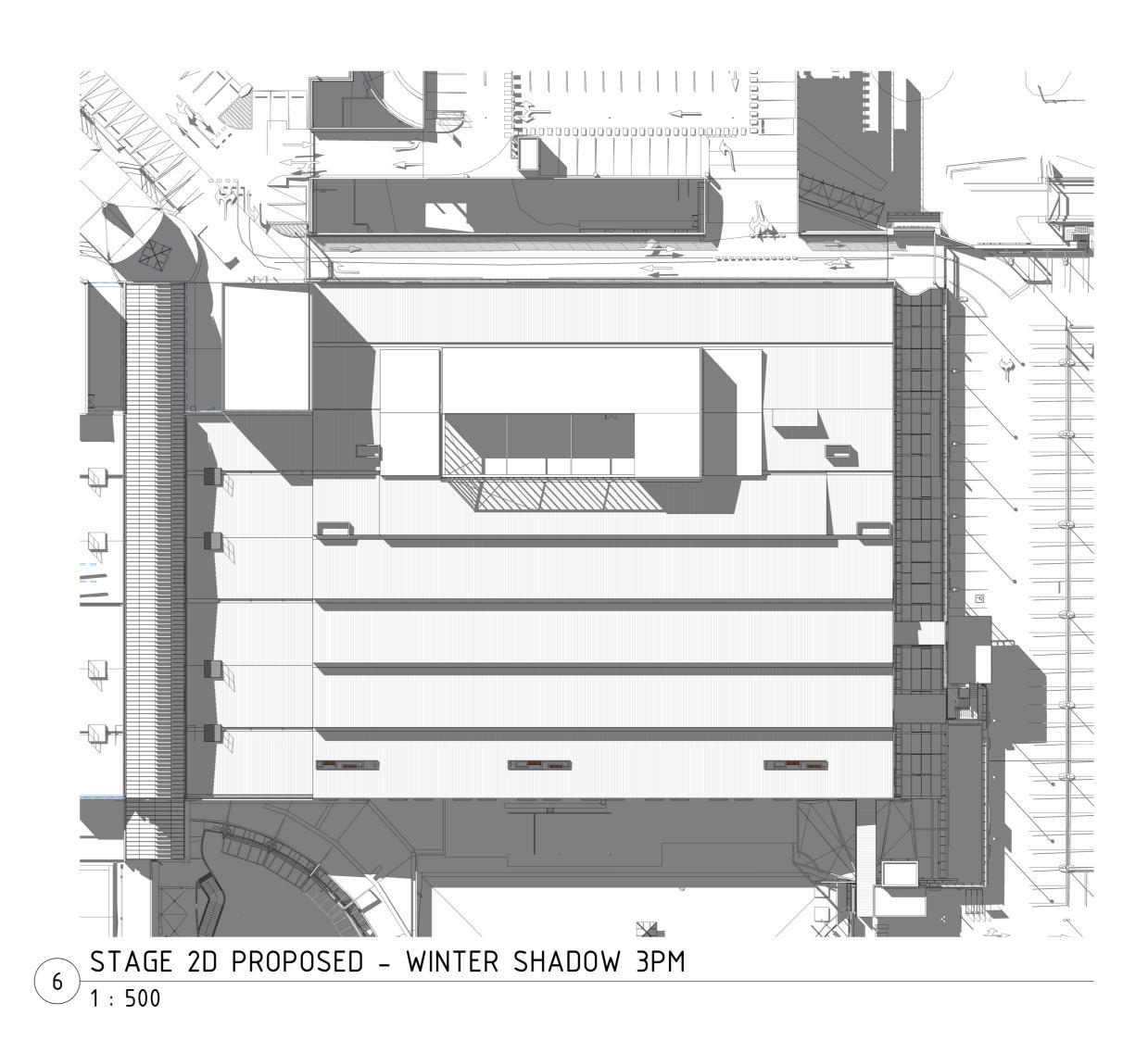


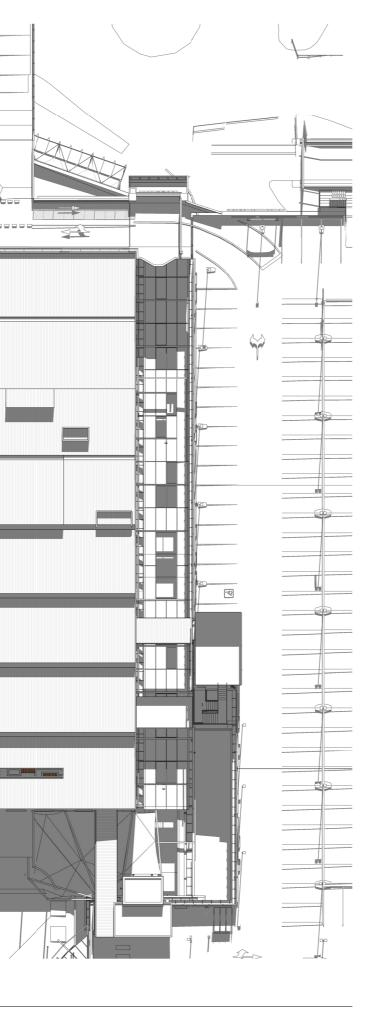





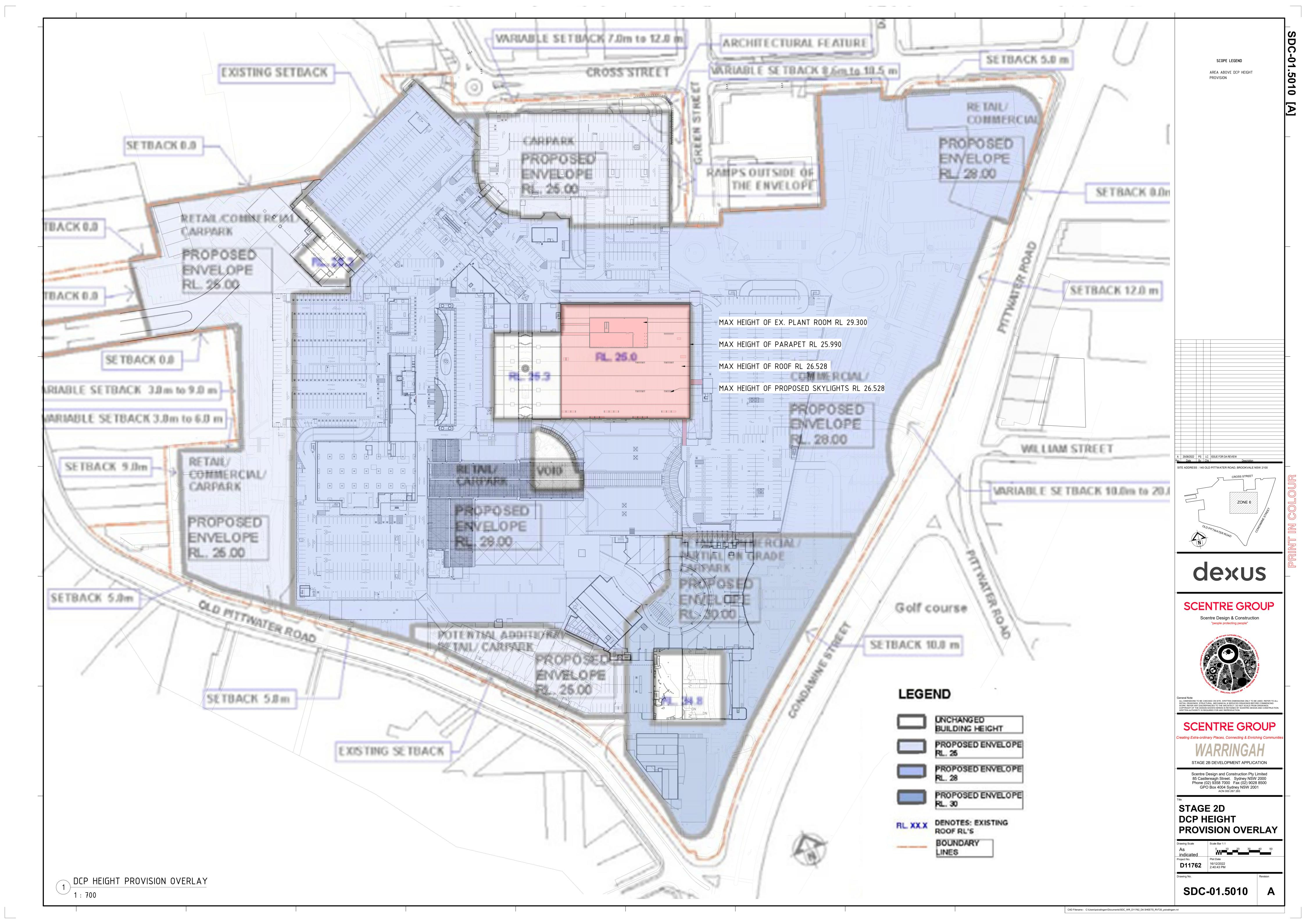


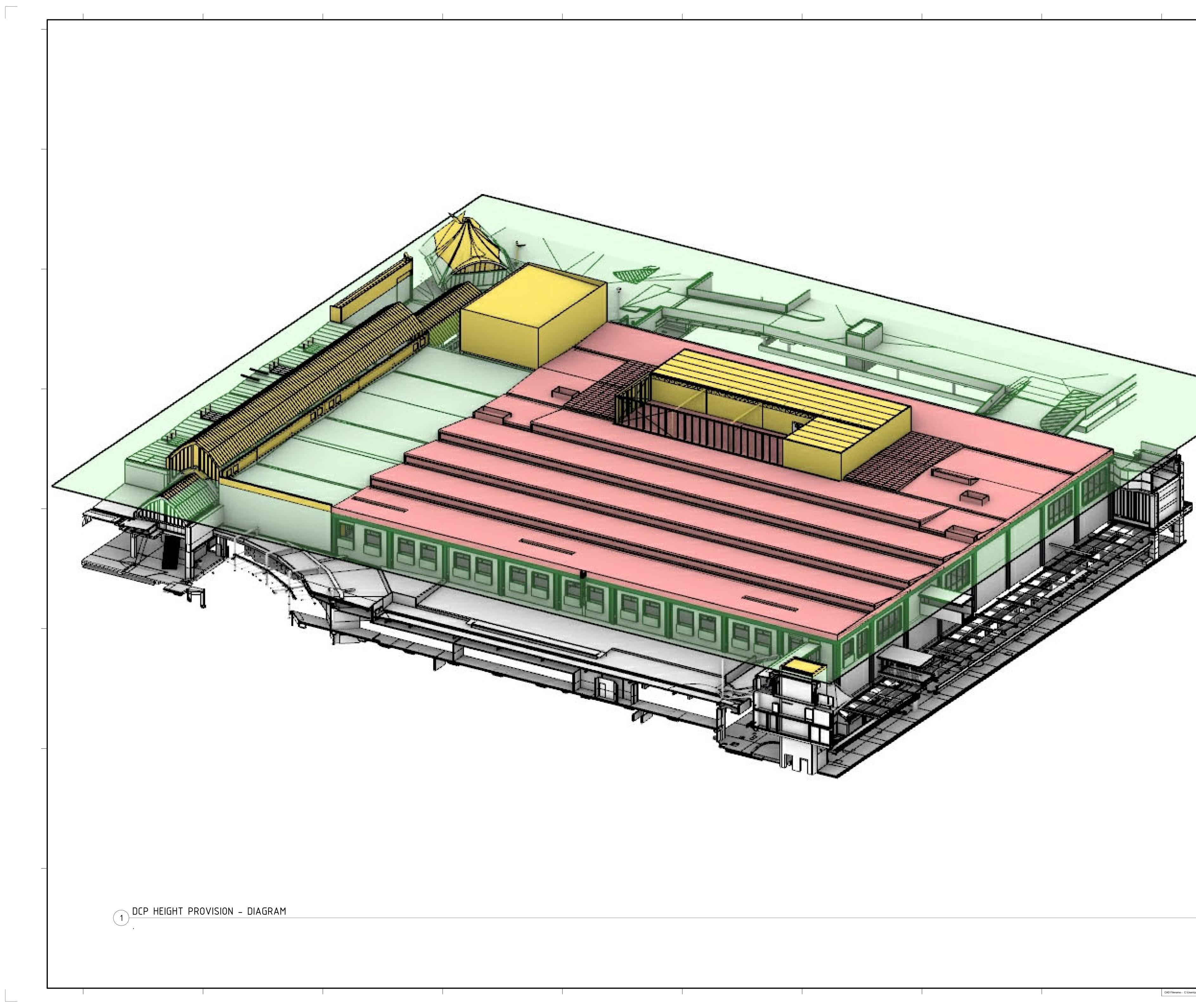
3 EXISTING - WINTER SHADOW 3PM 1:500











SD

2

501

 $\mathbf{\Sigma}$ 

