Document Control Job No: 219169

Principal Author:		
Michael Moutrie		
Reviewed:		
Howard Moutrie		

Issue.	Revision	Date
-	Original for DA	31-03-2020
Α	Revised Design	07-10-2020
В	Revised Design issued	28-07-2021



# Statement of Compliance Access for People with a Disability

## Proposed Mixed Use Development

231 Whale Beach Rd Whale Beach

Accessible Building Solutions 124 Upper Washington Drive Bonnet Bay NSW 2226

P (office) 0415 255 163 P (Howard) 0414 876 539 P (Michael) 0450 334 995 E michael@absaccess.com.au



## Report

Report Type: Statement of Compliance - BCA Access Provisions

**Development:** 231 Whale Beach Rd Whale Beach

## Introduction:

This report has been prepared to accompany a Development Application and has been based on the following drawings prepared by Richard Cole Architecture:

Basement Plan
Ground Floor Plan
Level 1 Plan
Level 2 Plan
Level 3 Plan
Level 4 Plan
Roof Plan

#### Limitations and Copyright information:

This report is not to be used for any other purpose than its original intention. The assessment is based on the provided drawings and compliance relies upon the implementation of all the recommendations listed in this report and the works constructed in accordance with AS1428.1-2009 and other latest, relevant standards and regulations applicable at the time of construction.

Assessment is based on the classification/use of the building. If the Class of the building changes to any other building Class, this access report will have to be updated accordingly.

All dimensions mentioned in the report are CLEAR dimensions and are not to be reduced by projecting skirting, kerbs, handrails, lights, fire safety equipment, door handles less than 900mm above FFL (finished floor level) or any other fixtures/fit out elements. Only some numerical requirements from relevant AS (Australian Standards) have been noted in the report, however for further details and for construction purposes refer to the relevant AS, a copy of which can be purchased from SAI Global.

This report and the drawings in this report are a copyright of Accessible Building Solutions and can only be used for the purposes of this particular project and can only be modified by Accessible Building Solutions. This document may also contain Standards Australia Ltd copyrighted material which may not be reproduced.

This report does not assess compliance matters related to WHS, Structural design, Services design, Parts of DDA other than those related to APS or Parts of BCA or Parts of Australian Standards other than those directly referenced in this report.

ABS gives no warranty or guarantee that this report is correct or complete and will not be liable for any loss arising from the use of this report. We are not to be held responsible if LHA comes to a different conclusion about compliance with the Livable Housing Guidelines. At this point of time only LHA is able to confirm whether a project has met all the requirements needed to be awarded a particular Quality Mark.

We have no ability to check for slip resistance of surfaces. All wet areas, parking areas, pavement markings shall have the appropriate slip resistance for the location. We also have no ability to check for wall reinforcements once the walls have already been constructed. The builder is to take full responsibility that these requirements are met as a part of construction being as per requirements of AS1428.1/AS4299/AS2890.6/AS3661/AS4586

A report issued for DA (development application) is not suitable for use for CC (construction certificate application).

#### **Assessment:**

## Assessment Criteria DA

This assessment has been undertaken to the extent necessary to issue development consent under the Environmental Planning and Assessment Act. Generally, assessment has been in regard to the capability of the proposal to achieve compliance where there is insufficient information to fully assess if compliance has been achieved. The project documentation should incorporate the requirements as listed in this report to ensure compliance.

Note: At design/drawing stage there is not enough information provided to ensure full compliance as a lot of access requirements depend on fittings and finishes. Where this report lists "capable of compliance" it means that there is nothing to stop full compliance as long as fittings and finishes are completed to the relevant standard

Compliance is required with the following:

- The Access Provisions of the BCA 2019
- The Access To Premises Standard
- AS1428 suite of Standards
- AS2890.6 for car parking
- AS1735.12 for lifts
- SEPP 65 Part 4Q
- Council's DCP relating to Access for People with a Disability

## Assessment

The building work comprises of basement and ground floor parking with 5 residential apartments and 3 retail units

Under the BCA the building is classified as follows,

- Class 2 (building containing more than 2 SOUs i.e. sole-occupancy units)
- Class 6 (shops, sale of goods and services by retail)
- Class 7a (car park)

The following tables assess compliance with the relevant parts of the BCA and Standards BCA Assessment

BCA Part D3 Access for People with a Disability
BCA D3.1 Requirements for Access for people with a disability
SOLL refers to Sole Occupancy Unit

	BCA D3.1 Requirements for Access for people with a disability SOU refers to Sole Occupancy Unit
Requirement  Compliance	<ul> <li>Class 2</li> <li>From a required accessible pedestrian entrance to at least 1 floor with SOUs and till the entry of doors of each SOU on that level.</li> <li>To and within 1 of each type of room or space in common use.</li> <li>Where floor is accessed by an AS1428.1 ramp or lift, all SOUs on that level till the entry door and to and within all common use areas on that level.</li> <li>Complies.</li> </ul>
Comments	Access has been provided from the main pedestrian entry to the entry doors of all SOUs on all levels by means of a lift.  Access has been provided to communal open space on Level 3.  Details to be verified at CC stage of works.
Requirement	Class 5, 6, 7b, 8, 9a, 9b- Schools and early childhood centres  To and within all areas that are normally used by the occupants.
Compliance	Complies.
Comments	Details to be verified at CC stage of works.
Requirement	Class 7a To and within any level containing accessible carparking spaces.
Compliance	Complies.
Comments	Access has been provided to the basement level containing the accessible car parking spaces by means of a lift.  Details to be verified at CC stage of works.
Requirement	<ul> <li>In areas required to be accessible, the following is to be provided:         <ul> <li>Width of accessways shall be min 1M clear, and to be increased for door circulation, turning areas and passing areas as required by AS 1428.1</li> <li>Doors shall provide a clear opening of 850mm with a step free threshold and the required circulation spaces, hardware and luminance contrast as required by AS 1428.1</li> <li>Door mats, floor grates and the abutment of different finishes shall comply with BCA and AS 1428.1</li> <li>In accessible sole occupancy units, the light switches shall be 30x30mm min size at a height to match the door handles. GPOs shall be located between 600 and 1100mm above the floor and 500mm from an internal corner.</li> </ul> </li> </ul>
Compliance	Capable of compliance.
Comments	All of the above listed requirements are achievable and to be assessed for compliance

Job No 219169 Page 4 of 14

at verified at CC stage of works.

## **BCA Part D3.2 Access to buildings**

#### Requirement

## Accessway is required from;

- Main pedestrian entry at the site boundary for new buildings
- Main pedestrian entry door for existing buildings
- Any other accessible building connected by a pedestrian link
- Accessible car parking spaces

#### Compliance

Complies.

#### Comments

Access has been provided from the main pedestrian entry at the site boundary by means of a pathway / ramp.

Access has been provided from accessible car parking spaces by means of a lift. Details to be verified at CC stage of works.

#### Requirement

## Accessway is required through:

- Main entry and
- Not less than 50% of all pedestrian entrances and in building with floor area over 500m<sup>2</sup>, non-accessible entry and accessible entry to be not more than 50M apart.

#### Compliance

Capable of compliance.

Comments

Both entrances have been designed to be accessible.

Details to be verified at CC stage of works.

#### Requirement

#### Where Accessible pedestrian entry has multiple doorways

- At least 1 to be accessible if 3 provided
- At least 50% to be accessible, if more than 3 provided

Where doorway has multiple leaves, at least 1 leaf is to have clear opening of 850mm (excluding automatic doors).

## Compliance

Capable of compliance.

## Comments

Where multiple leaf doorways have been used, at least 1 operable leaf is required to provide a clear opening of 850mm with the door circulations spaces as per AS1428.1. Where single hinged doors have been used, the door leaf is required to provide a clear opening of 850mm with the door circulations spaces as per AS1428.1.

This is achievable and the door selections are to be verified at CC stage of works.

## BCA Part D3.3 Parts of buildings required to be accessible

Requirement

Every Ramp (excluding fire-isolated ramp) to be compliant with AS1428.1 and slip resistance of ramp and landings compliant with BCA Table D2.14

Compliance

Capable of compliance.

Comments

Detailed features of the ramp will be assessed with the requirements of AS1428.1 at the CC stage of works.

#### Requirement Compliance

## Every Walkway to be compliant with AS1428.1

Capable of compliance.

Comments

Detailed features of the walkways will be assessed with the requirements of AS1428.1 at the CC stage of works.

Note: all walkways shall have a barrier or continue for a further 600mm in a different material on each side of the walkway.

Job No 219169 Page 5 of 14 Requirement Step / Kerb ramp if provided is to be compliant with AS1428.1 and Slip resistance of

ramp and landings compliant with BCA Table D2.14

Compliance N/A

No step / kerb ramps have been identified in the development. Comments

Requirement Every Stairway (excluding fire-isolated stairway) is to be compliant with AS1428.1 and

slip resistance of treads, landings and nosing strips compliant with BCA Table D2.14

Compliance Capable of compliance.

Comments Where non-fire-isolated stairways have been provided, the features of the stairway will

be assessed with the requirements of AS1428.1 at the CC stage of works.

Requirement Every Fire-isolated Stairway is to be compliant with the relevant sections of AS1428.1

& slip resistance of treads, landings and nosing strips compliant with BCA Table D2.14

Compliance Capable of compliance.

Comments Where fire-isolated stairways have been provided, the features of the stairway will be

assessed with the relevant requirements of AS1428.1 at the CC stage of works.

Requirement Passing spaces requirement

> It is a requirement to provide passing spaces in accessways complying with AS1428.1 at maximum 20 M intervals, where a direct line of sight is not available. Space required is width of 1800mmx2800mm (in the direction of travel). Chamfer of 400x400mm is

permitted at corners.

Compliance N/A

Comments There are no accessways over 20 M lengths in the development where a direct line of

sight is not available.

Requirement **Turning spaces requirement** 

> It is a requirement to provide turning spaces in accessways complying with AS1428.1 within 2M of the end of accessways where it is not possible to continue travelling and at every 20M intervals. Space required is width of 1540mm x 2070mm (in the direction

of travel).

Compliance Complies.

Comments Adequate turning spaces have been provided.

Details to be verified at CC stage of works.

Requirement Small building concession

> In a Class 5, 6, 7b or 8 building containing not more than 3 storeys, a lift / ramp is not required to provide access to levels other than the entrance level if the floor area of the

levels other than the entrance level is not more than 200m<sup>2</sup>.

Compliance N/A

Comments

Requirement Carpet specifications

> Carpet if used in areas required to be accessible are to be provided with pile height or thickness not more than 11mm and carpet backing not more than 4mm bringing the

total height to a maximum of 15mm.

Compliance Capable of compliance

Comments Only applies to carpets provided in the common use areas and commercial use areas.

Carpet selections generally take place at CC stage of works.

Selection of carpets as specified above will lead to compliance and these selection details are to be verified at CC stage of works.

Job No 219169 Page 6 of 14

#### **BCA Part D3.4 Exemption**

#### Requirement

## Access is not required to be provided in the following areas :

- where access would be inappropriate because of the use of the area
- where area would pose a health and safety risk
- any path which exclusively provides access to an exempted area

#### Compliance

For information only.

Comments

Areas such as lift machine rooms, fire services room, and mechanical rooms in the development are exempted from providing access under this clause due to WHS concerns.

## **BCA Part D3.5 Accessible Carparking**

#### Requirement

## **Parking Service**

Accessible carparking space need not be provided when a parking service is provided and direct access to any of the carparking spaces is not available to the public.

Compliance

Comments Requirement

Accessible car parking spaces shall have pavement marking in accordance with AS 2890.6.

Compliance

Complies.

Comments

Note: the pavement marking shall have the appropriate slip resistance for the location. The wheelchair symbol is not required to be marked for the adaptable unit parking spaces.

### Requirement

### In situations where not more than 5 carparking spaces have been provided

The car parking space need not be designated, so as to restrict the use of the carparking space only for people with a disability.

Compliance

N/A

Comments Requirement

#### Class 2

There are no carparking requirements for a Class 2 under the BCA. If adaptable housing has been mandated by the Council, carparking spaces will be required under the requirements of AS4299- Adaptable housing

Compliance

N/A

Comments

## Requirement

## Class 5, 7, 8 or 9c

1 space per 100 carparking spaces

#### Class 6

1 space per 50 carparking spaces (up to 1000 spaces) and additional 1 space per additional 100 spaces provided

#### Compliance

Complies.

#### Comments

Total number of spaces provided = 6

Total number of Accessible car parking spaces required= 1 Total number of Accessible car parking spaces provided= 1

Car parking spaces are to comply with the requirements of AS2890.6. This is to be verified at the CC stage of works.

Job No 219169 Page 7 of 14

## **BCA Part D3.6 Signage**

Requirement

Braille and Tactile signage is required to identify Accessible Sanitary facilities, Fire

Exits and the location of accessible entrances and toilets

Compliance Capable of compliance.

Comments Verify at CC.

## BCA Part D3.8 Tactile indicators (TGSIs)

#### Requirement

TGSIs are required when approaching:

- Stairways other than fire-isolated stairways and stairways within a SOU of a Class 2 building or a non-accessible SOU of a Class 3 building
- Escalators / passenger conveyor / moving walk
- Ramp (other than fire-isolated ramps / kerb or step or swimming pool ramps)
- Under an overhead obstruction of <2M if no barrier is provided
- When accessway meets a vehicular way adjacent to a pedestrian entry (if no kerb / kerb ramp provided at the location)

Compliance is required with AS1428.4.1 including Luminance contrast and slip resistance requirements for all TGSIs.

#### Compliance

Capable of compliance.

#### Comments

In the proposal, TGSIs are required in the following locations:

- At top and bottom landings of stairways and 1:14 ramps, 600-800mm depth or min 12 discrete cones are required at 300+/-10mm from edge of hazard
- At mid landings of stairway and 1:14 ramp, 300-400mm depth or min 6 discrete cones are required only where handrails are not continuous or landing is more than
- Where accessway meets a vehicular way, 600-800mm depth or min 12 discrete cones are required at 300+/-10mm from edge of hazard.
- Under the stairway to warn of overhead obstruction, 600-800mm depth or min 12 discrete cones are required at 300+/-10mm from edge of hazard

Details to be verified at CC stage of works.

## **BCA Part D3.11 Limitations on Ramps**

## Requirement

- A series of connecting ramps cannot have a vertical height of 3.6M
- A landing for a step ramp cannot overlap a landing for another ramp

#### Compliance

Complies

## Comments

The series of connecting ramps do not exceed a vertical height of 3.6M Details to be verified at CC stage of works.

Job No 219169 Page 8 of 14

#### **BCA Part D3.12 Glazing on Accessways**

#### Requirement

**Glazing requirements**- Where there is no chair rail, handrail or transom, all frameless or fully glazed doors, sidelights and any glazing capable of being mistaken for a doorway or opening are required to have a glazing strip as per requirements of AS1428.1

## Compliance

Capable of compliance

#### Comments

Applies to full length glazing used in common use areas such as lift lobbies and common passageways and in all commercial use areas.

Glazing strip selections generally take place at CC stage of works.

Selection of glazing strips as specified above will lead to compliance and these selection details are to be verified at CC stage of works.

## BCA Part F Accessible Sanitary Facilities BCA F2.4 Accessible sanitary facilities

#### Requirement

Accessible unisex toilet is to be provided in accessible part of building such that;

- It can be entered without crossing an area reserved for 1 sex only
- Where male and female sanitary facilities are provided at different locations, Accessible unisex toilet is only required at one of the locations
- Even distribution of LH and RH facilities

If no lift is required to be provided to a level, then accessible facility is not required on that level.

## Compliance

Complies.

#### Comments

Common use unisex accessible toilet facilities have been provided in the development. Details to be verified at CC stage of works.

## Requirement Compliance

Accessible unisex toilet are to be designed in accordance with AS1428.1

Capable of compliance

## Comments

The width and length requirements depend on selected fixtures.

Minimum size of an accessible toilet is required to be 1.9M x 2.7M after tiling works. To be verified at CC stage of works.

#### Requirement

**Ambulant use male / female toilets** are to be provided if an additional toilet to the Accessible unisex toilet is provided.

#### Compliance

Complies

## Comments

The following Ambulant facilities have been provided

1 Male & 1 Female Ambulant use toilet

## Requirement Compliance

## Ambulant use toilets are to be designed in accordance with AS1428.1.

Complies with the width and length requirements

## Comments

Minimum size of an accessible toilet is required to be 900mm to 920mm width x 1.62M (dependent on WC pan and location of door to the cubicle)

To be verified at CC stage of works.

Job No 219169 Page 9 of 14

BCA F2.4(a) Accessible unisex sanitary compartments

Requirement | Class 2

At least 1 when sanitary compartments are provided in common areas.

Compliance N/A

Comments No common use sanitary facilities have been proposed in the development.

Requirement | Class 5,

Class 5, 6, 7, 8 or 9 (excluding ward area of 9a health-care)

1 on every storey containing sanitary compartments.

Where more than 1 bank of sanitary compartments on a level, at 50% of banks

Compliance Complies.

Comments To be verified at CC stage of works.

**BCA F2.9 Accessible Adult Change Facilities** 

Requirement | Class 6

Where the building is a shopping centre having a design occupancy of not less than

3,500 people and containing a minimum of 2 sole occupancy units

Compliance N/A

No accessible ad

Comments No accessible adult change facilities are required in the development.

**BCA Part E Lift Installations** 

Requirement In an accessible building, every passenger lift must comply with Tables E3.6(a) and

E3.6(b).

Compliance Capable of compliance

Comments | Lift floor dimensions (excluding stairway platform lift) are listed below.

Lifts traveling 12M or under, floor size, 1100mm wide x 1400mm deep

• Lifts travelling more than 12M, floor size 1400mm wide x 1600mm deep

Details to be verified at CC stage of works.

Requirement | If the effective height of the building is over 12M, at least one of the lifts is required to

be a stretcher lift, which is to accommodate a raised stretcher with clear space of not

less than 600 x 2000mm long x 1400mm high above FFL.

Compliance | Capable of compliance

Comments Details to be verified at CC stage of works.

Job No 219169 Page 10 of 14

## DCP & SEPP 65 - Part 4Q1

Compliance assessment with councils DCP & Objective 4Q1 that requires 20% of the units to incorporate the features of the **Livable Housing Guidelines Silver level**.

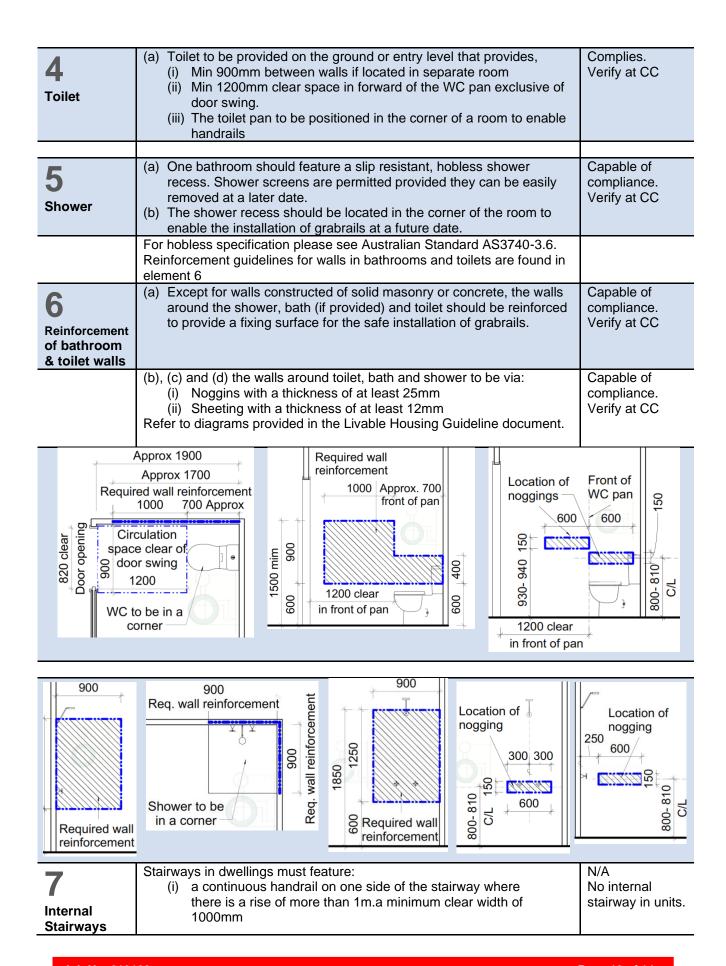
Total number of residential units in the development = 20% of 5 = 1 = 1 required Livable unit.

Unit 5 is capable of providing compliance with the features of Silver level of Livable Housing Guidelines as noted in the table below.

By incorporating the requirements of the below Checklist in the Specifications of the project, the nominated Livable units can achieve full compliance with Livable Housing Guidelines- Silver Level

Design Element	<b>Requirements</b> (All dimensions noted are required to be clear of finishes as required under AS1428.1)	Compliance / Comments
1 Dwelling Access	<ul> <li>(a) Provide a safe and continuous 1M clear width pathway from front site boundary to an entry door to the dwelling.</li> <li>(b) Path including any ramps and walkways to have no steps, even firm, slip-resistant surface, max 1:40 crossfall, max slope of 1:14 with landings of 1.2M every 9M and landings every 15M for 1:20 walkways. 1.2M clear width of ramps are required.</li> </ul>	Complies. Verify at CC
	<ul> <li>(c) Pathway may be provided via an associated car parking in which case the car parking space to be</li> <li>3200 (width) x5400 (length),</li> <li>even, firm and slip resistant, level surface of 1:40 max grade and 1:33 max grade for bitumen</li> </ul>	Complies. Verify at CC
	(d) Step ramp may be provided at an entrance doorway. The step ramp to be max 190mm height, max 1:10 grade, max 1900mm length.	N/A
	(e) Level landings of 1200mm are required exclusive of the swing of the door or gate and to be provided at the head and foot of the ramp.	N/A
2 Dwelling entry	(a) Dwelling Entry should provide an entrance door with  (i) min <b>clear</b> opening width of door to be 820mm  (ii) Step free threshold of max 5mm with rounded or bevelled lip  (iii) reasonable shelter from the weather	Capable of compliance. Verify at CC
	(b) Level landing of 1200x1200mm at step-free entrance door on the arrival / external side of the entrance door.	Complies Verify at CC
	<ul><li>(c) Max permissible threshold is less than 56mm where provided with a 1:8 grade threshold ramp.</li></ul>	N/A
	(d) Entrance to be connected to a pathway (specified under Element 1)  Note: The entrance to incorporate waterproofing and termite  management requirements as specified in the NCC	Complies
Internal doors and corridors	<ul> <li>(a) Doors to rooms on the entry level used for living, dining, bedroom, bathroom, kitchen, laundry and sanitary compartments to be</li> <li>(i) 820mm clear opening and</li> <li>(ii) provided with a level threshold of max 5mm between abutting surfaces with rounded or bevelled lip</li> </ul>	Capable of compliance. Verify at CC
	(b) Internal corridors and passageways to doorway to be min 1M clear (measured from skirting to skirting)	Capable of compliance. Verify at CC

Job No 219169 Page 11 of 14



## **Statement of Compliance**

On the basis of the above assessment, I am satisfied that the proposal can achieve compliance with the access provisions of the BCA & SEPP 65

**Howard Moutrie** 

HMatrie.

ACAA Accredited Access Consultant No 177

Date of report: 16-07-2020



## Statement of experience

#### **Howard Moutrie**







#### Qualifications:

- B. Arch (Hons) Registered Architect ARB Reg. No 4550
- ACAA Accredited Access Consultant Reg. No. 177
- OHS Induction Training,
- OHS Monitoring a Safe Workplace
- Registered Assessor of Livable Housing Australia (License no 10054)
- Registered Changing Places assessor (No 007)

Howard has been or is a member of the following:

Standards Australia ME/64 Committee (Access Standards)

Sutherland Council Access Committee

**Building Professionals Board Access Advisory Panel** 

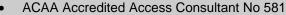
ACAA National & NSW Management Committees

Howard Moutrie is an architect and an experienced access consultant with over 15 years experience. Howard has contributed for over 10 years on the Standards Australia Disabled Access Committee ME/64, providing input into the AS 1428 suite of Standards and the Adaptable Housing Standard has acted as an expert witness in the Land & Environment Court.

Howard has presented at numerous seminars and training sessions including ACAA National Conference, ACAA State Network Seminars, RAIA Network Seminars, Building Designers Association Seminars.

#### **Michael Moutrie**

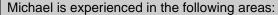
## Qualifications:



- Certificate IV in Access Consulting
- Registered Assessor of Livable Housing Australia (License no 20265)
- Registered Changing Places assessor (No 021)
- Completed SDA Assessor training
- OH&S Induction Training Certificate

Michael is a member of Camden Council's Access Committee

Michael started working in Access in 2015 and became a director of Accessible Building Solutions in 2018. Combining his background in fitness and travel. Michael has an interest in the application of accessibility to recreational activities and has been involved with the access award winning Wet'n' Wild Sydney, Jamberoo Action Park and numerous Leisure Centres.



- **Building audits**
- Access Reports for DA & CC
- Livable Housing assessment •
- Changing Places assessment
- Expert witness in the Land & Environment Court of NSW

Michael maintains a high level of continuing professional education and has published articles in the ACAA Insight magazine.



CCREDITED MEMBER

Michael Moutrie: 581



Job No 219169 Page 14 of 14