



## SOUTHERN ELEVATION



## NORTHERN ELEVATION

	Suite 11, Level 2 20 Young Street NEUTRAL BAY, NS <sup>1</sup>		
DesignOC	Ph +612 8968 1917 Mob +61 412 995 480		

	1:100					SCALE
SW	0 1:200	1000	2000	 3000	4000	5000 SCALE
7 0	0	2000	4000	 6000	 8000	10000

NOTES
The builder shall check and verify dimensions and verify all errors an omissions to the Architect. Do not scale the drawings. Drawings shall not be used for
construction purposes until issued
by the Architect for construction.

AMENDMENTS A ORIGINAL ISSUE

07.09.19

**NORTH & SOUTH ELEVATIONS** 

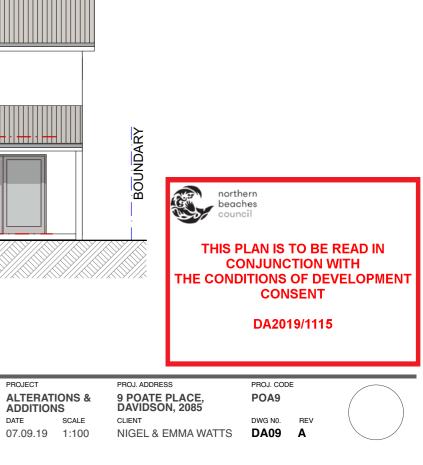
PROJECT ADDITIONS DATE

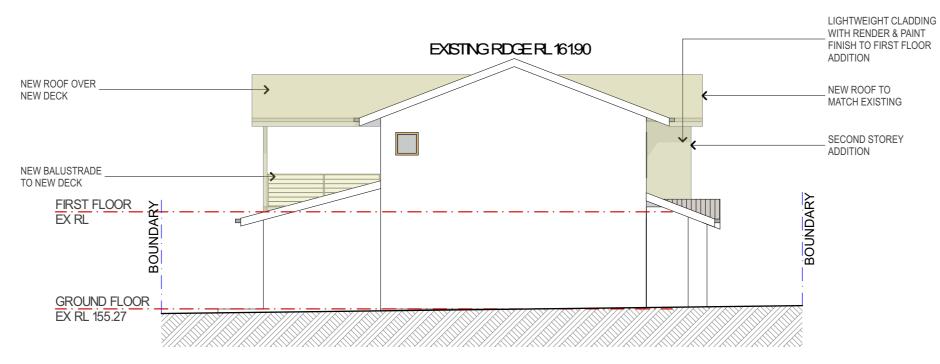
DEVELOPMENT APPLICATION

DRAWING NAME

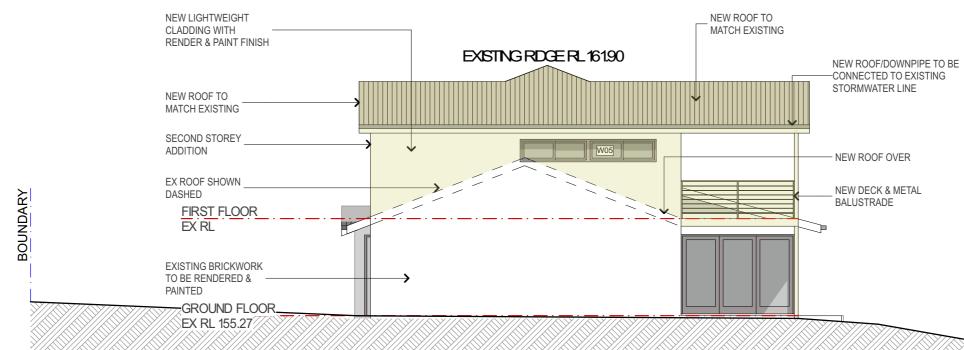
- SIDE BOUNDARY
- PLANE (1.5m FROM SIDE BOUNDARY 4.5m
- ABOVE NATURAL GROUND)











## EASTERN ELEVATION



	1:100					SCALE
SW	0 1:200	1000	2000	 3000	 4000	5000 SCALE
)	0	 2000	1 4000	 6000	 8000	10000

NOTES
The builder shall check and verify a dimensions and verify all errors an omissions to the Architect. Do not scale the drawings. Drawings shall not be used for construction purposes until issued
by the Architect for construction.

AMENDMENTS A ORIGINAL ISSUE DRAWING NAME

07.09.19

**EAST & WEST ELEVATIONS** 

PROJECT ALTERATIONS & ADDITIONS DATE 07.09.19 1:100

DEVELOPMENT APPLICATION



SCALE

PROJ. ADDRESS

CLIENT

9 POATE PLACE, DAVIDSON, 2085

NIGEL & EMMA WATTS

DA2019/1115

PROJ. CODE

POA9

DWG N0.

DA10 A

REV

THIS PLAN IS TO BE READ IN **CONJUNCTION WITH** THE CONDITIONS OF DEVELOPMENT CONSENT

