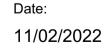


	DIMENSIONED MEASUREI 2.ALL WALL THICKNESSES D 3.INFORMATION INDICATED FUNCTIONING OF THE PR ARCHITECT. 4.READ THIS DRAWING IN C SPECIFICATIONS. 5. INFORM THE ARCHITECT 6.THE WORK IS TO BE COM AUSTRALIA, AUSTRALIAN 7.THE BUILDING / MANUFAC CONSTRUCTION METHOD 8.A COPY OF THIS PLAN IS T APPROVAL AS REQUIRED	VENT TO BE TAKEN OVER SCAL DIMENSIONED OR NOTED ARE N IN THIS DOCUMENT MAY BE CR OJECT. DO NOT ALTER ANY ASF ONJUNCTION WITH RELEVANT OF ANY DISCREPANCIES PLETED IN ACCORDANCE WITH T STANDARDS, SAA CODES AND / TURER SHALL CHECK AND VERI S PRIOR TO COMMENCEMENT TO BE SUBMITTED BY THE PROP BY THE LOCAL COUNCIL.	OMINAL SIZES ONLY. UCIAL TO THE SAFE AND PROPER PECT WITHOUT REFERENCE TO TH CONSULTANT DRAWINGS AND THE NATIONAL CONSTRUCTION CO ALL RELEVANT CONDITIONS BY-LAI IFY ALL DIMENSIONS, RL GROUNDL
	northe beach counc THIS P CO	nes	
	Structural Engineer: #Structural Engineer Mechanical Services: #Mechanical Engineer Electrical Services: #Electrical Engineer <u>Rev Date</u> 01 1/12/2021 02 22/12/2021 03 17/01/2022 04 21/01/2022	Hydraulic Services: #Hydraulic Engineer Fire Services: #Fire Engineer BCA and Access Consult BCA Logic Amendment ISSUE FOR S4.56(2) FOR COOI ISSUE FOR S4.56 - FOR COOI ISSUE FOR S4.56 - FOR COOI	#Acoustic Engineer B ORDINATION G RDINATION G
	Address:		NT SW 2102 Australia
Boundāry Line	Status: ISSUE FO Drawing Title: Project No: Pn_0800	Preliminary Site Plan Drawing No:	z O

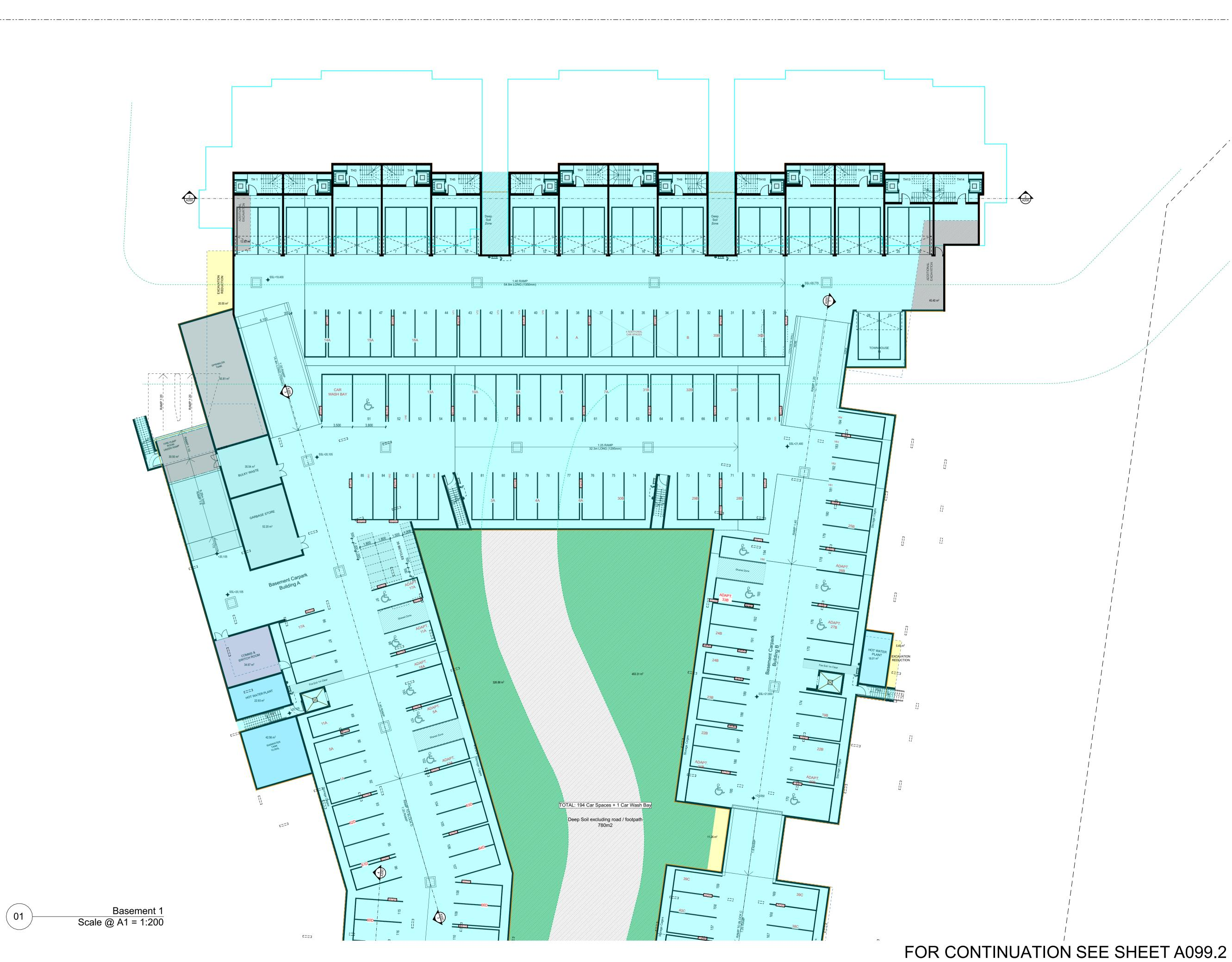


Checked: Drawn: Scale@A1: PD GL 1:500





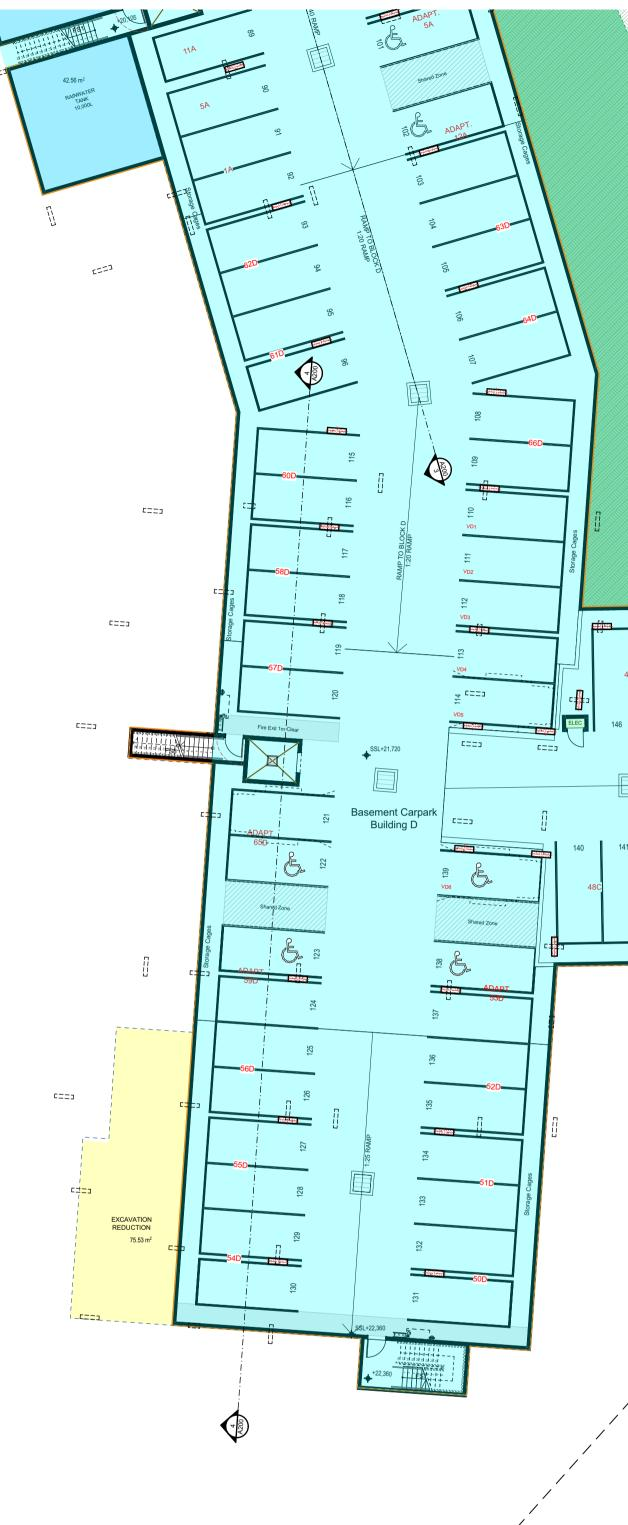
ARCHITECTURE DESIGN STUDIO (NSW) PTY LTD 11 Egerton Street, Silverwater, NSW 2128 P: 02 9648 6663 | F: 02 9648 6664 info@adsarchitects.com I www.adsarchitects.com ABN: 90 616 216 196 NSW Nominated Architect Pavlo Doroch 9170



1. ALL DIMENSIONS AND SIZES ARE IN MILLIMETRES. DO NOT SCALE DRAWINGS. PREFERENCES OF DIMENSIONED MEASUREMENT TO BE TAKEN OVER SCALED MEASUREMENTS. 2.ALL WALL THICKNESSES DIMENSIONED OR NOTED ARE NOMINAL SIZES ONLY. 3.INFORMATION INDICATED IN THIS DOCUMENT MAY BE CRUCIAL TO THE SAFE AND PROPER FUNCTIONING OF THE PROJECT. DO NOT ALTER ANY ASPECT WITHOUT REFERENCE TO THE ARCHITECT. 4.READ THIS DRAWING IN CONJUNCTION WITH RELEVANT CONSULTANT DRAWINGS AND _____ SPECIFICATIONS. 5. INFORM THE ARCHITECT OF ANY DISCREPANCIES 6.THE WORK IS TO BE COMPLETED IN ACCORDANCE WITH THE NATIONAL CONSTRUCTION CODE OF AUSTRALIA, AUSTRALIAN STANDARDS, SAA CODES AND ALL RELEVANT CONDITIONS BY-LAW 7. THE BUILDING / MANUFACTURER SHALL CHECK AND VERIFY ALL DIMENSIONS, RL
 GROUNDLINES AND CONSTRUCTION METHODS PRIOR TO COMMENCEMENT OF WORK.
 8.A COPY OF THIS PLAN IS TO BE SUBMITTED BY THE PROPRIETOR TO THE WATERBOARD FOR APPROVAL AS REQUIRED BY THE LOCAL COUNCIL. 9. THIS DRAWING IS PROTECTED BY COPYRIGHT. IT MAY ONLY BE USED FOR THE PURPOSE FOR WHICH IT IS ISSUED S4.56 Changes --- DA Approved Building Line --- DA Approved Balcony Line northern beaches council THIS PLAN IS TO BE READ IN **CONJUNCTION WITH** THE CONDITIONS OF DEVELOPMENT CONSENT MOD2022/0070 Rev Date Amendment By JB,GL ISSUE FOR S4.56 - FOR COORDINATION 01 22/12/2021 **ISSUE FOR S4.56** JB,GL 02 21/01/2022 Project: RESIDENTIAL DEVELOPMENT Address: 8 Forest Road Warriewood NSW 2102 Australia Client: EQ CONSTRUCTIONS 0 2 20n Status: ISSUE FOR S4.56 z Drawing Title: Floor Plans Basement 1 - East Project No: Drawing No: Revision: Pn_0800 A099.1 05 Date: Checked: Drawn: Scale@A1: PD JB,GL 1:200 11/02/2022 ∧ R C H I T E C T S

GENERAL NOTES:

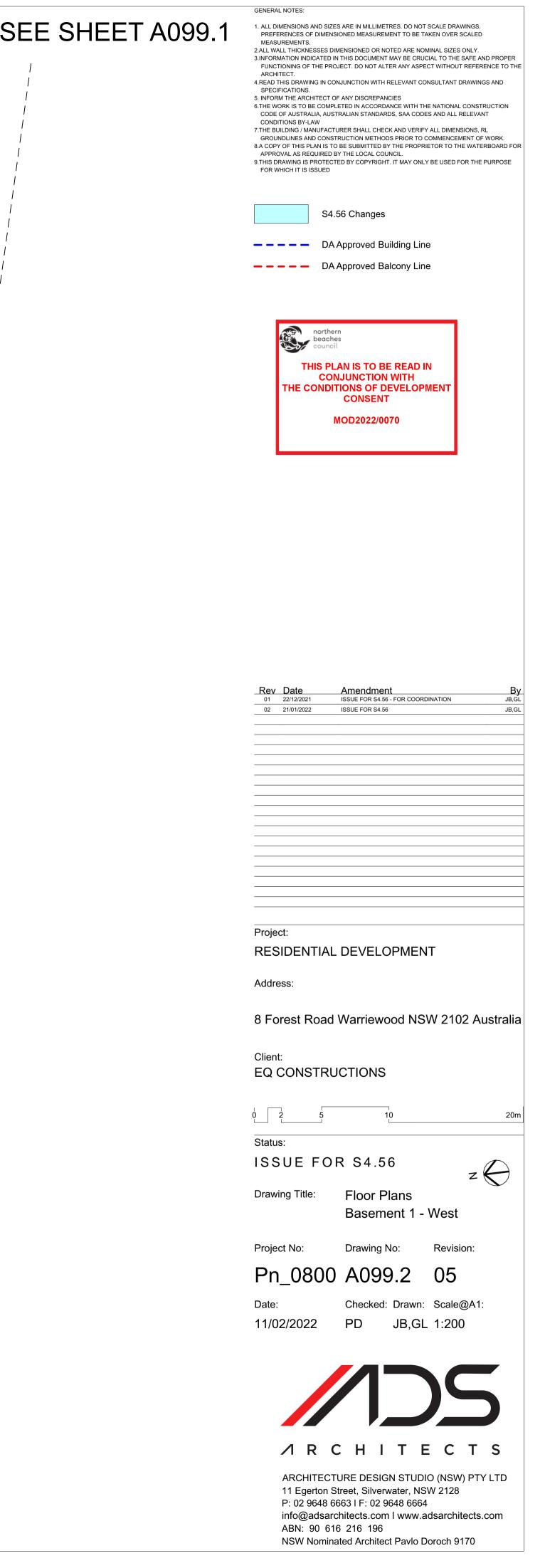
ARCHITECTURE DESIGN STUDIO (NSW) PTY LTD 11 Egerton Street, Silverwater, NSW 2128 P: 02 9648 6663 I F: 02 9648 6664 info@adsarchitects.com I www.adsarchitects.com ABN: 90 616 216 196 NSW Nominated Architect Pavlo Doroch 9170



FOR CONTINUATION SEE SHEET A099.1



U []





ABN: 90 616 216 196 NSW Nominated Architect Pavlo Doroch 9170



FOR CONTINUATION SEE SHEET A100.1

GENERAL NOTES:

- ALL DIMENSIONS AND SIZES ARE IN MILLIMETRES. DO NOT SCALE DRAWINGS. PREFERENCES OF DIMENSIONED MEASUREMENT TO BE TAKEN OVER SCALED MEASUREMENTS.
 ALL WALL THICKNESSES DIMENSIONED OR NOTED ARE NOMINAL SIZES ONLY.
 INFORMATION INDICATED IN THIS DOCUMENT MAY BE CRUCIAL TO THE SAFE AND PROPER FUNCTIONING OF THE PROJECT. DO NOT ALTER ANY ASPECT WITHOUT REFERENCE TO THE ADDULTEOT.
- FUNCTIONING OF THE PROJECT. DO NOT ALTER ANY ASPECT WITHOUT REFERENCE TO THE ARCHITECT.
 4. READ THIS DRAWING IN CONJUNCTION WITH RELEVANT CONSULTANT DRAWINGS AND SPECIFICATIONS.
 5. INFORM THE ARCHITECT OF ANY DISCREPANCIES
 6. THE WORK IS TO BE COMPLETED IN ACCORDANCE WITH THE NATIONAL CONSTRUCTION CODE OF AUSTRALIA, AUSTRALIAN STANDARDS, SAA CODES AND ALL RELEVANT

- CODE OF AUSTRALIA, AUSTRALIAN STANDARDS, SAA CODES AND ALL RELEVANT CONDITIONS BY-LAW 7.THE BUILDING / MANUFACTURER SHALL CHECK AND VERIFY ALL DIMENSIONS, RL GROUNDLINES AND CONSTRUCTION METHODS PRIOR TO COMMENCEMENT OF WORK. 8.A COPY OF THIS PLAN IS TO BE SUBMITTED BY THE PROPRIETOR TO THE WATERBOARD FOR APPROVAL AS REQUIRED BY THE LOCAL COUNCIL. 9.THIS DRAWING IS PROTECTED BY COPYRIGHT. IT MAY ONLY BE USED FOR THE PURPOSE FOR WHICH IT IS ISSUED

S4.56 Changes

- --- DA Approved Building Line
- --- DA Approved Balcony Line

northern beaches council

THIS PLAN IS TO BE READ IN CONJUNCTION WITH THE CONDITIONS OF DEVELOPMENT CONSENT

MOD2022/0070

Rev Date	Amendment	Ву
01 1/12/2021 02 22/12/2021	ISSUE FOR S4.56(2) FOR COORDI ISSUE FOR S4.56 - FOR COORDIN	INATION GL
03 21/01/2022	ISSUE FOR S4.56	GL
Draigat		
Project:		
RESIDENTIAL	. DEVELOPMENT	Г
Address:		
8 Forest Road	Warriewood NSV	V 2102 Australia
Client:		
EQ CONSTRU	JCTIONS	
0 2 5	10	20m
	10	20m
Status:	10	20m
		20m
Status:		20m
Status:	R S4.56	z (
Status:	R S4.56 Floor Plans	z 🔶
Status:	R S4.56	z 🔶
Status:	R S4.56 Floor Plans	z 🔶
Status: ISSUE FO Drawing Title:	R S4.56 Floor Plans Ground Floor F	z 🔶
Status: ISSUE FO Drawing Title: Project No:	R S4.56 Floor Plans Ground Floor F Drawing No:	z 🔶 Plan - West
Status: ISSUE FO Drawing Title: Project No:	R S4.56 Floor Plans Ground Floor F Drawing No:	z 🔶 Plan - West Revision:
Status: ISSUE FO Drawing Title: Project No:	R S4.56 Floor Plans Ground Floor F	z 🔶 Plan - West
Status: ISSUE FO Drawing Title: Project No:	R S4.56 Floor Plans Ground Floor F Drawing No: A100.2	z 🔶 Plan - West Revision: 05
Status: ISSUE FO Drawing Title: Project No: Pn_0800 Date:	R S4.56 Floor Plans Ground Floor F Drawing No: A100.2 Checked: Drawn:	z 💮 Plan - West Revision: 05 Scale@A1:
Status: ISSUE FO Drawing Title: Project No: Pn_0800	R S4.56 Floor Plans Ground Floor F Drawing No: A100.2 Checked: Drawn:	z 🔶 Plan - West Revision: 05
Status: ISSUE FO Drawing Title: Project No: Pn_0800 Date:	R S4.56 Floor Plans Ground Floor F Drawing No: A100.2 Checked: Drawn:	z 💮 Plan - West Revision: 05 Scale@A1:
Status: ISSUE FO Drawing Title: Project No: Pn_0800 Date:	R S4.56 Floor Plans Ground Floor F Drawing No: A100.2 Checked: Drawn:	z 💮 Plan - West Revision: 05 Scale@A1:
Status: ISSUE FO Drawing Title: Project No: Pn_0800 Date:	R S4.56 Floor Plans Ground Floor F Drawing No: A100.2 Checked: Drawn:	z 💮 Plan - West Revision: 05 Scale@A1:
Status: ISSUE FO Drawing Title: Project No: Pn_0800 Date:	R S4.56 Floor Plans Ground Floor F Drawing No: A100.2 Checked: Drawn:	z 🕞 Plan - West Revision: 05 Scale@A1:
Status: ISSUE FO Drawing Title: Project No: Pn_0800 Date:	R S4.56 Floor Plans Ground Floor F Drawing No: A100.2 Checked: Drawn:	z 🕞 Plan - West Revision: 05 Scale@A1:
Status: ISSUE FO Drawing Title: Project No: Pn_0800 Date:	R S4.56 Floor Plans Ground Floor F Drawing No: A100.2 Checked: Drawn:	z 🕞 Plan - West Revision: 05 Scale@A1:
Status: ISSUE FO Drawing Title: Project No: Pn_0800 Date:	R S4.56 Floor Plans Ground Floor F Drawing No: A100.2 Checked: Drawn:	z 💮 Plan - West Revision: 05 Scale@A1:
Status: ISSUE FO Drawing Title: Project No: Pn_0800 Date: 11/02/2022	R S4.56 Floor Plans Ground Floor F Drawing No: A100.2 Checked: Drawn: PD GL	z $$
Status: ISSUE FO Drawing Title: Project No: Pn_0800 Date: 11/02/2022	R S4.56 Floor Plans Ground Floor F Drawing No: A100.2 Checked: Drawn:	z $$
Status: ISSUE FO Drawing Title: Project No: Pn_0800 Date: 11/02/2022	R S4.56 Floor Plans Ground Floor F Drawing No: A100.2 Checked: Drawn: PD GL	z $$
Status: ISSUE FO Drawing Title: Project No: Pn_0800 Date: 11/02/2022	R S4.56 Floor Plans Ground Floor F Drawing No: A100.2 Checked: Drawn: PD GL Checked: Drawn: PD GL Checked: Drawn: Checked: Drawn: D GL	z Ćo Plan - West Revision: 05 Scale@A1: 1:200
Status: ISSUE FO Drawing Title: Project No: Pn_0800 Date: 11/02/2022	R S4.56 Floor Plans Ground Floor F Drawing No: A100.2 Checked: Drawn: PD GL OF GL Checked: Drawn: PD GL Checked: Drawn: PD GL	z Ć
Status: ISSUE FO Drawing Title: Project No: Pn_0800 Date: 11/02/2022 I R C ARCHITECT 11 Egerton S P: 02 9648 6	R S4.56 Floor Plans Ground Floor F Drawing No: A100.2 Checked: Drawn: PD GL Checked: Drawn: PD GL Checked: Drawn: Checked: Drawn: D GL	z Ć

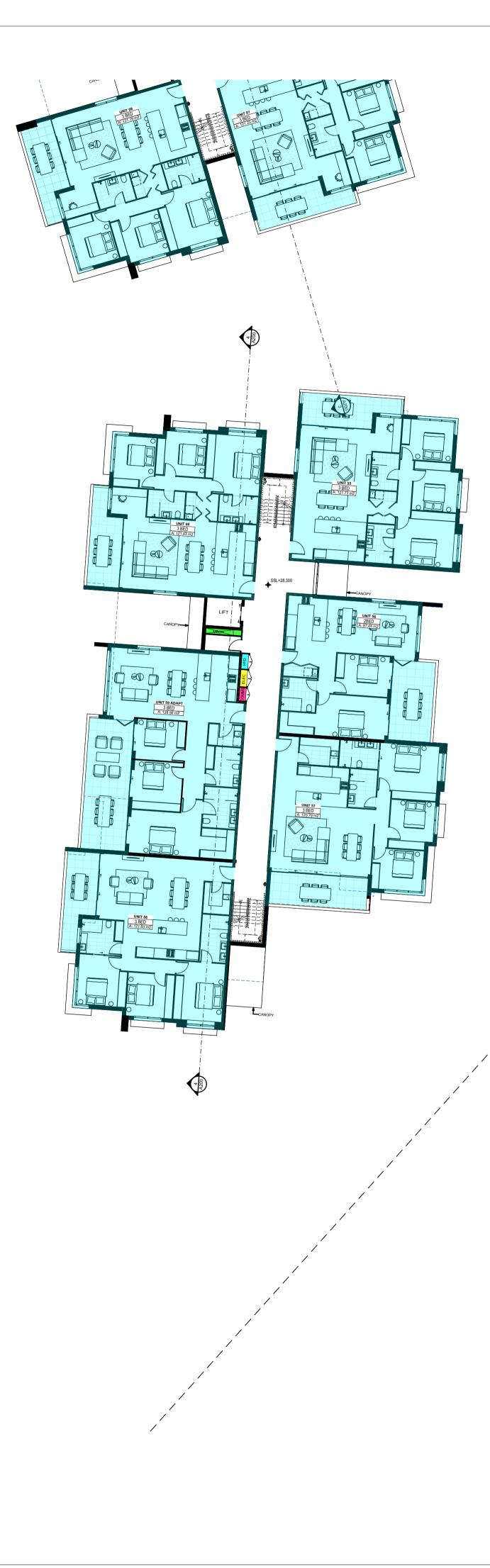




	 ALL DIMENSIONS AND SIZES ARE IN MILLIMETRES. DO NOT SCALE DRAWINGS. PREFERENCES OF DIMENSIONED MEASUREMENT TO BE TAKEN OVER SCALED MEASUREMENTS. ALL WALL THICKNESSES DIMENSIONED OR NOTED ARE NOMINAL SIZES ONLY. INFORMATION INDICATED IN THIS DOCUMENT MAY BE CRUCIAL TO THE SAFE AND PROPER FUNCTIONING OF THE PROJECT. DO NOT ALTER ANY ASPECT WITHOUT REFERENCE TO THE ARCHITECT. READ THIS DRAWING IN CONJUNCTION WITH RELEVANT CONSULTANT DRAWINGS AND SPECIFICATIONS. INFORM THE ARCHITECT OF ANY DISCREPANCIES THE WORK IS TO BE COMPLETED IN ACCORDANCE WITH THE NATIONAL CONSTRUCTION CODE OF AUSTRALIA, AUSTRALIAN STANDARDS, SAA CODES AND ALL RELEVANT CONDITIONS BY-LAW THE BUILDING / MANUFACTURER SHALL CHECK AND VERIFY ALL DIMENSIONS, RL GROUNDLINES AND CONSTRUCTION METHODS PRIOR TO COMMENCEMENT OF WORK. A COPY OF THIS PLAN IS TO BE SUBMITTED BY THE PROPRIETOR TO THE WATERBOARD FOR APPROVAL AS REQUIRED BY THE LOCAL COUNCIL. THIS DRAWING IS PROTECTED BY COPYRIGHT. IT MAY ONLY BE USED FOR THE PURPOSE FOR WHICH IT IS ISSUED
	 S4.56 Changes DA Approved Building Line DA Approved Balcony Line INEXPECTIVE SCIENCE INEX PLAN IS TO BE READ IN INEX PLAN IS TO BE READ IN CONJUNCTION WITH LOD 2022/0070
	Rev Date Amendment By 01 22/12/2021 ISSUE FOR \$4.56 - FOR COORDINATION JB,GL 02 21/01/2022 ISSUE FOR \$4.56 JB,GL
	Project: RESIDENTIAL DEVELOPMENT Address: 8 Forest Road Warriewood NSW 2102 Australia Client: EQ CONSTRUCTIONS 0 2 5 10 20m
	Status: ISSUE FOR S4.56 Drawing Title: Floor Plans Level 1 - East Project No: Drawing No: Revision: Pn_0800 A101.1 04 Date: Checked: Drawn: Scale@A1: 11/02/2022 PD JB,GL 1:200
	ARCHITECTURE DESIGN STUDIO (NSW) PTY LTD 11 Egerton Street, Silverwater, NSW 2128 P: 02 9648 6663 I F: 02 9648 6664

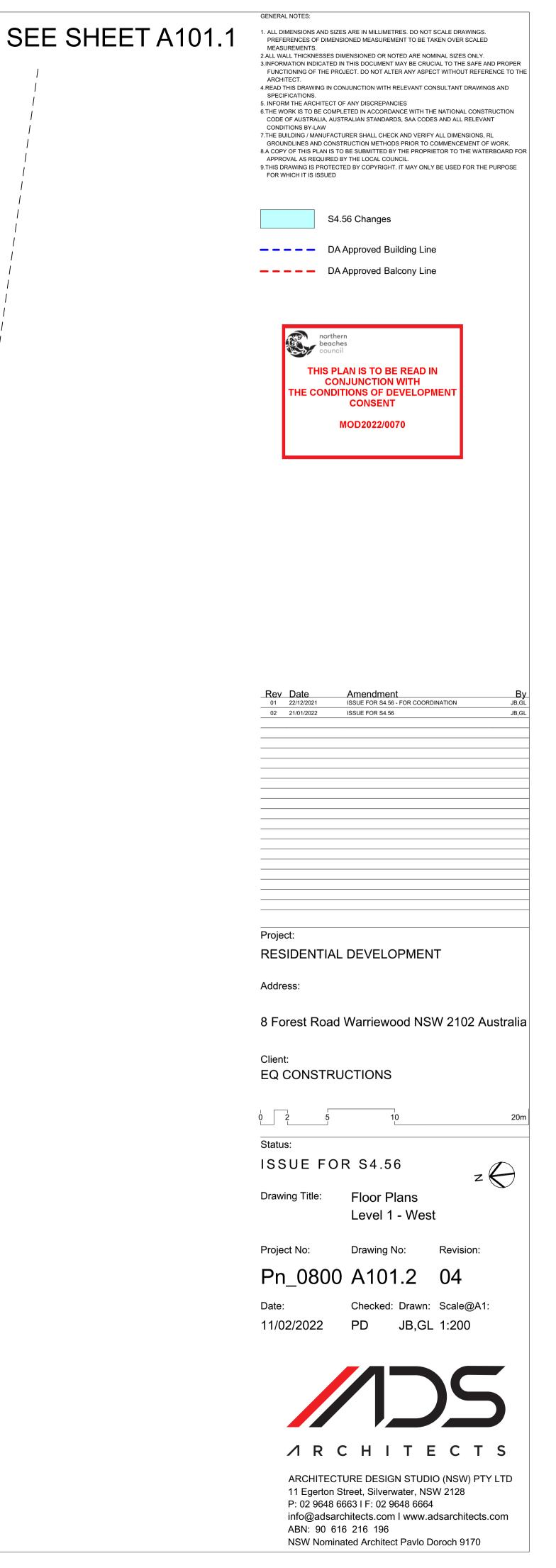
GENERAL NOTES:

info@adsarchitects.com I www.adsarchitects.com ABN: 90 616 216 196 NSW Nominated Architect Pavlo Doroch 9170



FOR CONTINUATION SEE SHEET A101.1









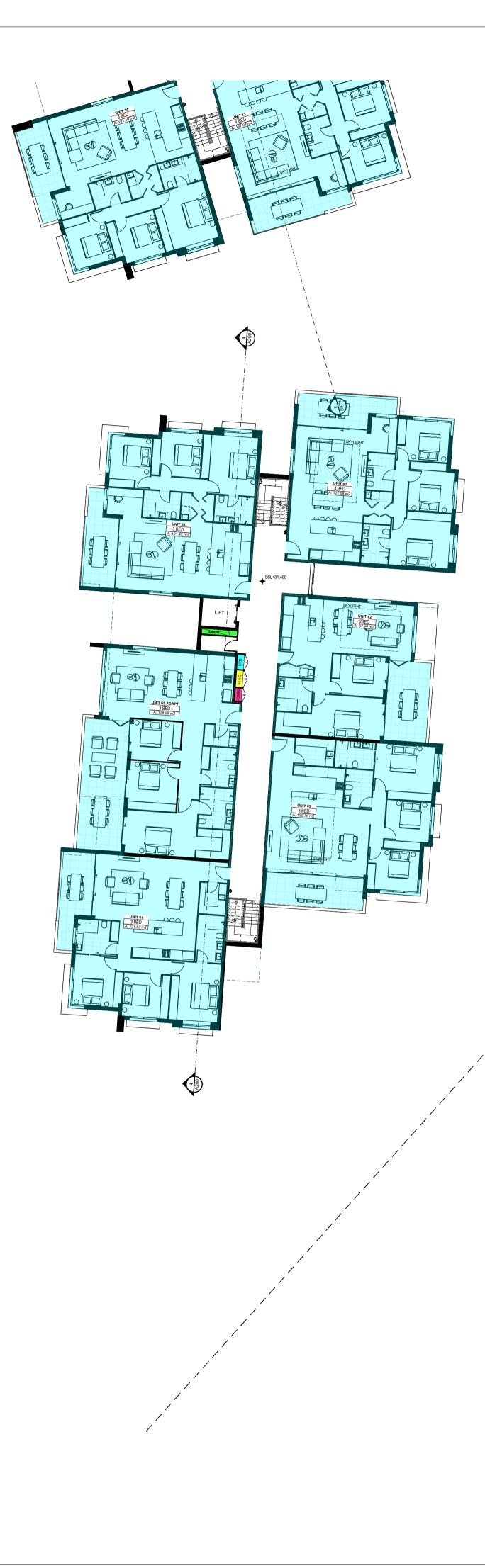


FOR CONTINUATION SEE SHEET A102.2

	 ALL DIMENSIONS AND SIZES ARE IN MILLIMETRES. DO NOT SCALE DRAWINGS. PREFERENCES OF DIMENSIONED MEASUREMENT TO BE TAKEN OVER SCALED MEASUREMENTS. ALL WALL THICKNESSES DIMENSIONED OR NOTED ARE NOMINAL SIZES ONLY. INFORMATION INDICATED IN THIS DOCUMENT MAY BE CRUCIAL TO THE SAFE AND PROPER FUNCTIONING OF THE PROJECT. DO NOT ALTER ANY ASPECT WITHOUT REFERENCE TO THE ARCHITECT. READ THIS DRAWING IN CONJUNCTION WITH RELEVANT CONSULTANT DRAWINGS AND SPECIFICATIONS. INFORM THE ARCHITECT OF ANY DISCREPANCIES THE WORK IS TO BE COMPLETED IN ACCORDANCE WITH THE NATIONAL CONSTRUCTION CODE OF AUSTRALIA, AUSTRALIAN STANDARDS, SAA CODES AND ALL RELEVANT CONDITIONS BY-LAW THE BUILDING / MANUFACTURER SHALL CHECK AND VERIFY ALL DIMENSIONS, RL GROUNDLINES AND CONSTRUCTION METHODS PRIOR TO COMMENCEMENT OF WORK. A COPY OF THIS PLAN IS TO BE SUBMITTED BY THE PROPRIETOR TO THE WATERBOARD FOR APPROVAL AS REQUIRED BY THE LOCAL COUNCIL. THIS DRAWING IS PROTECTED BY COPYRIGHT. IT MAY ONLY BE USED FOR THE PURPOSE FOR WHICH IT IS ISSUED
	 S4.56 Changes DA Approved Building Line DA Approved Balcony Line INTERPORT OF CONTRUMERTING ADDRESSION INTER PLAN IS TO BE READ IN CONJUNCTION WITH THE CONDITIONS OF DEVELOPMENT CONSENT INDD2022/0070
	Rev Date Amendment By 01 22/12/2021 ISSUE FOR \$4.56 - FOR COORDINATION JB,GL 02 21/01/2022 ISSUE FOR \$4.56 JB,GL
	Project: RESIDENTIAL DEVELOPMENT Address:
	8 Forest Road Warriewood NSW 2102 Australia Client: EQ CONSTRUCTIONS 0 2 5 10 20m Status: I S S U E F O R S 4.56 Drawing Title: Floor Plans Level 2 - East Project No: Drawing No: Revision: Pn_0800 A102.1 04
	Date: Checked: Drawn: Scale@A1: 11/02/2022 PD JB,GL 1:200

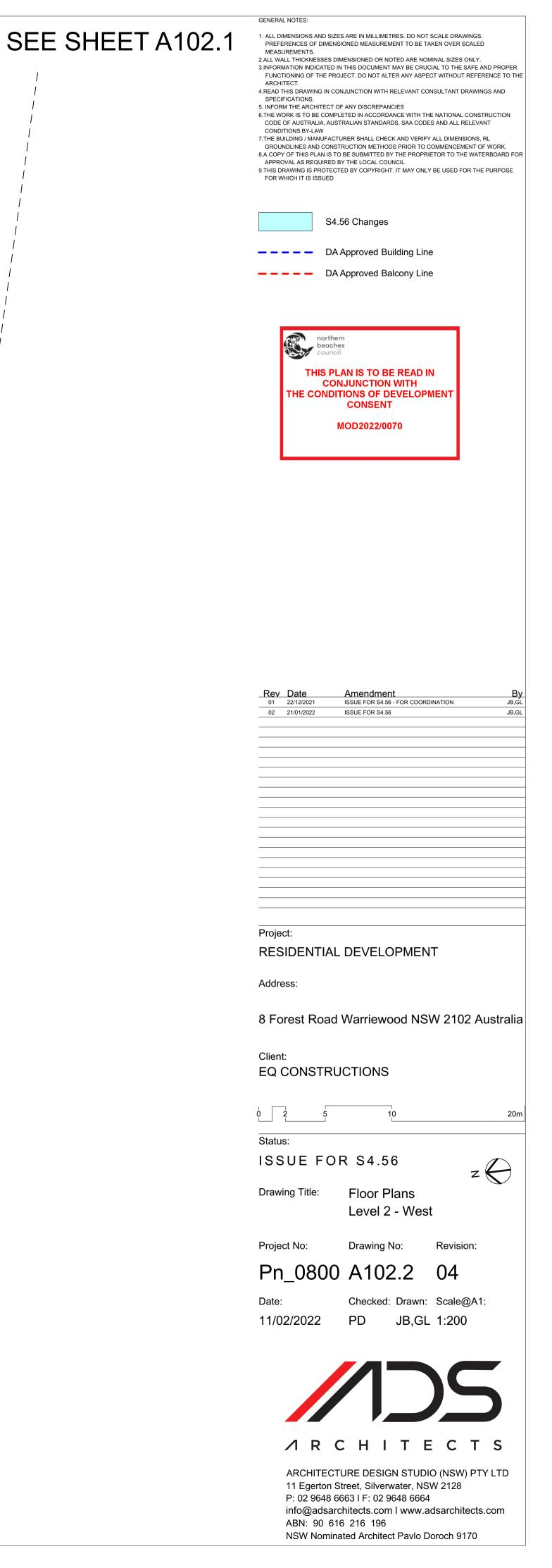
GENERAL NOTES:

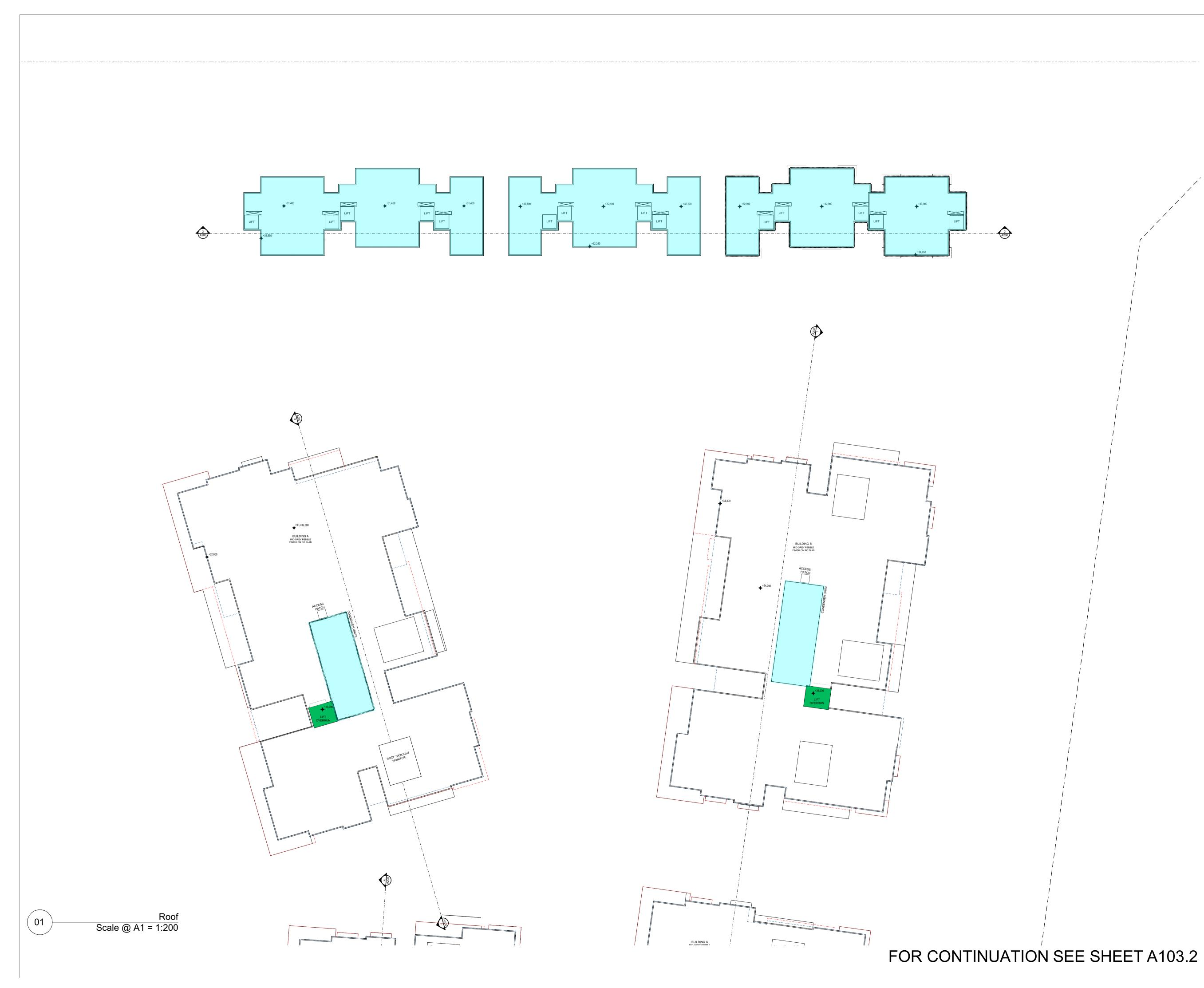
info@adsarchitects.com I www.adsarchitects.com ABN: 90 616 216 196 NSW Nominated Architect Pavlo Doroch 9170



FOR CONTINUATION SEE SHEET A102.1



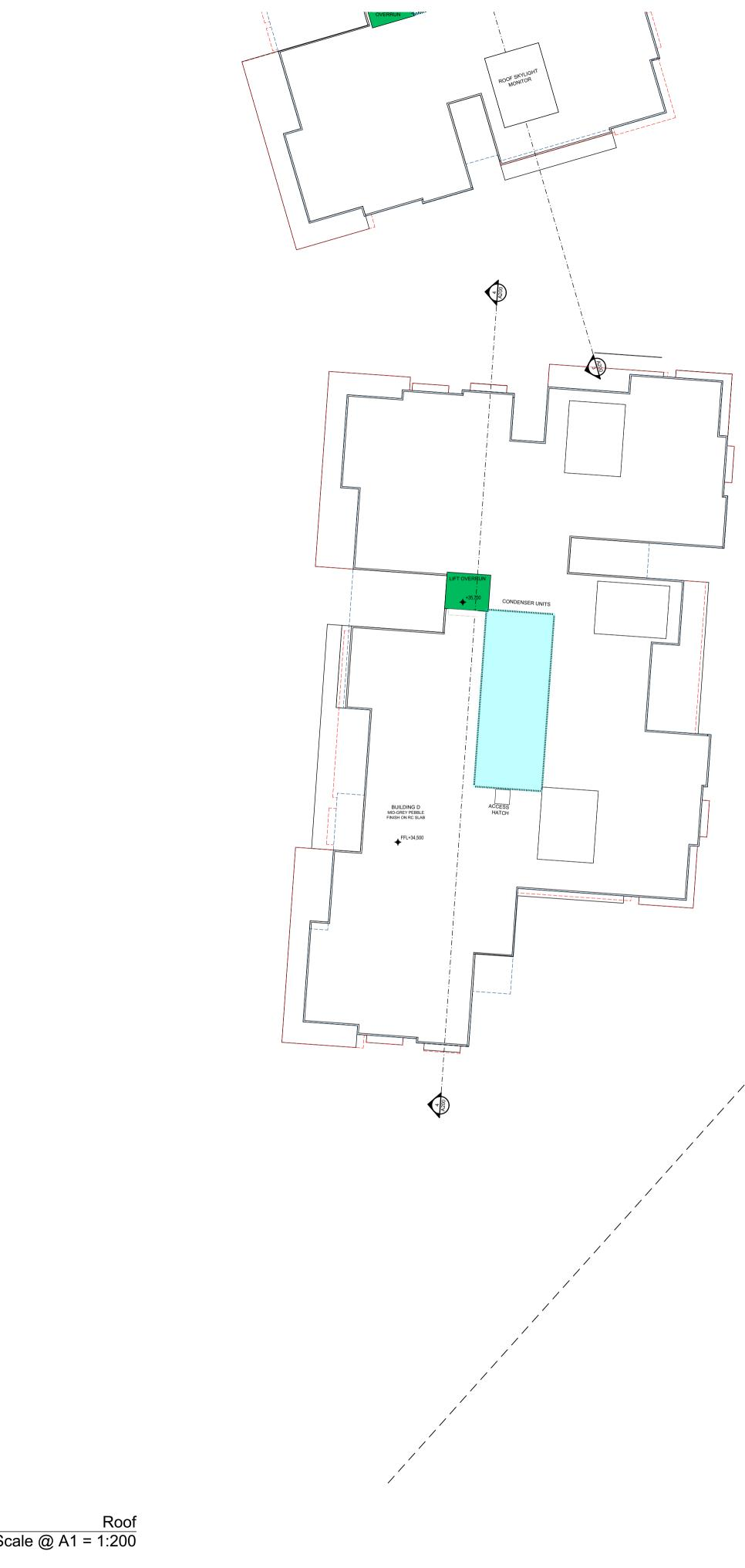




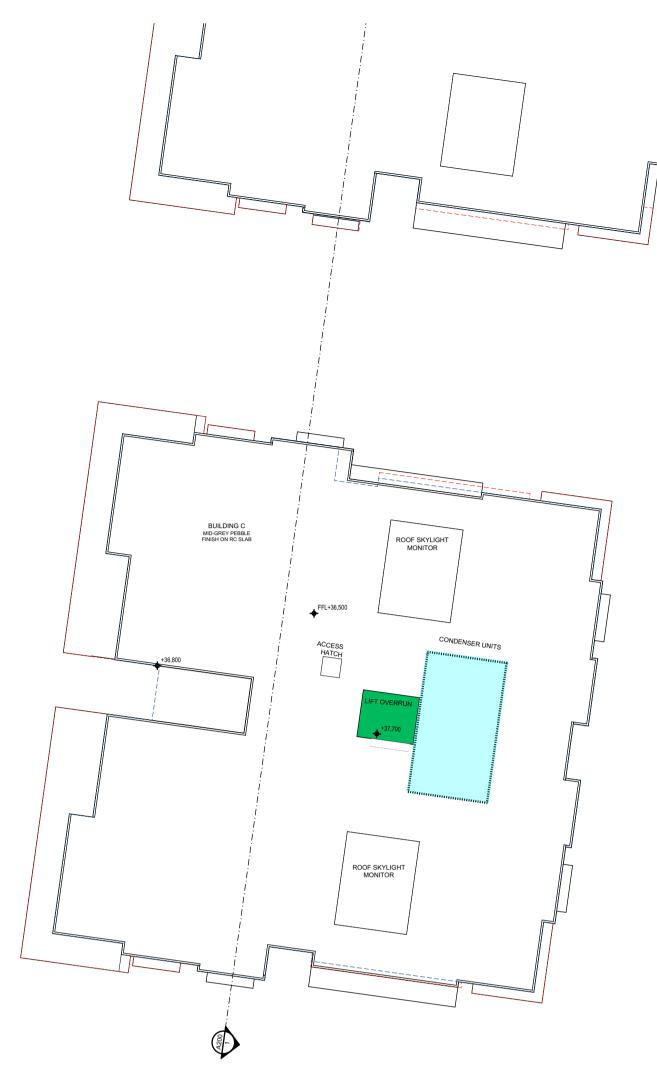
	 ALL DIMENSIONS AND SIZES ARE IN MILLIMETRES. DO NOT SCALE DRAWINGS. PREFERENCES OF DIMENSIONED MEASUREMENT TO BE TAKEN OVER SCALED MEASUREMENTS. ALL WALL THICKNESSES DIMENSIONED OR NOTED ARE NOMINAL SIZES ONLY. INFORMATION INDICATED IN THIS DOCUMENT MAY BE CRUCIAL TO THE SAFE AND PROPER FUNCTIONING OF THE PROJECT. DO NOT ALTER ANY ASPECT WITHOUT REFERENCE TO THE ADDUMENT.
	ARCHITECT. 4.READ THIS DRAWING IN CONJUNCTION WITH RELEVANT CONSULTANT DRAWINGS AND SPECIFICATIONS. 5. INFORM THE ARCHITECT OF ANY DISCREPANCIES 6.THE WORK IS TO BE COMPLETED IN ACCORDANCE WITH THE NATIONAL CONSTRUCTION
	CODE OF AUSTRALIA, AUSTRALIAN STANDARDS, SAA CODES AND ALL RELEVANT CONDITIONS BY-LAW 7.THE BUILDING / MANUFACTURER SHALL CHECK AND VERIFY ALL DIMENSIONS, RL GROUNDLINES AND CONSTRUCTION METHODS PRIOR TO COMMENCEMENT OF WORK. 8.A COPY OF THIS PLAN IS TO BE SUBMITTED BY THE PROPRIETOR TO THE WATERBOARD FOR
	APPROVAL AS REQUIRED BY THE LOCAL COUNCIL. 9.THIS DRAWING IS PROTECTED BY COPYRIGHT. IT MAY ONLY BE USED FOR THE PURPOSE FOR WHICH IT IS ISSUED
	S4.56 Changes
	 DA Approved Building Line DA Approved Balcony Line
	northern
	THIS PLAN IS TO BE READ IN
	CONJUNCTION WITH THE CONDITIONS OF DEVELOPMENT CONSENT
	MOD2022/0070
 	Rev Date Amendment By 01 22/12/2021 ISSUE FOR \$4.56 - FOR COORDINATION JB,GL 02 21/01/2022 ISSUE FOR \$4.56 JB,GL
	Project:
	RESIDENTIAL DEVELOPMENT
	Address:
	8 Forest Road Warriewood NSW 2102 Australia
	Client: EQ CONSTRUCTIONS
	0 2 5 10 20m Status:
	ISSUE FOR S4.56
	Drawing Title: Floor Plans Roof Level - East
	Project No: Drawing No: Revision:
	Pn_0800 A103.1 03
	Date: Checked: Drawn: Scale@A1: 11/02/2022 PD JB,GL 1:200
	✓ R C H I T E C T S
	ARCHITECTURE DESIGN STUDIO (NSW) PTY LTD 11 Egerton Street, Silverwater, NSW 2128
	P: 02 9648 6663 F: 02 9648 6664

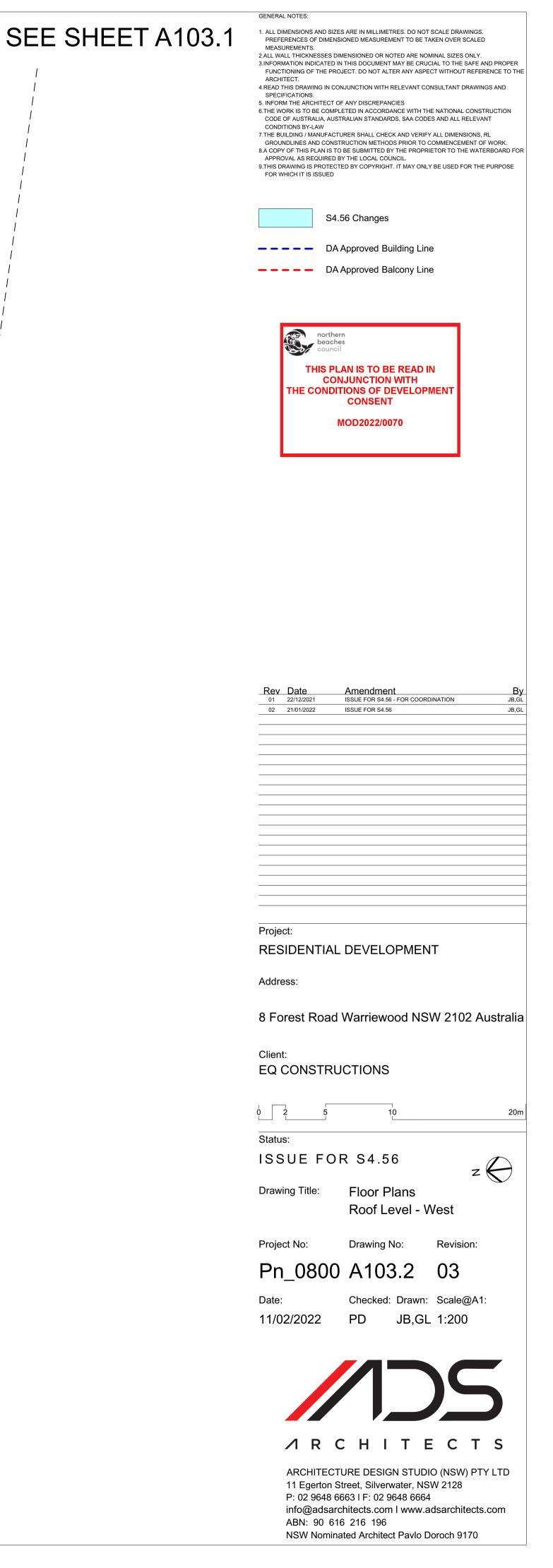
GENERAL NOTES:

info@adsarchitects.com I www.adsarchitects.com ABN: 90 616 216 196 NSW Nominated Architect Pavlo Doroch 9170

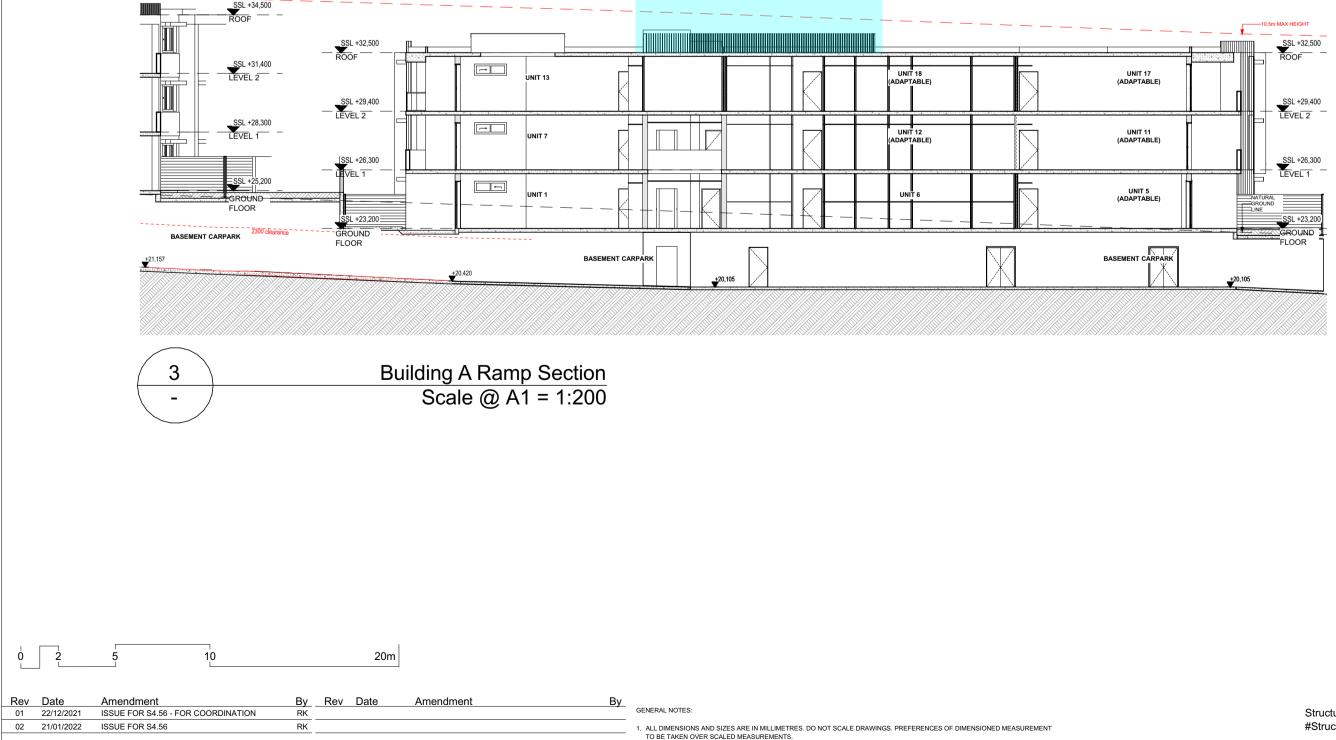


FOR CONTINUATION SEE SHEET A103.1



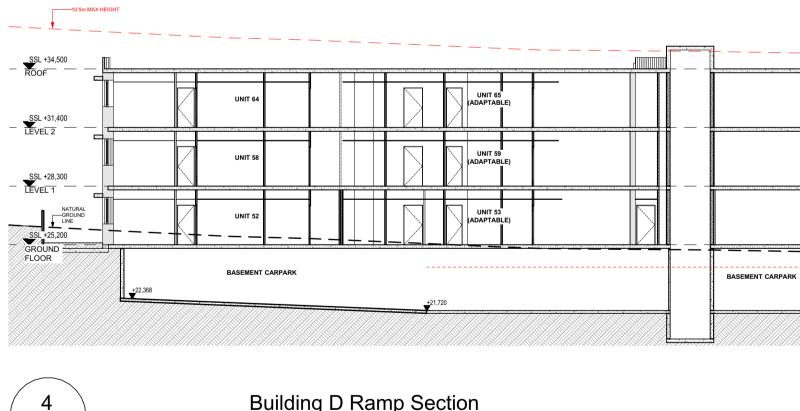






0 2

 GENERAL NOTES:
 1. ALL DIMENSIONS AND SIZES ARE IN MILLIMETRES. DO NOT SCALE DRAWINGS. PREFERENCES OF DIMENSIONED MEASUREMENT
 TO BE TAKEN OVER SCALED MEASUREMENTS.
 2. ALL WALL THICKNESSES DIMENSIONED OR NOTED ARE NOMINAL SIZES ONLY.
 3.INFORMATION INDICATED IN THIS DOCUMENT MAY BE CRUCIAL TO THE SAFE AND PROPER FUNCTIONING OF THE PROJECT. DO
 NOT ALTER ANY ASPECT WITHOUT REFERENCE TO THE ARCHITECT.
 4. READ THIS DRAWING IN CONJUNCTION WITH RELEVANT CONSULTANT DRAWINGS AND SPECIFICATIONS.
 5. INFORM THE ARCHITECT OF ANY DISCREPANCIES
 6. THE WORK IS TO BE COMPLETED IN ACCORDANCE WITH THE NATIONAL CONSTRUCTION CODE OF AUSTRALIA, AUSTRALIAN
 STANDARDS, SAA CODES AND ALL RELEVANT CONDITIONS BY-LAW
 7.THE BUILDING / MANUFACTURER SHALL CHECK AND VERIFY ALL DIMENSIONS, RL GROUNDLINES AND CONSTRUCTION
 METHODS PRIOR TO COMMENCEMENT OF WORK.
 8.A COPY OF THIS PLAN IS TO BE SUBMITTED BY THE PROPRIETOR TO THE WATERBOARD FOR APPROVAL AS REQUIRED BY THE
 LOCAL COUNCIL. LOCAL COUNCIL. 9.THIS DRAWING IS PROTECTED BY COPYRIGHT. IT MAY ONLY BE USED FOR THE PURPOSE FOR WHICH IT IS ISSUED



Building D Ramp Section Scale @ A1 = 1:200

ISSUE FOR S4.56

Structural Engineer: #Structural Engineer

Mechanical Services:

#Mechanical Engineer

Electrical Services:

#Electrical Engineer

Hydraulic Services:

Fire Services:

#Fire Engineer

BCA Logic

#Hydraulic Engineer

#Principal Certifying Authority

Principal Certifying Authoriry:

Landscape Architect: Site Design Studios

Acoustic Engineer: BCA and Access Consultant: #Acoustic Engineer

-

Project: RESIDENTIAL DEVELOPMENT Client: EQ CONSTRUCTIONS

Address:

Project No:	Pr
Checked:	Dr
PD	R
Scale@A1:	1:
Date:	11

8 Forest Road Warriewood NSW 2102 Australia



Drawing Title: Sections Sections



Drawing No:



Revision:










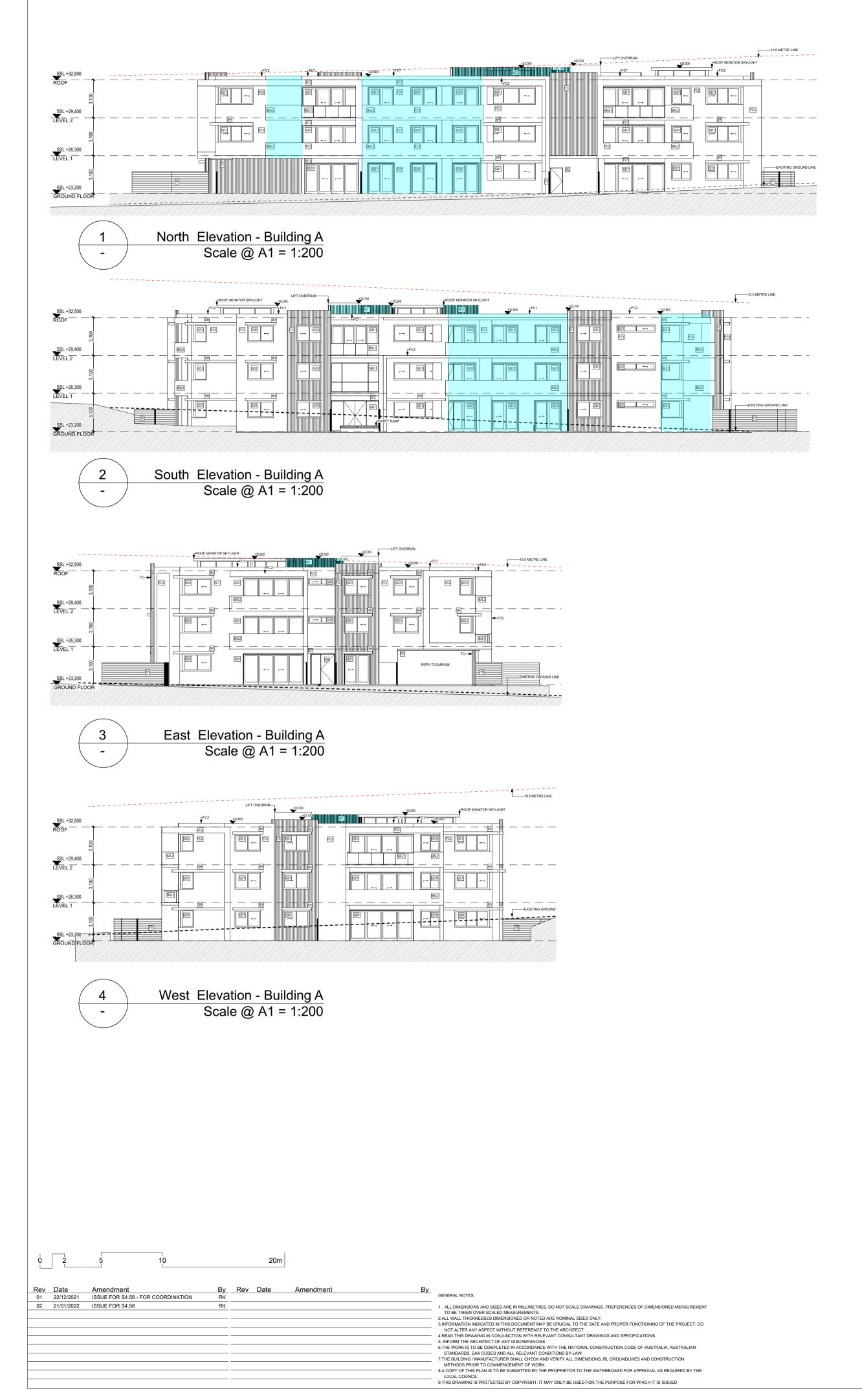
A200

_____ _ _ _ _ _ _ SSL +31,400 FLOOR

2300 clearance

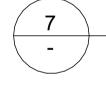
+20,942





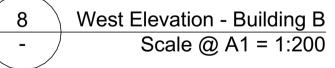






East Elevation - Building B Scale @ A1 = 1:200





ISSUE FOR S4.56

Structural Engineer: #Structural Engineer

Hydraulic Services: #Hydraulic Engineer

Fire Services:

#Fire Engineer

#Principal Certifying Authority Landscape Architect:

Site Design Studios

Principal Certifying Authoriry:

Project: RESIDENTIAL DEVELOPMENT Client: EQ CONSTRUCTIONS

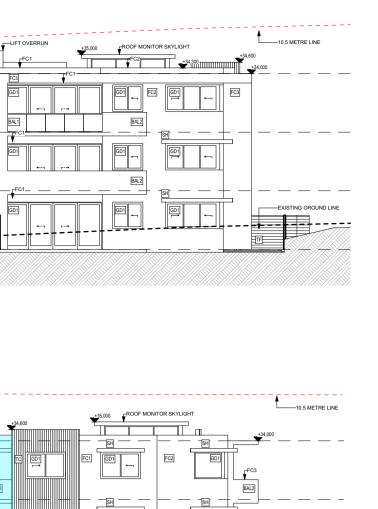
Mechanical Services: #Mechanical Engineer

Electrical Services: #Electrical Engineer

Acoustic Engineer: BCA and Access Consultant: BCA Logic #Acoustic Engineer

Address: 8 Forest Road Warriewood NSW 2102 Australia

Project No: Pn_0800 Checked: Drawn: PD RK Scale@A1: 1:200 Date:



___*__

OVERRUN

BAL2

BAL2

LEGEND

- AL1 ALUMINIUM AWING DULUX MONUMENT POWER COAT
 BAL1 BALUSTRADE GLASS FOR APARTMENTS
 BAL2 BALUSTRADE SOLID FOR APARTMENTS
 BAL3 BALUSTRADE GLASS FOR TOWNHOUSES
 C01 CONCRETE FINISH
 CANODY

- CA CANOPY FC1 FIBRECEMENT CLADDING - DULUX OOLONG
- FC2 FIBRECEMENT CLADDING DULUX TINKER FC3 FIBRECEMENT CLADDING - DULUX WHITE
- GD1 GLAZING DOOR / WINDOW
- HD HINGED DOOR
- L01 HORIZONTAL LOUVRES-TIMBER LOOK MC1 ALUMINIUM LOUVER WHITE
- MC2 METAL CLADDING (ALUMINIUM SLATS/ BATTENS TIMBER LOOK) **P01** RENDER AND PAINT (DULUX WHITE CHINA)
- SC SANDSTONE CLADDING
- SH SUNSHADING
- SH2 SUNSHADING TIMBER LOOK TC ALUMINIUM CLADDING - TIMBER LOOK
- TF FENCE (ALUMINIUM SLATS TIMBER LOOK)

S4.56 Changes

northern beaches council

THIS PLAN IS TO BE READ IN **CONJUNCTION WITH** THE CONDITIONS OF DEVELOPMENT CONSENT

MOD2022/0070



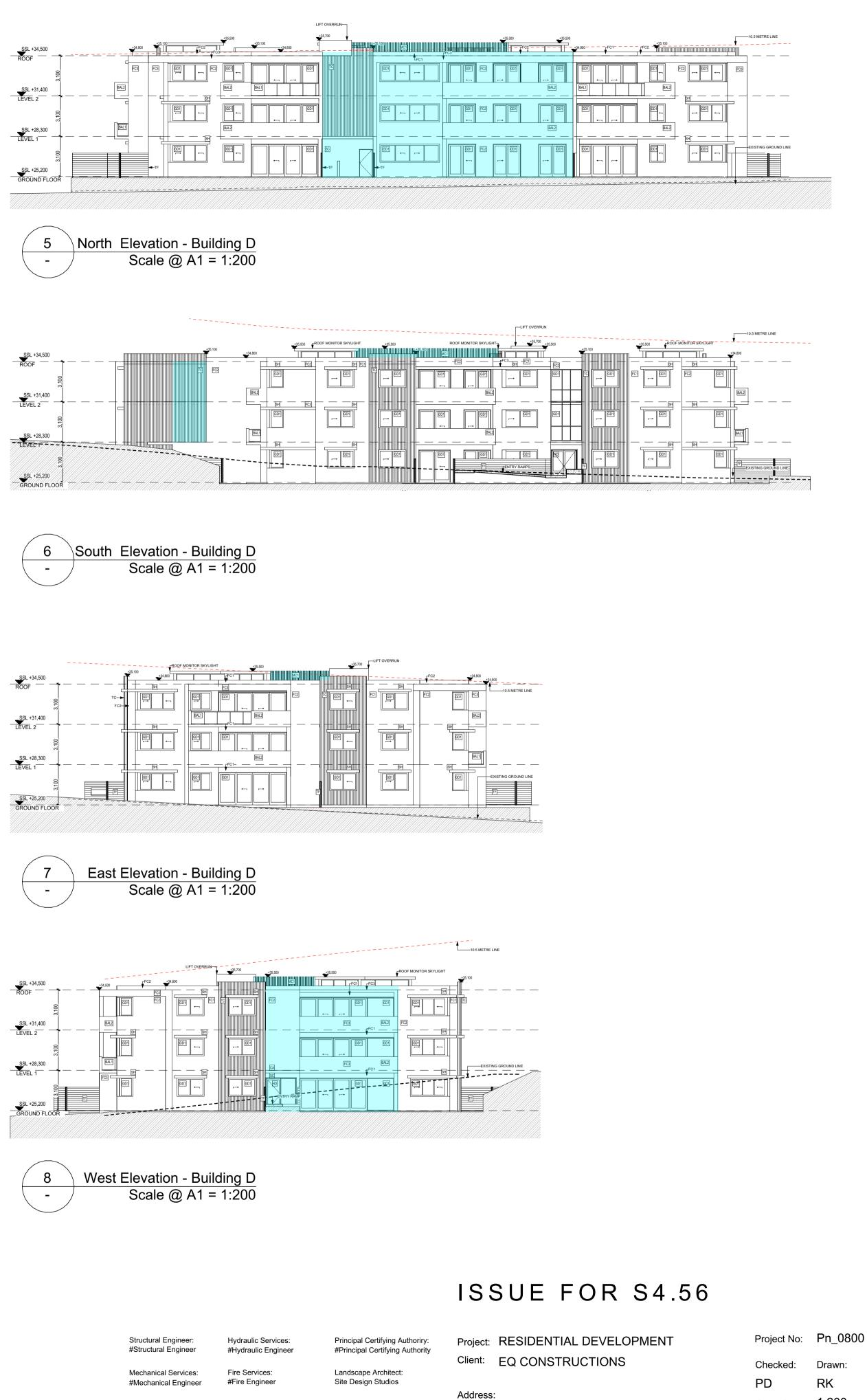






ARCHITECTURE DESIGN STUDIO (NSW) PTY LTD 11 Egerton Street, Silverwater, NSW 2128 P: 02 9648 6663 I F: 02 9648 6664 info@adsarchitects.com I www.adsarchitects.com ABN: 90 616 216 196 ABN: 90 616 216 196 ABN: 90 616 216 196





Electrical Services: #Electrical Engineer

BCA and Access Consultant: BCA Logic

Acoustic Engineer: #Acoustic Engineer

8 Forest Road Warriewood NSW 2102 Australia

LEGEND

- AL1 ALUMINIUM AWING DULUX MONUMENT POWER COAT
 BAL1 BALUSTRADE GLASS FOR APARTMENTS
 BAL2 BALUSTRADE SOLID FOR APARTMENTS
 BAL3 BALUSTRADE GLASS FOR TOWNHOUSES
 C01 CONCRETE FINISH
 CANODY

- CA CANOPY
- FC1 FIBRECEMENT CLADDING DULUX OOLONG FC2 FIBRECEMENT CLADDING - DULUX TINKER
- FC3 FIBRECEMENT CLADDING DULUX WHITE
- GD1 GLAZING DOOR / WINDOW HD HINGED DOOR
- LOI HORIZONTAL LOUVRES-TIMBER LOOK MC1 ALUMINIUM LOUVER WHITE MC2 METAL CLADDING (ALUMINIUM SLATS/ BATTENS TIMBER LOOK)
- **P01** RENDER AND PAINT (DULUX WHITE CHINA)
- SC SANDSTONE CLADDING
- SH SUNSHADING SH2 SUNSHADING - TIMBER LOOK
- TC ALUMINIUM CLADDING TIMBER LOOK
- TF FENCE (ALUMINIUM SLATS TIMBER LOOK)

S4.56 Changes northern beaches council

THIS PLAN IS TO BE READ IN **CONJUNCTION WITH** THE CONDITIONS OF DEVELOPMENT CONSENT

MOD2022/0070



Scale@A1: 1:200

Date:


11/02/2022







ARCHITECTURE DESIGN STUDIO (NSW) PTY LTD 11 Egerton Street, Silverwater, NSW 2128 P: 02 9648 6663 I F: 02 9648 6664 info@adsarchitects.com I www.adsarchitects.com ABN: 90 616 216 196 ABN: 90 616 216 196 ABN: 90 616 216 196



LOCAL COUNCIL. 9.THIS DRAWING IS PROTECTED BY COPYRIGHT. IT MAY ONLY BE USED FOR THE PURPOSE FOR WHICH IT IS ISSUED

0 2

#Electrical Engineer

BCA Logic #Acoustic Engineer 8 Forest Road Warriewood NSW 2102 Australia

Project No: Pn_0800 Checked: Drawn: PD RK Scale@A1: 1:200 11/02/2022 Date:

LEGEND

- AL1 ALUMINIUM AWING DULUX MONUMENT POWER COAT
 BAL1 BALUSTRADE GLASS FOR APARTMENTS
 BAL2 BALUSTRADE SOLID FOR APARTMENTS
 BAL3 BALUSTRADE GLASS FOR TOWNHOUSES
 C01 CONCRETE FINISH
 CANODY

- CA CANOPY FC1 FIBRECEMENT CLADDING - DULUX OOLONG
- FC2 FIBRECEMENT CLADDING DULUX TINKER FC3 FIBRECEMENT CLADDING - DULUX WHITE
- GD1 GLAZING DOOR / WINDOW
- HD HINGED DOOR
- HD HINGED DOOR
 L01 HORIZONTAL LOUVRES-TIMBER LOOK
 MC1 ALUMINIUM LOUVER WHITE
 MC2 METAL CLADDING (ALUMINIUM SLATS/ BATTENS TIMBER LOOK)
- P01 RENDER AND PAINT (DULUX WHITE CHINA) SC SANDSTONE CLADDING
- SH SUNSHADING
- SH2 SUNSHADING TIMBER LOOK TC ALUMINIUM CLADDING - TIMBER LOOK
- TF FENCE (ALUMINIUM SLATS TIMBER LOOK)

S4.56 Changes

northern beaches council

THIS PLAN IS TO BE READ IN **CONJUNCTION WITH** THE CONDITIONS OF DEVELOPMENT CONSENT

MOD2022/0070









ARCHITECTURE DESIGN STUDIO (NSW) PTY LTD 11 Egerton Street, Silverwater, NSW 2128 P: 02 9648 6663 I F: 02 9648 6664 info@adsarchitects.com I www.adsarchitects.com ABN: 90 616 216 196 ABN: 90 616 216 196 NSW Nominated Architect Pavlo Doroch 9170

Project: 8 Forest Rd Warriewood 2102 Client: EQ Construction Project No.: Pn 08000 Date: 09.02.2022



ARCHITECTURE DESIGN STUDIO (NSW) PTY Ltd

ABN: 90 616 216 196 | 11 Egerton Street, Silverwater NSW 2128 |P:02 9648 6663 |F:02 9648 6664|E: info@ad-s.com.au

Note:

1. This schedule is to be read in conjunction with the Architectural Drawings and other schedules and specifications, relevant standards and regulations.

Legend	Description	Colour	Image
AL1	Aluminium Awing	Dulux Monument Power Coat	
BAL 1	Balustrade Glass - Apartments	northern beaches council THIS PLAN IS TO BE READ IN CONJUNCTION WITH	Type:L23007
		THE CONDITIONS OF DEVELOPMENT CONSENT MOD2022/0070	

Project: 8 Forest Rd Warriewood 2102 Client: EQ Construction Project No.: Pn_08000 Date: 09.02.2022



ARCHITECTURE DESIGN STUDIO (NSW) PTY Ltd

ABN: 90 616 216 196 | 11 Egerton Street, Silverwater NSW 2128 |P:02 9648 6663 |F:02 9648 6664|E: info@ad-s.com.au

Legend	Description	Colour	Image
BAL 2	Balustrade Solid Wall - Apartments	FC3 - White	
BAL 3	Balustrade Glass - Townhouses		
C01	Concrete Finish	Concrete Precast	



THIS PLAN IS TO BE READ IN CONJUNCTION WITH THE CONDITIONS OF DEVELOPMENT CONSENT

MOD2022/0070

Project: 8 Forest Rd Warriewood 2102 Client: EQ Construction Project No.: Pn_08000 Date: 09.02.2022



ARCHITECTURE DESIGN STUDIO (NSW) PTY Ltd

Legend	Description	Colour	Image
FC1	Fibre Cement Cladding	Dulux – Oolong	
FC2	Fibre Cement Cladding	Dulux - Tinker	
FC3	Fibre Cement Cladding	Dulux - White Northern beaches council THIS PLAN IS TO BE READ IN CONJUNCTION WITH	
		THE CONDITIONS OF DEVELOPMENT CONSENT MOD2022/0070	Page 3 c

Project: 8 Forest Rd Warriewood 2102 Client: EQ Construction Project No.: Pn_08000 Date: 09.02.2022



ARCHITECTURE DESIGN STUDIO (NSW) PTY Ltd

Legend	Description	Colour	Image
GD1	Glazing Door/ Window	Glass	
LO1	Horizontal Louvres	Timber Look	



Project: 8 Forest Rd Warriewood 2102 Client: EQ Construction Project No.: Pn_08000 Date: 09.02.2022



ARCHITECTURE DESIGN STUDIO (NSW) PTY Ltd

Legend	Description	Colour	Image
MC1	Aluminium Louvres	White	
MC2	Metal Cladding	Aluminium Slats/Battens – Timber Look	
	I	THIS PLAN IS TO BE READ IN CONJUNCTION WITH THE CONDITIONS OF DEVELOPMENT	
		CONSENT MOD2022/0070	

Project: 8 Forest Rd Warriewood 2102 Client: EQ Construction Project No.: Pn_08000 Date: 09.02.2022



ARCHITECTURE DESIGN STUDIO (NSW) PTY Ltd

Legend	Description	Colour	Image
P01	Render And Paint	Dulux White China	
SC	Sandstone Cladding	Sandstone	



Project: 8 Forest Rd Warriewood 2102 Client: EQ Construction Project No.: Pn_08000 Date: 09.02.2022



ARCHITECTURE DESIGN STUDIO (NSW) PTY Ltd

Legend	Description	Colour	Image
SH	Sun shading	P01 – White Render	
SH2	Sun shading	Timber Look	
тс	Aluminium Cladding	Timber Look	
		THIS PLAN IS TO BE READ IN CONJUNCTION WITH THE CONDITIONS OF DEVELOPMENT CONSENT MOD2022/0070	

Project: 8 Forest Rd Warriewood 2102 Client: EQ Construction Project No.: Pn_08000 Date: 09.02.2022



ARCHITECTURE DESIGN STUDIO (NSW) PTY Ltd

Legend	Description	Colour	Image
TF	Fence	Aluminium Slats – Timber Look	

