for

Mr TIM CARSE

1-2/73 LAUDERDALE AVE FAIRLIGHT



# L.G.A: NORTHERN BEACHES COUNCIL (MANLY DCP)

AREA CALCULATIONS

No 1. EXISTING BALCONY AREA APPROX. No 2. EXISTING BALCONY AREA APPROX. TOTAL EXISTING BALCONY AREA APPROX. 8.53 m² 8.08 m² <u>16.61 m²</u>

No 1. PROPOSED BALCONY AREA APPROX. No 2. PROPOSED BALCONY AREA APPROX. 12.00 m² 18.34 m²

NO 2. PROPOSED BALCONY AREA APPROX. 18.34 m<sup>2</sup>
TOTAL PROPOSED BALCONY AREA APPROX. 30.34 m<sup>2</sup>

# **Drawing Schedule**

A.00 ARCHITECTURAL SPECIFICATION E.00 OVERALL SITE PLAN

E.02 EXISTING SITE PLAN

E.03 EXISTING ENTRY FLOOR

P.01 PROPOSED SITE PLAN

P.02 PROPOSED ENTRY & LOWER FLOOR

P.03 PROPOSED ELEVATIONS & SECTION

# **Revision Schedule**

Revision	Drawn By	Date	Amendments
A1	CD	13.01.21	ISSUED FOR DA
A2	JB	25.02.22	REVISED AS PER DA LETTER 28.01.22



# BE ADVISED: SOME CLAUSES IN THIS SPECTIFICATION MAY NOT BE RELEVANT TO THIS PROJECT

#### 1.0 GENERAL

- 1.1 ALL DIMENSIONS SHALL BE CHECKED ON SITE PRIOR TO COMMENCEMENT OF ANY WORK
- 1.2 ALL MATERIALS SHALL COMPLY WITH RELEVANT CURRENT AUSTRALIAN STANDARDS AND UNLESS OTHERWISE STATED ON THE PLANS SHALL BE NEW AND THE BEST OF THE THEIR RESPECTIVE KIND AND SUITABLE FOR THEIR INTENDED PURPOSES.
- 1.3 ALL WORKMANSHIP SHALL COMPLY WITH RELEVANT CURRENT AUSTRALIAN STANDARDS AND TO GOOD TRADE
- 1.4 ALL WORK SHALL BE IN ACCORDANCE WITH REQUIREMENTS OF THE RESPECTIVE AUTHORITY HAVING JURISDICTION OVER THE WORKS.
- 1.5 THE ARCHITECTURAL DRAWINGS SHOULD BE READ IN CONJUNCTION WITH THE SPECIFICATION, SCHEDULES AND CONSULTANTS DRAWINGS THAT FORM PART OF THE CONSTRUCTION DOCUMENTS REFERRED TO IN THE "BUILDING CONTRACT".
- 1.6 DO NOT SCALE FROM DRAWINGS. NOTIFY OF ANY ERRORS OR OMISSIONS BEFORE PROCEEDING WITH ANY WORKS
- 1.7 ENSURE THAT SUBSTRATES ARE SUITABLE FOR THE INTENDED SUBSEQUENT FINISHES. COMMENCEMENT OF WORK ON THE SUBSTRATES IMPLIES ACCEPTANCE BY THE SUBCONTRACTOR OF THE SUBSTRATES ON WHICH FINISHES ARE APPLIED.
- 1.8 CONTRACTOR IS TO SUPPLY ALL EQUIPMENT NECESSARY FOR THE COMPLETION OF THE RESPECTIVE
- 1.9 CONTRACTOR IS RESPONSIBLE FOR THE PROGRESSIVE CLEAN UP DURING AND AFTER THE COMPLETION OF RESPECTIVE WORKS

#### 2.0 EARTHWORKS

- 2.1 UNLESS OTHERWISE STATED, REMOVE TOPSOIL TO A MINIMUM DEPTH OF 200mm INCLUDING ALL ROOTS, AND OTHER MATTER, AND REQUIRED BY THE SOIL CONDITION AND/OR BUILDER. PROVIDE SUITABLE CLEAN FILL AND COMPACT IN LAYERS NOT GREATER THAN 300mm TO REDUCE LEVELS AS SHOWN.
- 2.2 DO EXCAVATE SERVICES TRENCHES WITHIN AN ANGLE OF 45 DEGREES DOWN FROM THE BOTTOM EDGE OF THE FOOTING.
- 2.3 ALL RETAINING WALLS TO BE TREATED WITH SELECTED WATERPROOFING AGENT

#### 3.0 CONCRETE

- 3.1 ALL CONCRETE REINFORCEMENT AND FORMWORK SHALL BE TO STRUCTURAL ENGINEERS DETAILS, RELEVANT BUILDING CODES AND STANDARDS
- 3.2 THE FOOTING AND SLAB CONSTRUCTION IS TO COMPLY WITH AS 2870
- 3.3 PROVIDE A PROPRIETARY VAPOUR BARRIER WHICH CONSISTS OF HIGH IMPACT RESISTANT POLYTHENE FILM MIN 0.2mm THICK WHICH HAS BEEN PIGMENTED AND BRANDED BY THE MANUFACTURER

## 4.0 TERMITE PROTECTION:

- PROVIDE ANTI-TERMITE TREATMENT UNDER THE BUILDING AREAS IN ACCORDANCE WITH AS 2057, AS3660.1 AND APPENDIX D, FOR RETICULATED SYSTEMS.
- 4.2 BUILDER SHALL PROVIDE APPROVED ANTI-TERMITE TREATMENT IN ACCORDANCE WITH RELEVANT AUSTRALIAN STANDARD CODES

## 5.0 BRICKWORK

- 5.1 BRICK WORK SHALL COMPLY WITH: AS 3700 MASONRY CODE AS A123 MASONRY CODE
- 5.2 BRICK GAUGE 7 STANDARD COURSES = 600mm. MORTAR FOR MASONRY CONSTRUCTION
- 5.3 TIES SHALL BE 3.5mm DIAMETER GALVANIZED WIRE KINKED FOR AND BUILT IN EVERY 5TH COURSE AT APPROXIMATELY 900mm CENTRES, WITH ADDITIONAL TIES AT THE RATE OF 1 TIE/300mm HEIGHT OF OPENINGS AND VERTICAL CONTROL JOINTS AND WITHIN 150mm OF OPENINGS. BUILD TIES INTO EACH LEAF AT LEAST 50mm.
- 5.4 VERTICAL CONTROL JOINTS SHALL BE 10mm WIDE FILLED AT COMPLETION WITH A CONTINUOUS FILLER STRIP
- 5.5 CAVITIES TO BE KEPT CLEAR OF MORTAR. PROVIDE CAVITY BOARDS. TEMPORARILY OMIT BRICKS TO PERMIT RAKING OUT OF CAVITY BOTTOMS.
- 5.6 FORM WEEP HOLES EVERY FOURTH PERPEND ABOVE FLASHING AND CAVITY FILL KEEP CLEAR OF MORTAR. DO LOCATE WEEPHOLES CLOSER THAN 500mm TO JOINTS IN DAMP PROOF COURSES OR FLASHING.
- 5.7 PROVIDE DAMP PROOF COURSES (DPC) IN THE BOTTOM 3 COURSES OF BRICK WORK AND SLAB AND/OR FOOTINGS. DPC ADDITIVE SHALL BE CLEAR IN ALL FACEWORK.
- 5.8 SETOUT BRICKWORK ACCURATELY, PLUMP, LEVEL AND PROPERLY BONDED. RISING WORK TO BE RAKED BACK, JAMBS, REVEALS, CORNERS, PERPENDS, ETC TO BE TRUE, PLUMB AND IN LINE WITH PERPENDS TRUE LINE. SETOUT DOOR FRAMES NEAR PERPENDICULAR WALL WITH A MERGIN OF 12mm OR GREATER THAN 50mm
- 5.9 PROVIDE 12mm PLASTERING MARGIN BETWEEN WINDOW FRAME AND INTERNAL BRICKWORK TO BE PLASTERED.
- 5.10 WHERE NECESSARY REINFORCE BELOW AND OVER OPENINGS WITH GALVANISED WOVEN WIRE FABRIC 75mm WIDE IN CENTRE OF EACH LEAF OPENING EXTENDING ALUMINIUM OF 600mm BEYOND THE OPENING.

5.11 BUILD IN ALCOR/PGI FLASHINGS AS FOLLOWS:

WHEREVER SHOWN ON DRAWINGS
CAVITY WALLS BUILT OF SLAB ON GROUND (WHERE NOT PARGED)

OVER LINTELS TO EXPOSED OPENINGS - EXTEND THE FULL WIDTH OF OUTER LEAF CONTINUOUS ACROSS CAVITY 50mm INTO INNER LEAF 2c ABOVE

OVER ROOF - EXTEND THE FULL WIDTH OF EXTERNAL LEAF, STEPPED TO ROOF SLOPE TURNED DOWN MIN. 50mm OVER BASE FLASHING. TURN UP IN CAVITY SLOPING INWARDS AND BUILT INTO INNER LEAF 1c ABOVE.

DOOR/WINDOW STILES - EXTEND THE FULL HEIGHT 150mm WIDE FIXED TO FRAMES INTERLEAVED WITH SILL AND HEAD FLASHING AT EACH END.

STRUCTURE OR SERVICES WITHIN 30mm OF OUTER BRICK LEAF IN CAVITY: VERTICAL FLASHING CONTINUOUS 1c BELOW FL TO ABOVE STRUCTURE OR FRAME. NOMINAL 300m WIDE. FOR HORIZONTAL STRUCTURES/SERVICES: CONTINUOUS FLASHING BUILT IN AS FOR OVER LINTELS AT CAVITY WALLS WITH GLASS BLOCK 300mm WIDE FIXED TO GLASS BLOCK FRAME AND

5.12 WHERE NECESSARY REINFORCE BELOW AND OVER OPENINGS WITH GALVANISED WOVEN WIRE FABRIC 75mm WIDE IN CENTRE OF EACH LEAF OPENING EXTENDING ALUMINIUM OF 600mm BEYOND

5.13 UNLESS OTHERWISE SHOWN ON DRAWINGS EXTERNAL FACE WORK: 230x110x76mm WINDOW SILLS: 2c FACE BRICK SPLAYED SILLS WINDOW HEADS: SOLID FACEBRICK COURSE

TURNED AWAY IN CAVITY FROM INNER LEAF.

#### 6.0 LINTELS

THE OPENING

MAX SPAN (mm)	LINTELS SIZE (VERT x HORIZ x THICK)	BEARING EACH END (mm)
900	75x10	150
1200	75x75x8	150
1500	90x90x8	150
1800	100x75x8	230
2100	125x75x8	230
2400	125x75x10	230
2500	100x100x8	230
3000	150x90x10	230

#### 7.0 CARPENTRY WORK

- 7.1 ROOF AND CEILING FRAMING SHOULD COMPLY WITH AS 1684 LIGHT TIMBER FRAMING CODE. DRAW STRAP FIRMLY OVER WALL PLATES AND SECURELY FIX TO TOP OF PLATE BY 2x30mm GALV.
- 7.2 REFER TO AS 1684 FOR ROOF FRAMING SIZES UNLESS SPECIFIED ON DRAWINGS.
- 7.3 SUPPLY AND FIX ALL BULKHEADS & FALSE CEILINGS AS SHOWN ON THE DRAWINGS.

## 8.0 ROOFING

- .11 SELECTED ROOFING MATERIAL SHALL BE INSTALLED AND FIXED IN ACCORDANCE WITH MANUFACTURERS SPECIFICATION AND RELEVANT BUILDING CODES
- 3.2 GUTTER, FASCIA, DOWNPIPES, FLASHING SHALL BE IN LONGEST POSSIBLE LENGTHS
- 8.3 ALLOW FOR ALL JOINTS AND JOINING MATERIALS, COLLARS, STRAPS & FASTENINGS NECESSARY TO COMPLETE WORK.
- 8.4 ALLOW FOR ALL ROOF PENETRATIONS, ROOF COWLS, FLASHING, FLUMES THROUGH ROOF
- 8.5 FIX GUTTERS & FLASHING TO PERMIT THERMAL MOVEMENT IN THEIR FULL LENGTH
- 3.6 SEAL BETWEEN OVERLAPPING FLASHING; FLASHING TURNED DOWN OVER BASE OR APRON FLASHING; FLASHING OVER METAL ROOF; FLASHING OVER SECRET GUTTERS; AROUND ROOF PENETRATIONS ETC.

# 9.0 WINDOWS/GLAZING

- 9.1 UNLESS OTHERWISE STATED ON THE DRAWINGS WINDOW FRAMES SHALL BE ALUMINIUM RESIDENTIAL OR COMMERCIAL IN SECTION WITH POWDERCOAT FINISH AS SELECTED BY OWNER.
- 9.2 ALLOW FOR FLYSCREENS TO BE FITTED TO ALL WINDOWS.
- 9.3 ANGLED WINDOW UNITS SHALL BE FACTORY MADE AND FIXED AND DELIVERED ON SITE AS A COMPLETE UNIT.
- 9.4 WHERE RELEVANT WINDOWS ARE TO COMPLY WITH THE SPECIFICATIONS PROVIDED BY THE THERMAL PERFORMANCE ASSESSOR.
- 9.5 CLEAR GLASS GENERALLY: OBSCURE GLASS TO BATHROOMS, REFER TO DRAWINGS.
- 9.6 WHERE GLASS BLOCKS HAVE BEEN NOMINATED, THEY SHALL BE IN FRAMES AND INSTALLED TO MANUFACTURERS SPECIFICATIONS

## 10.0 JOINERY

- 0.1 ALL JOINERY SHALL BE OF HIGHEST QUALITY MATERIALS TO BEST TRADE PRACTICES AND HIGH QUALITY FINISH.
- 0.2 EXTERNAL DOOR FRAMES SHALL BE: 110x40 DOUBLE REBATED FRAME WITH 130x40 WEATHERED THRESHOLD U.N.O.
- 10.3 SUPPLY AND BUILD IN TIMBER DOOR FRAMES TO EXTERNAL LOCATIONS AS SHOWN ON ARCHITECTURAL DRAWINGS.

#### 11.0 CEILINGS

- 1.1 CEILINGS SHALL BE RECESSED EDGE, MINIMUM 8.0mm PLASTERGLASS OR GYPROCK.

  1.2 FLUSH JOINTS, SCREW HEADS, AND OTHER BLEMISHES IN THE SHEETS USING APPROVED SYSTEMS TO PROVIDE FLUSH SMOOTH CONTINUOUS SURFACE
- 11.3 PROVIDE AND FIX ALL FLUSH STOP BEADS & CASING BEADS TO ALL CORNERS & EDGES
- 1.4 PROVIDE ALL SELECTED MOLDINGS AND CORNICES TO ALL CEILINGS AS SHOWN ON THE DRAWINGS.

#### 1 12.0 PLASTERING

INTERNAL WALL FINISHES INCLUDING CUPBOARD, BIN & FRIDGE RECESSES ETC SHALL BE (OTHER THAN FACE FINISHES OR WHERE COVERED BY FEATURE MATERIALS) FLOAT AND SET IN HARDWALL PLASTER LIN O

- .2 PLASTERED WALLS SHALL BE NOMINAL 12mm THICK CONSISTING OF 1:1:9, CEMENT:LIME:SAND RENDER, AND FINISHED WITH NOMINALLY 3mm HARDWALL PLASTER
- 2.3 SUPPLY AND FIX EXTERNAL CORNER BEADS TO ALL EXTERNAL CORNERS
- 12.4 PROVIDE STOP BEADS WHERE PLASTER WORK ABUTS TIMBER FRAMES, OR FACEWORK
- 12.5 EXTERNAL RENDER WHEN APPLICABLE SHALL BE 2 COAT SAND FINISH. (FOR PAINTING).
- 2.6 NIBS IN INTERNAL CORNERS ADJACENT TO DOOR FRAMES GREATER THÂN 40mm SHALL NOT BE FLUSHED UP WITH FRAMES.
- 12.7 PROVIDE V-JOINTS IN RENDER & FINISHING PLASTER WHERE BRICK WORK ABUTS OR JOINS ONTO CONCRETE WORK.

## 13.0 FLOORING FINISHES

- 13.1 CARPET FLOOR COVERINGS TO NOMINATED AREAS COMPLETE WITH SELECTED UNDERLAY SMOOTH EDGE, DIMINISHING STRIPS ETC, TO COMPLETE THE WORKS: REFER TO DRAWINGS AND FINISHES SCHEDULE
- 13.2 PROVIDE TILED FLOOR FINISHES TO NOMINATED AREAS COMPLETE WITH ALL MATERIALS, ANGLE TRIMS ETC. TO COMPLETE THE WORKS: REFER TO DRAWINGS AND FINISHES SCHEDULE
- 13.3 PROVIDE TIMBER FLOOR FINISHES TO NOMINATED AREAS COMPLETE WITH ALL MATERIALS, DIMINISHING BOARDS ETC TO COMPLETE THE WORKS: FLOOR BOARDS TO BE SANDED AND POLISHED TO HIGH STANDARD WITH PREMIUM QUALITY SEALER (2 COATS). REFER TO DRAWINGS AND FINISHES SCHEDULE.

#### 14.0 SIGNAGE

- 14.1 WHERE NECESSARY SUPPLY & FIX SELECTED UNIT AND HOUSE NUMBERS TO EACH UNIT AND TO LETTERBOXES AS SCHEDULED.
- 14.2 "SUPERDRAFT" RESERVES THE RIGHT TO ERECT A BUILDERS SIGN ON THE PROPERTY FACING THE STREET FRONTAGE IN COMPLIANCE WITH AUTHORITY REQUIREMENTS.

#### 15.0 PAVING

15.1 GENERALLY: WHEN PAVING IS INCLUDED IN THE BUILDING CONTRACT THE FOLLOWING SHALL APPLY AS A MINIMUM STANDARD

SUPPLY AND LAY ALL PAVING TO EXTERNAL AREAS AS SHOWN ON WORKING DRAWINGS.

CUT, FILL & COMPACT SAND TO REQUIRED LEVELS. SCREED TO UNIFORM THINNESS AND LEVELS PROVIDE BRICK EDGE RETAINING FOOTING EMBEDDED IN MORTAR BENEATH THE PAVING BRICK TO DRIVEWAY AREAS, PROVIDE NOMINAL 300x150mm CONCRETE FOOTING ALONG PERIMETER OF DRIVEWAY AND BED EDGE BRICK IN MORTAR.

- 15.2 PROVIDE 100mm COMPACTED LIMESTONE BASE TO DRIVEWAY TOPPED WITH 50mm CLEAN SAND AND GRADE TO FALLS.
- 15.3 UNLESS NOTED PAVING PATTERN IS TO CLIENTS DETAIL
- 15.4 BRICK PAVERS SHALL BE:

TRAFFICABLE AREAS: MIN. 65mm SOLID CLAY OR CONCRETE PEDESTRIAN AREAS: MIN. 43mm SOLID CLAY OR CONCRETE

## 16.0 ENERGY EFFICIENCY

- 16.1 INSULATION MUST FORM A CONTINUOUS BARRIER WITH CEILINGS, WALLS AND FLOORS BY ABUTTING OR OVERLAPPING ADJOINING INSULATION
- 16.2 INSULATION MUST NOT ADVERSELY AFFECT DOMESTIC SERVICES OR FITTINGS
- 16.3 REFLECTIVE INSULATION IS TO BE PROVIDED WITH A MINIMUM 25mm AIRSPACE AND IS FITTED CLOSE TO OPENINGS SUCH AS WINDOWS/DOORS ETC. AND IS PROVIDED WITH ADEQUATE SUPPORT.
- 16.4 BULK INSULATION MUST MAINTAIN ITS POSITION, THICKNESS.
  ENSURE THAT CEILING INSULATION OVERLAPS UN-INSULATED WALLS
- 16.5 CONSTRUCTION JOINTS, SUCH AS BETWEEN WALL AND FLOOR, ARE TO BE TIGHT FITTING OR SEALED USING CAULKING OR JOINERY ITEMS SUCH AS SKIRTING OR CORNICES
- 16.6 EXHAUST FANS ARE TO BE FITTED WITH A SELF CLOSING DAMPER
- 16.7 ROOF LIGHTS MUST BE SEALED WITH WEATHERPROOF SEALS
- 5.8 HEATED WATER PIPING MUST BE THERMALLY INSULATED AND PROTECTED AGAINST THE WEATHER ANDSUN
- 16.9 INTERNAL HEATED WATER PIPING TO HAVE AN R VALUE OF 0.2
- 16.10 ENCLOSED SUB-FLOOR AND ROOF SPACE TO HAVE AN R VALUE OF 0.45



Designer Address

The street parkamatta

Drawn By JB Date 25.02.22

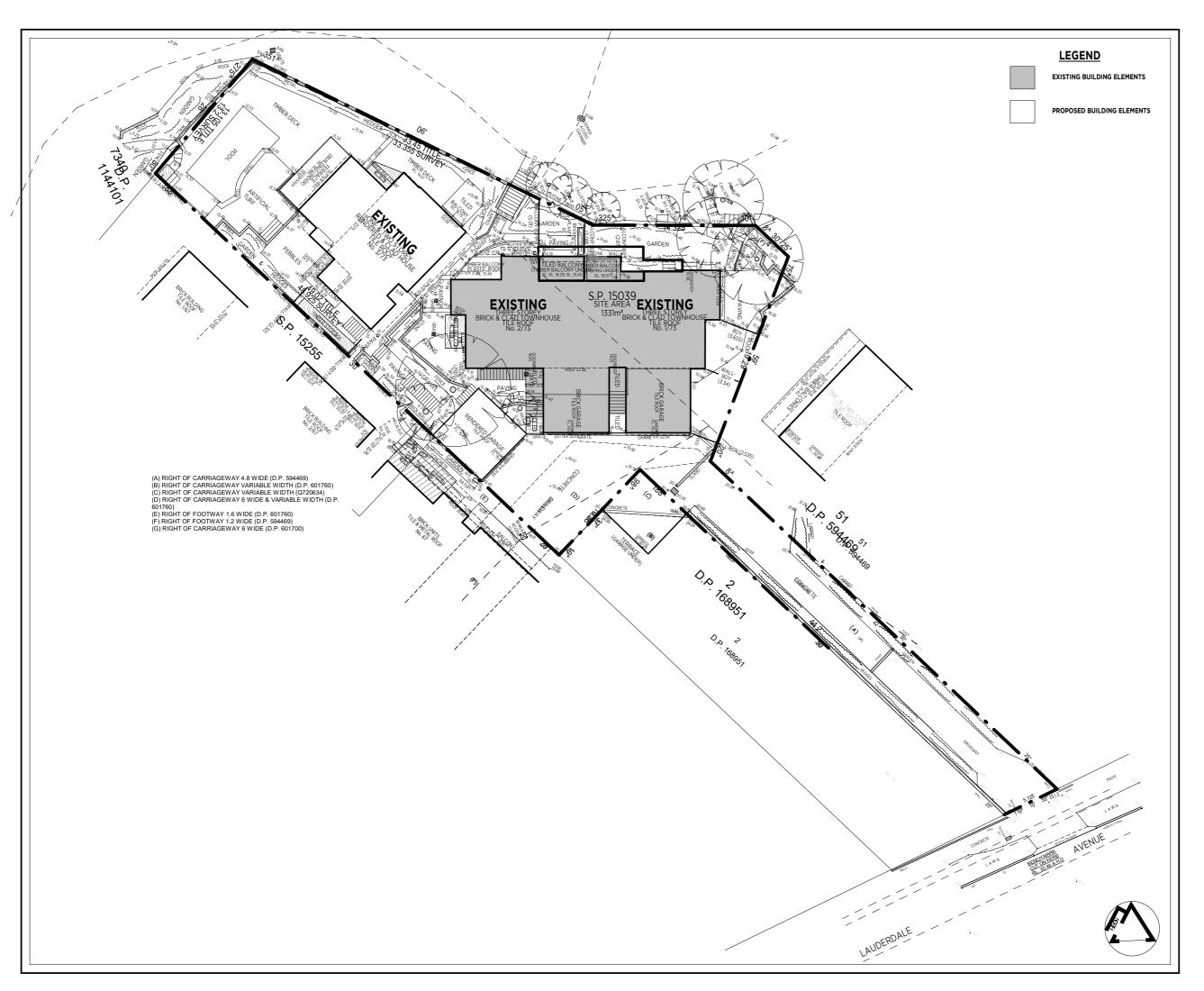
Scale @ A3

Mr TIM CARSE
1-2/73 LAUDERDALE AVE FAIRLIGHT

PROPOSED BALCONY EXTENSION

Job No: PF287 Page No: A00

Designed By PROJECT FLOW





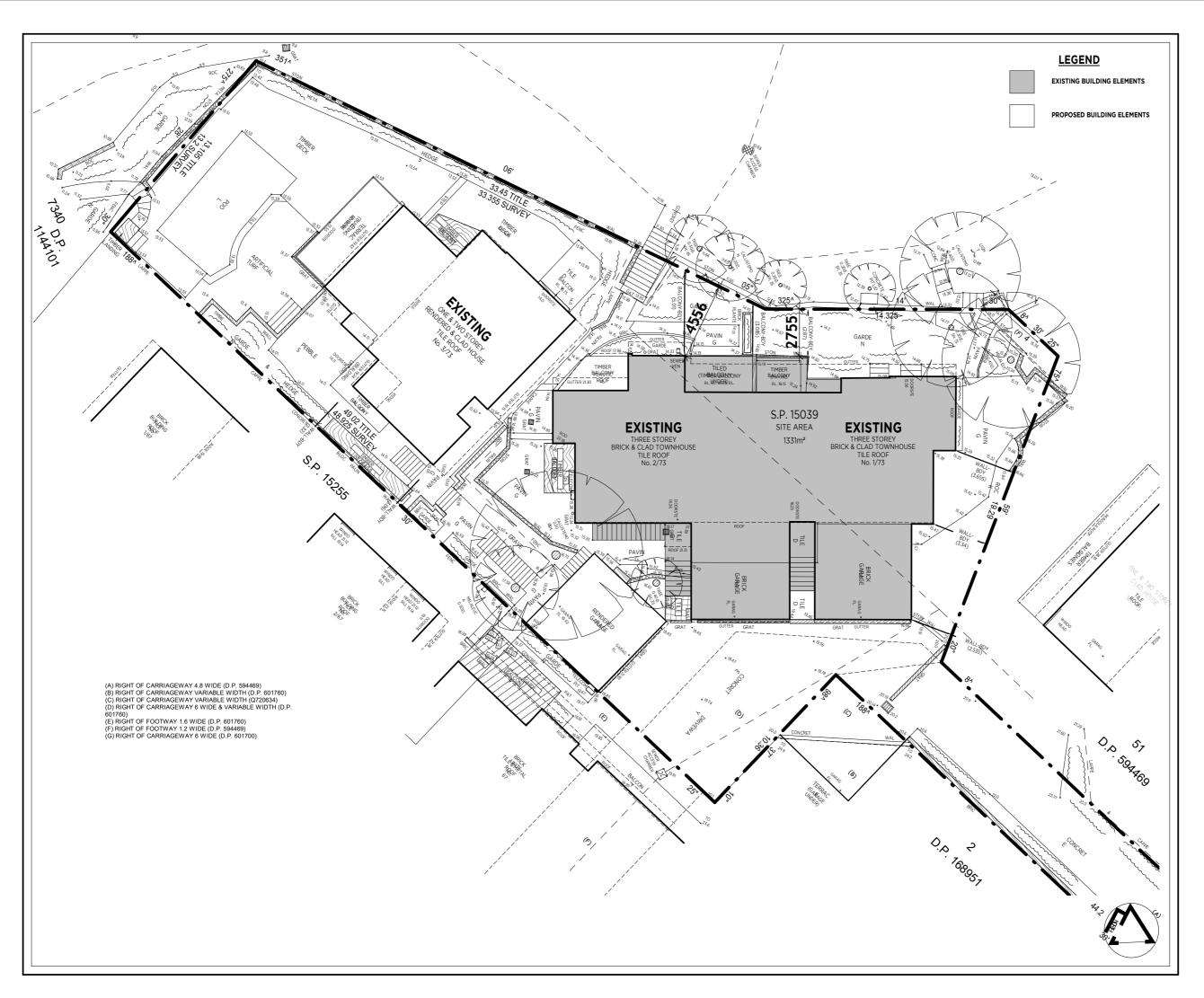
ALL WORKS TO COMPLY WITH RELEVANT NCC, AUSTRALIAN STANDARDS & LOCAL COUNCIL'S OR APPLICABLE AUTHORITIES CONDITIONS & REQUIREMENTS
ALL WALLS WITHIN 900mm OF BOUNDARY TO BE 60/60/60
ALL DIMENSIONS ARE IN MILLIMETRES U.N.O
ALL DIMENSIONS ARE FRAME TO FRAME UNLESS WHERE SPECIFIED DO NOT SCALE - USE WRITTEN DIMENSIONS
EXISITING SERVICES LOCATIONS SHOWN INDICATIVE ONLY. IT IS CONTRACTORS RESPONSIBILITY TO LOCATE & LABEL ALL EXISTING SERVICES PRIOR TO THE COMMENCEMENT OF ANY WORK/CONSTRUCTION EARTHWORKS
ALL EXISTING LEVELS TO BE CONFIRMED BY BUILDER PRIOR TO CONSTRUCTION. BUILDER/CONTRACTOR TO SET THE SITE WITH CERTIFIED SURVEYORS AS PER DA/CCA/CDC CONDITIONS PRIOR TO THE COMMENCEMENT OF ANY WORK BUILDER/CONTRACTOR TO VERIFY ALL EXISTING DIMENSIONS ON SITE PRIOR TO CONSTRUCTION. DO NOT KEEP SUPERSEDED COPY ONSITE
ALL DOCUMENTS TO BE READ IN CONJUNCTION WITH EACH OTHER. BUILDER/CONTRACTOR TO BE RESPONSIBLE TO

ALL DOCUMENTS TO BE READ IN CONJUNCTION WITH EACH OTHER BUILDER/CONTRACTOR TO BE RESPONSIBLE TO COORDINATE EACH CONSULTANTS DOCUMENTS/REPORTS AND ARCHITECTS DOCUMENTS, AS THEY TAKE PRECEDENCE, PRIOR TO COMMENCEMENT OF ALL WORKS. ANY DISCREPANCY OR MISTAKE MUST BE NOTIFIED TO ARCHITECT FOR DEFOUNDED AND LADIEST ACTION. FOR RESOLUTION AND CLARIFICATION
ARCHITECT CANNOT BE LIABLE FOR ANY ISSUES ARISING IN
RELATION TO THE EXISTING SERVICES

# PRELIMINARY ISSUE NOT FOR CONSTRUCTION REV DRWN DATE AMENDMENT CD ISSUE FOR DA 13.01.21 A1 REVISED AS PER DA LETTER 28.01.22 A2 JB 25.02.22

Mr TIM CARSE 1-2/73 LAUDERDALE AVE FAIRLIGHT				
PROPOSED BALCONY EXTENSION				
Job No: PF287 Page No: E00				
Designed By PROJECT FLOW				
Designer Address 30 GROSE STREET PARRAMATTA				
Drawn By JB Date 25.02.22				
Scale @ A3 1:300				

**OVERALL SITE PLAN** 





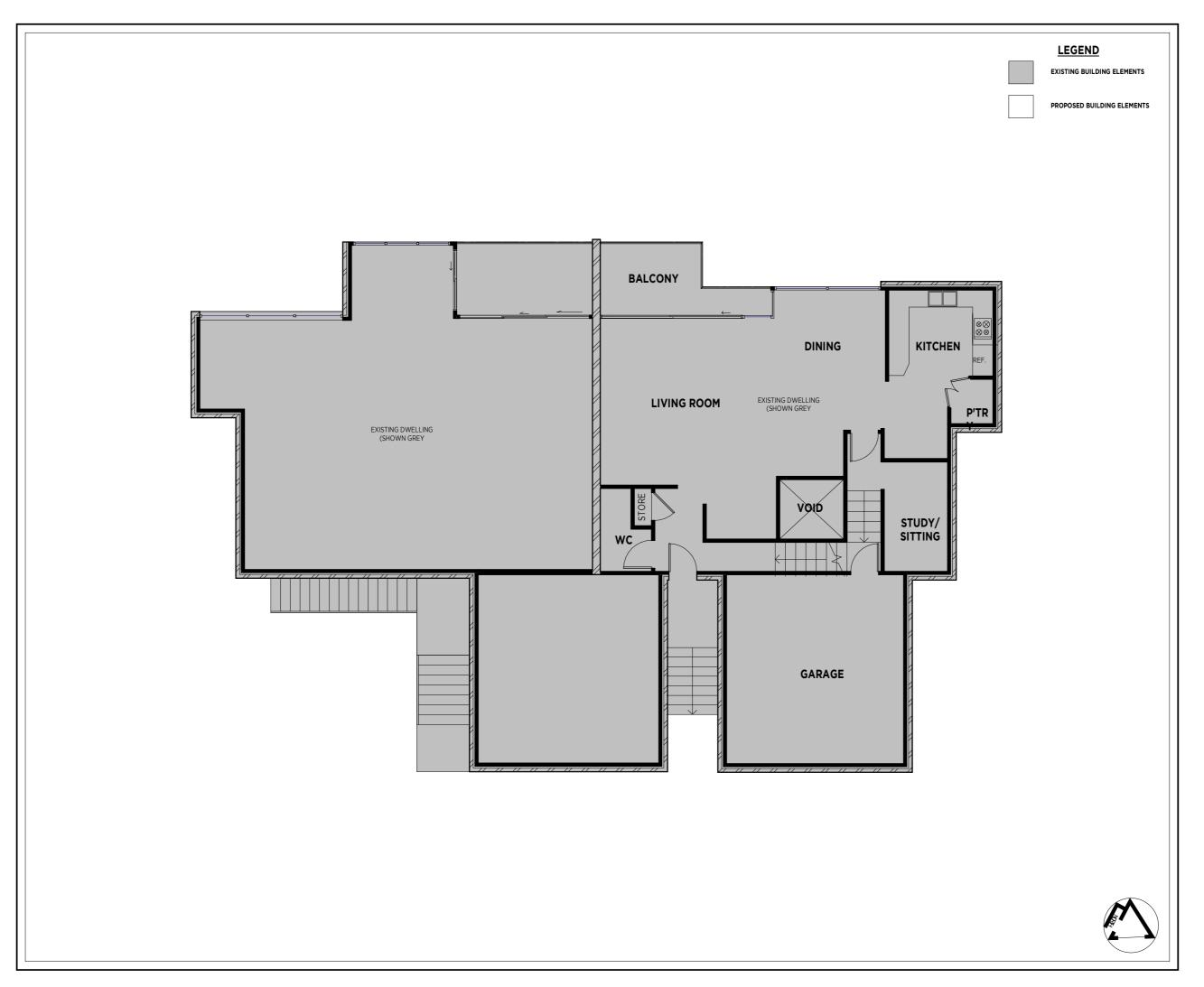
ALL WORKS TO COMPLY WITH RELEVANT NCC, AUSTRALIAN STANDARDS & LOCAL COUNCIL'S OR APPLICABLE AUTHORITIES CONDITIONS & REQUIREMENTS
ALL WALLS WITHIN 900mm OF BOUNDARY TO BE 60/60/60
ALL DIMENSIONS ARE IN MILLIMETRES U.N.O
ALL DIMENSIONS ARE FRAME TO FRAME UNLESS WHERE SPECIFIED DO NOT SCALE - USE WRITTEN DIMENSIONS
EXISITING SERVICES LOCATIONS SHOWN INDICATIVE ONLY. IT IS CONTRACTORS RESPONSIBILITY TO LOCATE & LABEL ALL EXISTING SERVICES PRIOR TO THE COMMENCEMENT OF ANY WORK/CONSTRUCTION EARTHWORKS
ALL EXISTING LEVELS TO BE CONFIRMED BY BUILDER PRIOR TO CONSTRUCTION. BUILDER/CONTRACTOR TO SET THE SITE WITH CERTIFIED SURVEYORS AS PER DA/CCA/CDC CONDITIONS PRIOR TO THE COMMENCEMENT OF ANY WORK BUILDER/CONTRACTOR TO VERIFY ALL EXISTING DIMENSIONS ON SITE PRIOR TO CONSTRUCTION. DO NOT KEEP SUPERSEDED COPY ONSITE
ALL DOCUMENTS TO BE READ IN CONJUNCTION WITH EACH OTHER. BUILDER/CONTRACTOR TO BE RESPONSIBLE TO

ALL DOCUMENTS TO BE READ IN CONJUNCTION WITH EACH OTHER BUILDER/CONTRACTOR TO BE RESPONSIBLE TO COORDINATE EACH CONSULTANTS DOCUMENTS/REPORTS AND ARCHITECTS DOCUMENTS, AS THEY TAKE PRECEDENCE, PRIOR TO COMMENCEMENT OF ALL WORKS. ANY DISCREPANCY OR MISTAKE MUST BE NOTIFIED TO ARCHITECT FOR RESOLUTION AND CLARIFICATION
ARCHITECT CANNOT BE LIABLE FOR ANY ISSUES ARISING IN
RELATION TO THE EXISTING SERVICES

CD	100115 500 0 4	
	ISSUE FOR DA	13.01.21
JB	REVISED AS PER DA LETTER 28.01.22	25.02.22

Mr TIM CARSE 1-2/73 LAUDERDALE AVE FAIRLIGHT				
PROPOSED BALCONY EXTENSION				
Job No: PF287 Page No: E01				
Designed By Designer				
Designer Address 30 GROSE STREET PARRAMATTA				
Drawn By Author Date 25.02.22				
Scale @ A3 1:200				
_				

# **EXISTING SITE PLAN**





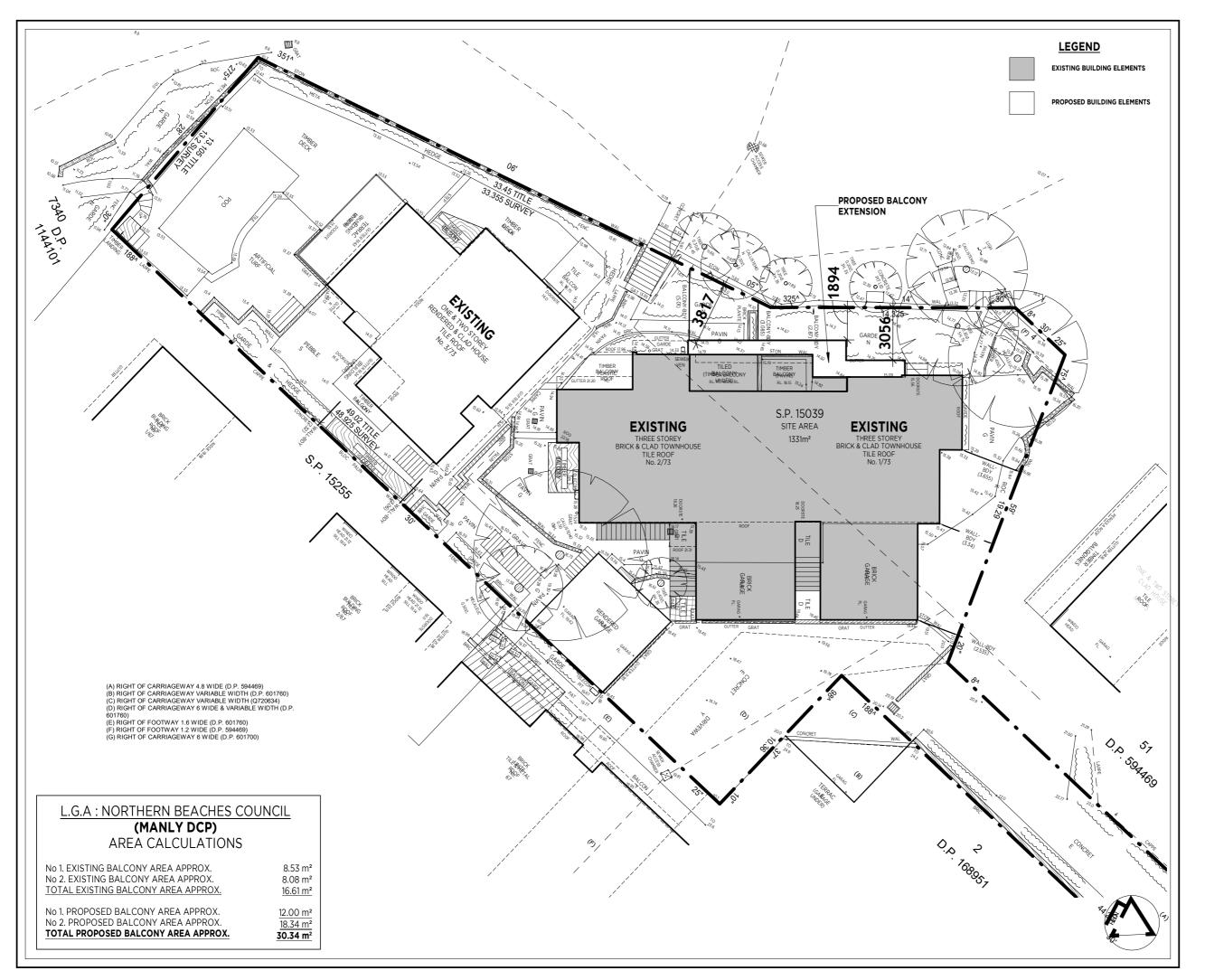
ALL WORKS TO COMPLY WITH RELEVANT NCC, AUSTRALIAN STANDARDS & LOCAL COUNCIL'S OR APPLICABLE AUTHORITIES CONDITIONS & REQUIREMENTS ALL WALLS WITHIN 900mm OF BOUNDARY TO BE 60/60/60 ALL DIMENSIONS ARE IN MILLIMETRES U.N.O ALL DIMENSIONS ARE IN MILLIMETRES U.N.O ALL DIMENSIONS ARE FRAME TO FRAME UNLESS WHERE SPECIFIED DO NOT SCALE - USE WRITTEN DIMENSIONS EXISITING SERVICES LOCATIONS SHOWN INDICATIVE ONLY. IT IS CONTRACTORS RESPONSIBILITY TO LOCATE & LABEL ALL EXISTING SERVICES PRIOR TO THE COMMENCEMENT OF ANY WORK/CONSTRUCTION EARTHWORKS ALL EXISTING LEVELS TO BE CONFIRMED BY BUILDER PRIOR TO CONSTRUCTION. BUILDER/CONTRACTOR TO SET THE SITE WITH CERTIFIED SURVEYORS AS PER DA/CCA/CDC CONDITIONS PRIOR TO THE COMMENCEMENT OF ANY WORK BUILDER/CONTRACTOR TO VERIFY ALL EXISTING DIMENSIONS ON SITE PRIOR TO CONSTRUCTION. DO NOT KEEP SUPERSEDED COPY ONSITE ALL DOCUMENTS TO BE READ IN CONJUNCTION WITH EACH OTHER. BUILDER/CONTRACTOR TO BE RESPONSIBLE TO COORDINATE EACH CONSULTANTS DOCUMENTS/REPORTS AND ARCHITECTS DOCUMENTS, AS THEY TAKE PRECEDENCE, PRIOR TO COMMENCEMENT OF ARCHITECT FOR RESOLUTION AND CLARRIFICATION.

FOR RESOLUTION AND CLARIFICATION
ARCHITECT CANNOT BE LIABLE FOR ANY ISSUES ARISING IN
RELATION TO THE EXISTING SERVICES

# PRELIMINARY ISSUE NOT FOR CONSTRUCTION REV DRWN DATE AMENDMENT CD ISSUE FOR DA 13.01.21 A1 REVISED AS PER DA LETTER 28.01.22 A2 JB 25.02.22

Mr TIM CARSE 1-2/73 LAUDERDALE AVE FAIRLIGHT				
PROPOSED BALCONY EXTENSION				
Job No: PF287 Page No: E03				
Designed By Designer				
Designer Address 30 GROSE STREET PARRAMATTA				
Drawn By Author	Date 25.02.22			
Scale @ A3 1:100				

# **EXISTING ENTRY FLOOR**





ALL WORKS TO COMPLY WITH RELEVANT NCC, AUSTRALIAN STANDARDS & LOCAL COUNCIL'S OR APPLICABLE AUTHORITIES CONDITIONS & REQUIREMENTS ALL WALLS WITHIN 900mm OF BOUNDARY TO BE 60/60/60 ALL DIMENSIONS ARE IN MILLIMETRES U.N.O. ALL DIMENSIONS ARE FRAME TO FRAME UNLESS WHERE SPECIFIED DO NOT SCALE - USE WRITTEN DIMENSIONS EXISITING SERVICES LOCATIONS SHOWN INDICATIVE ONLY. IT IS CONTRACTORS RESPONSIBILITY TO LOCATE & LABEL ALL FXISTING SERVICES RIGNOR TO THE COMMENCEMENT OF ANY

EXISTING SERVICES PRIOR TO THE COMMENCEMENT OF ANY WORK/CONSTRUCTION EARTHWORKS
ALL EXISTING LEVELS TO BE CONFIRMED BY BUILDER PRIOR TO CONSTRUCTION. BUILDER/CONTRACTOR TO SET THE SITE WITH CERTIFIED SURVEYORS AS PER DA/CCA/CDC WITH CERTIFIED SURVEYORS AS PER DAY CLAYLOUG CONDITIONS PRIOR TO THE COMMENCEMENT OF ANY WORK BUILDER/CONTRACTOR TO VERIFY ALL EXISTING DIMENSIONS ON SITE PRIOR TO CONSTRUCTION. DO NOT KEEP SUPERSEDED COPY ONSITE ALL DOCUMENTS TO BE READ IN CONJUNCTION WITH EACH

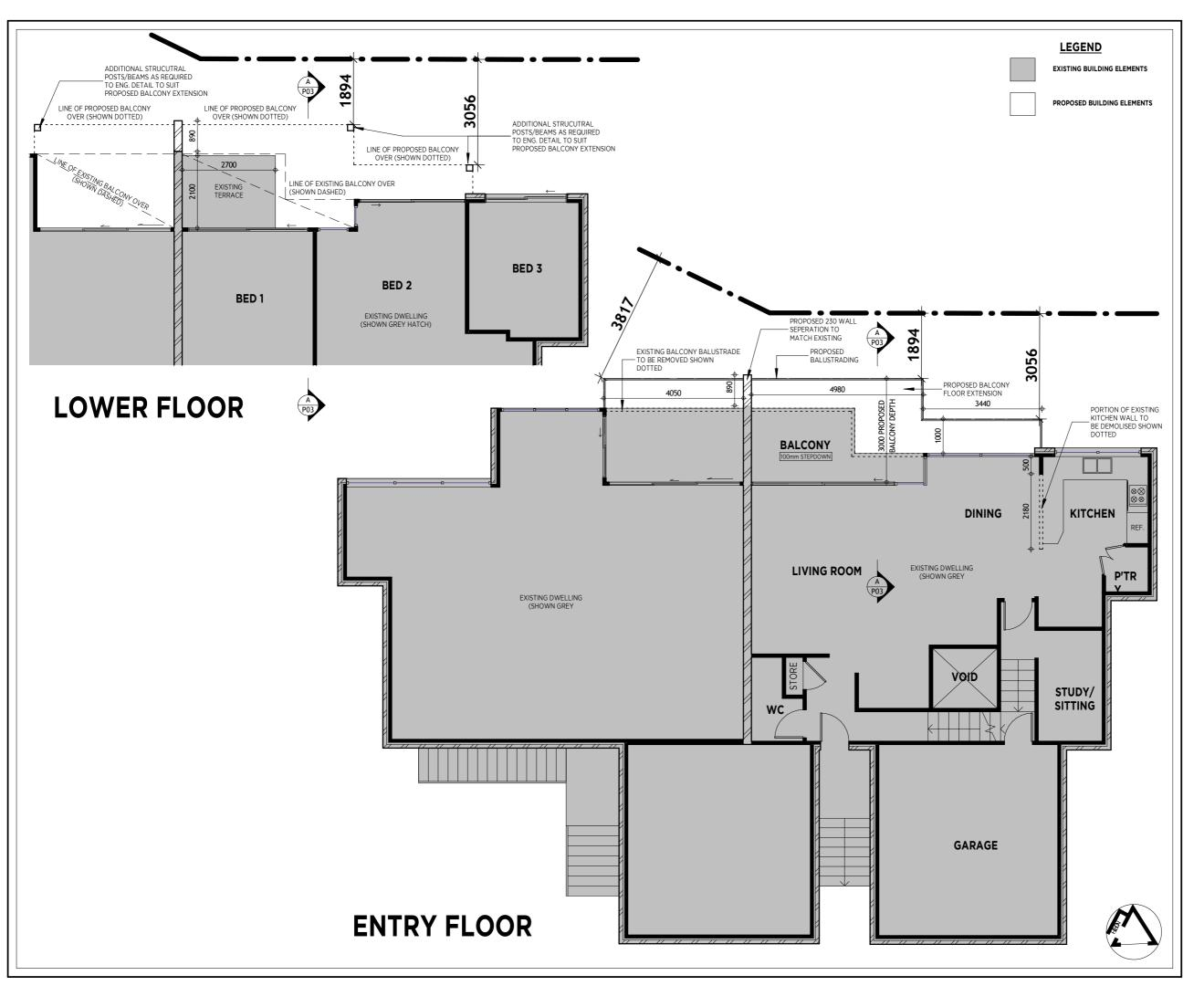
ALL DOCUMENTS TO BE READ IN CONJUNCTION WITH EACH OTHER BUILDER/CONTRACTOR TO BE RESPONSIBLE TO COORDINATE EACH CONSULTANTS DOCUMENTS/REPORTS AND ARCHITECTS DOCUMENTS, AS THEY TAKE PRECEDENCE, PRIOR TO COMMENCEMENT OF ALL WORKS. ANY DISCREPANCY OR MISTAKE MUST BE NOTIFIED TO ARCHITECT

FOR RESOLUTION AND CLARIFICATION
ARCHITECT CANNOT BE LIABLE FOR ANY ISSUES ARISING IN
RELATION TO THE EXISTING SERVICES

DRWN	AMENDMENT	DATE
CD	ISSUE FOR DA	13.01.21
JB	REVISED AS PER DA LETTER 28.01.22	25.02.22
	CD	CD ISSUE FOR DA  REVISED AS PER DA

Mr TIM CARSE 1-2/73 LAUDERDALE AVE FAIRLIGHT				
PROPOSED BALCONY EXTENSION				
Job No: PF287 Page No: PO1				
Designed By PROJECT FLOW				
Designer Address 30 GROSE STREET PARRAMATTA				
Drawn By JB	Date 25.02.22			
Scale @ A3	1:200			

**PROPOSED SITE PLAN** 





ALL WORKS TO COMPLY WITH RELEVANT NCC, AUSTRALIAN STANDARDS & LOCAL COUNCIL'S OR APPLICABLE AUTHORITIES CONDITIONS & REQUIREMENTS ALL WALLS WITHIN 900mm OF BOUNDARY TO BE 60/60/60 ALL DIMENSIONS ARE IN MILLIMETRES U.N.O

ALL DIMENSIONS ARE IN MILLIMETRES U.N.O
ALL DIMENSIONS ARE IN MILLIMETRES U.N.O
ALL DIMENSIONS ARE FRAME TO FRAME UNLESS WHERE
SPECIFIED DO NOT SCALE - USE WRITTEN DIMENSIONS
EXISITING SERVICES LOCATIONS SHOWN INDICATIVE ONLY. IT
IS CONTRACTORS RESPONSIBILITY TO LOCATE & LABEL ALL
EXISTING SERVICES PRIOR TO THE COMMENCEMENT OF ANY
WORK/CONSTRUCTION EARTHWORKS

ALL EXISTING LEVELS TO BE CONFIRMED BY BUILDER PRIOR TO CONSTRUCTION. BUILDER/CONTRACTOR TO SET THE SITE WITH CERTIFIED SURVEYORS AS PER DA/CCA/CDC CONDITIONS PRIOR TO THE COMMENCEMENT OF ANY WORK BUILDER/CONTRACTOR TO VERIFY ALL EXISTING DIMENSIONS ON SITE PRIOR TO CONSTRUCTION. DO NOT KEEP SUPERSEDED COPY ONSITE ALL DOCUMENTS TO BE READ IN CONJUNCTION WITH EACH

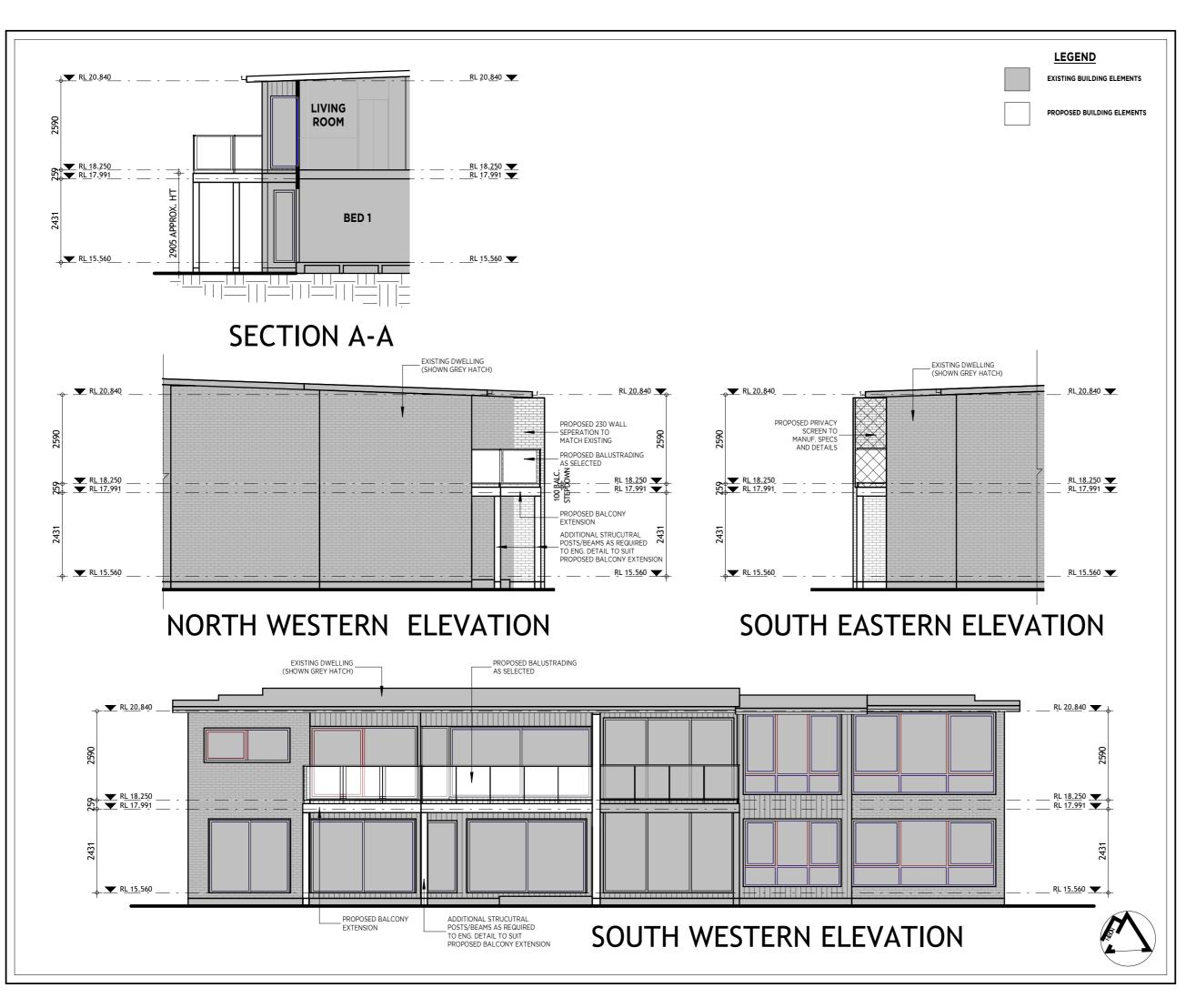
ALL DOCUMENTS TO BE READ IN CONJUNCTION WITH EACH OTHER. BUILDER/CONTRACTOR TO BE RESPONSIBLE TO COORDINATE EACH CONSULTANTS DOCUMENTS/REPORTS AND ARCHITECTS DOCUMENTS, AS THEY TAKE PRECEDENCE, PRIOR TO COMMENCEMENT OF ALL WORKS. ANY DISCREPANCY OR MISTAKE MUST BE NOTIFIED TO ARCHITECT FOR RESOLUTION AND CLARIFICATION

FOR RESOLUTION AND CLARIFICATION
ARCHITECT CANNOT BE LIABLE FOR ANY ISSUES ARISING IN
RELATION TO THE EXISTING SERVICES

REV	DRWN	AMENDMENT	DATE
A1	CD	ISSUE FOR DA	13.01.21
A2	JB	REVISED AS PER DA LETTER 28.01.22	25.02.22

Mr TIM CARSE 1-2/73 LAUDERDALE AVE FAIRLIGHT				
PROPOSED BALCONY EXTENSION				
Job No: PF287 Page No: P02				
Designed By Designer				
Designer Address 30 GROSE STREET PARRAMATTA				
Drawn By TK/PK	Date 25.02.22			
Scale @ A3	1:100			

# PROPOSED ENTRY & LOWER FLOOR





ALL WORKS TO COMPLY WITH RELEVANT NCC, AUSTRALIAN STANDARDS & LOCAL COUNCIL'S OR APPLICABLE AUTHORITIES CONDITIONS & REQUIREMENTS ALL WALLS WITHIN 900mm OF BOUNDARY TO BE 60/60/60 ALL DIMENSIONS ARE IN MILLIMETRES U.N.O ALL DIMENSIONS ARE FRAME TO FRAME UNLESS WHERE SPECIFIED DO NOT SCALE - USE WRITTEN DIMENSIONS

SPECIFIED DO NOT SCALE - USE WRITTEN DIMENSIONS EXISITING SERVICES LOCATIONS SHOWN INDICATIVE ONLY. IT IS CONTRACTORS RESPONSIBILITY TO LOCATE & LABEL ALL EXISTING SERVICES PRIOR TO THE COMMENCEMENT OF ANY WORK/CONSTRUCTION EARTHWORKS
ALL EXISTING LEVELS TO BE CONFIRMED BY BUILDER PRIOR

TO CONSTRUCTION. BUILDER/CONTRACTOR TO SET THE SITE WITH CERTIFIED SURVEYORS AS PER DA/CCA/CDC CONDITIONS PRIOR TO THE COMMENCEMENT OF ANY WORK BUILDER/CONTRACTOR TO VERIFY ALL EXISTING DIMENSIONS ON SITE PRIOR TO CONSTRUCTION. DO NOT KEEP SUPERSEDED COPY ONSITE

ALL DOCUMENTS TO BE READ IN CONJUNCTION WITH EACH OTHER. BUILDER/CONTRACTOR TO BE RESPONSIBLE TO COORDINATE EACH CONSULTANTS DOCUMENTS/REPORTS AND ARCHITECTS DOCUMENTS, AS THEY TAKE PRECEDENCE, PRIOR TO COMMENCEMENT OF ALL WORKS. ANY DISCREPANCY OR MISTAKE MUST BE NOTIFIED TO ARCHITECT FOR RESOLUTION AND CLARIFICATION

ARCHITECT CANNOT BE LIABLE FOR ANY ISSUES ARISING IN RELATION TO THE EXISTING SERVICES

REV	DRWN	AMENDMENT	DAT
A1	CD	ISSUE FOR DA	13.01.2
A2	JB	REVISED AS PER DA LETTER 28.01.22	25.02.

Mr TIM CARSE 1-2/73 LAUDERDALE AVE FAIRLIGHT				
PROPOSED BALCONY EXTENSION				
Job No: PF287 Page No: PO3				
Designed By Designer				
Designer Address 30 GROSE STREET PARRAMATTA				
Drawn By Author	Date 25.02.22			
Scale @ A3	1:100			

PROPOSED ELEVATIONS & SECTION