

NOTES:

PLEASE NOTE: DETAILS SHOWN ON THESE PLANS ARE INTENDED TO BE ACCURATE - HOWEVER INFORMATION WRITTEN INTO INDIVIDUAL CONTRACTS WILL TAKE PRECEDENCE OVER PLANS

- * ALL DIMENSIONS ARE IN MILLIMETRES
- * DO NOT SCALE USE WRITTEN DIMENSIONS
- * ALL DIMENSIONS ARE TO STRUCTURAL FRAMES ONLY EXCLUDING FINISHED SURFACES

RAWSON HOMES

1 HOMEBUSH BAY DRIVE BUILDING F, LEVEL 2, SUITE 1 RHODES NSW 2138 TELEPHONE: 02 8765 5500 FAX : 02 8765 8099 BUILDER'S LICENCE No. 33493C



	MR M.J. EVANS & MRS J.R. EVANS			
SITE ADDRESS: LOT A, DP 161572				
	71 GEORGE STREET			
	AVALON BEACH NSW 2107			

HOUSETYPE: MODEL: FACADE:	CHIFLEY 32 CLASSIC DOUBLE GARAGE LUX	DRAWN BY:	DATE DRAWN: 12.08.19	CHECKED BY:	APPROVED FOR CONSTRUCTION
TYPE: SPECIFICATION:			COUNCIL AREA: NORTHERN BEACHES		SCALE: 1:200
DRAWING TITLE: SITE PLAN		JOB No: A009	118	DRWG No.:	ISSUE:

THIS DRAWING IS SUBJECT TO COPYRIGHT LAWS AND MAY NOT BE COPIED WITHOUT THE WRITTEN PERMISSION OF RAWSON HOMES PTY LTD-ACN 053 733 841 APPROX. RIDGE RL 12.680 SELECTED CONC. TILE ROOF @ 20 DEG WITH SARKING UNDER NOTE: NYLON MESH FLYSCREENS TO ALL COLORBOND FASCIA & 450 EAVES **GUTTER WITH PAINTED** OPENING WINDOWS, SLIDING & STACKER **ÉAVES** PVC DOWNPIPES DOORS (EXCLUDING HINGED DOORS) CL 10.750 SELECTED CONC. TILE ROOF @ 20 DEG WITH 900W EASYLAP SARKING UNDER VERTICAL CLADDING FL 8.300 190X190mm CL_8.000 MERBAU POST SELECTED FACEBRICK 350X350 BRICK 350x350 BRICK PIERS PIERS WITH BRICK WITH BRICK ON EDGE ON EDGE GLASS & S/S GLASS & S/S BALUSTRADE (CODE BALUSTRADE (CODE FL 5.400 SG1-2S)TO BCA REQ. SG1-2S)TO BCA REQ. 6X 900W PRECAST SELECTED FACEBRICK CONC. STEPS 4X 900W PRECAST CONC. STEPS & 900X1570 CONC. LANDING WINWS 4G PIVOT WITH S/S & GLASS BRICK ON EDGE **ELEVATION - 1** 2340Hx1200W BALUSTRADE(CODE: SG1-2S) (TRANS) APRROX. 700mm(H) x 1200mm(W) OPENING WITHIN BRICKWORK APPROX. LOCATION OF 12X SOLAR PANELS APPROX. RIDGE RL 12.680 SELECTED CONC. TILE ROOF @ 20 DEG WITH SARKING UNDER COLORBOND FASCIA & LAVES **GUTTER WITH PAINTED** ÉAVE\$ PVC DOWNPIPES 900W EASYLAP SELECTED CONC. TILE **VERTICAL CLADDING** ROOF @ 20 DEG WITH (OBSC.) SELECTED CONC. TILE SARKING UNDER ROOF @ 20 DEG WITH SELECTED FACEBRICK SARKING UNDER EAVES EAVES190X190mm MERBAU POST 350X350 BRICK PIERS WITH BRICK 6 STAR CONT. GAS HWS ON EDGE GLASS & S/S BALUSTRADE (CODE SG1-2S)TO BCA REQ. 3X 900W PRECAST CONC. STEPS & 1200X900 CONC. BRICK ON LANDING WITH HANDRAIL **EDGE** TAP SELECTED FACEBRICK

NOTES:

PLEASE NOTE: DETAILS SHOWN ON THESE PLANS ARE INTENDED TO BE ACCURATE - HOWEVER INFORMATION WRITTEN INTO INDIVIDUAL CONTRACTS WILL TAKE PRECEDENCE OVER PLANS

- * ALL DIMENSIONS ARE IN MILLIMETRES
- * DO NOT SCALE USE WRITTEN DIMENSIONS
- * ALL DIMENSIONS ARE TO STRUCTURAL FRAMES ONLY EXCLUDING FINISHED SURFACES

RAWSON HOMES

ELEVATION - 2

NGL

1 HOMEBUSH BAY DRIVE BUILDING F, LEVEL 2, SUITE 1 RHODES NSW 2138 TELEPHONE: 02 8765 5500 FAX : 02 8765 8099 BUILDER'S LICENCE No. 33493C

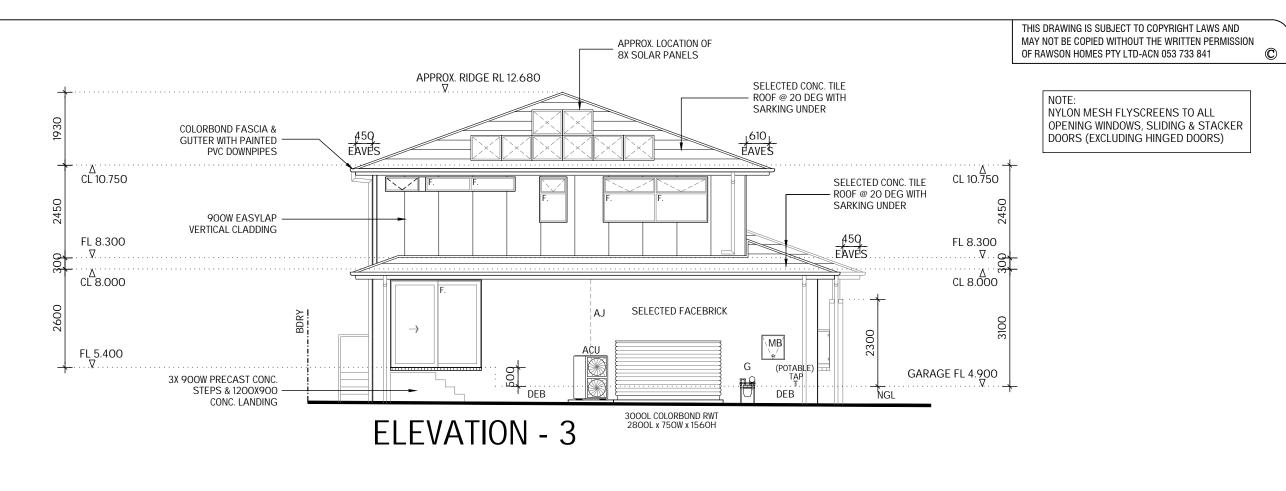
CLIENT: MR M.J. EVANS & MRS J.R. EVANS SITE ADDRESS: LOT A, DP 161572 71 GEORGE STREET

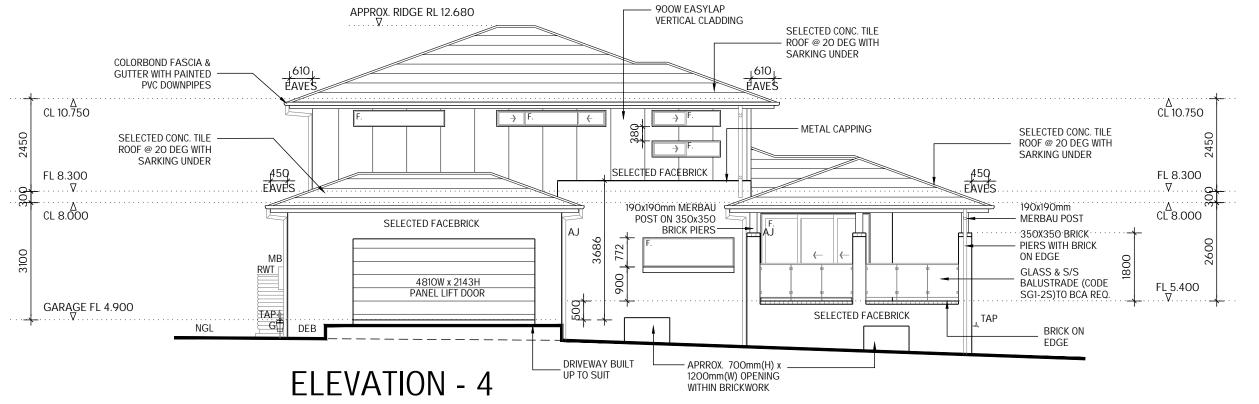
AVALON BEACH NSW 2107

4X 900W PRECAST CONC. STEPS

& 900X1570 CONC. LANDING WITH S/S & GLASS BALUSTRADE (SG1-2S) TO BCA REQ.

	HOUSETYPE:		DRAWN BY:	DATE DRAWN:		APPROVED FOR CONSTRUCTION
	MODEL: C	CHIFLEY 32	DTT	12.08.19	DTT	CONSTRUCTION
		CLASSIC	COUNCIL AREA:		SCALE:	
	. · · · · ·	/PE: DOUBLE GARAGE PECIFICATION: LUX		NORTHERN BEACHES		1:100
DRAWING TITLE:		JOB No:		DRWG No.:	ISSUE:	
	ELEVATIONS 1 & 2		A009118		06	C
					i	_





NOTES:

PLEASE NOTE: DETAILS SHOWN ON THESE PLANS ARE INTENDED TO BE ACCURATE - HOWEVER INFORMATION WRITTEN INTO INDIVIDUAL CONTRACTS WILL TAKE PRECEDENCE OVER PLANS

- * ALL DIMENSIONS ARE IN MILLIMETRES
- * DO NOT SCALE USE WRITTEN DIMENSIONS
- * ALL DIMENSIONS ARE TO STRUCTURAL FRAMES ONLY EXCLUDING FINISHED SURFACES

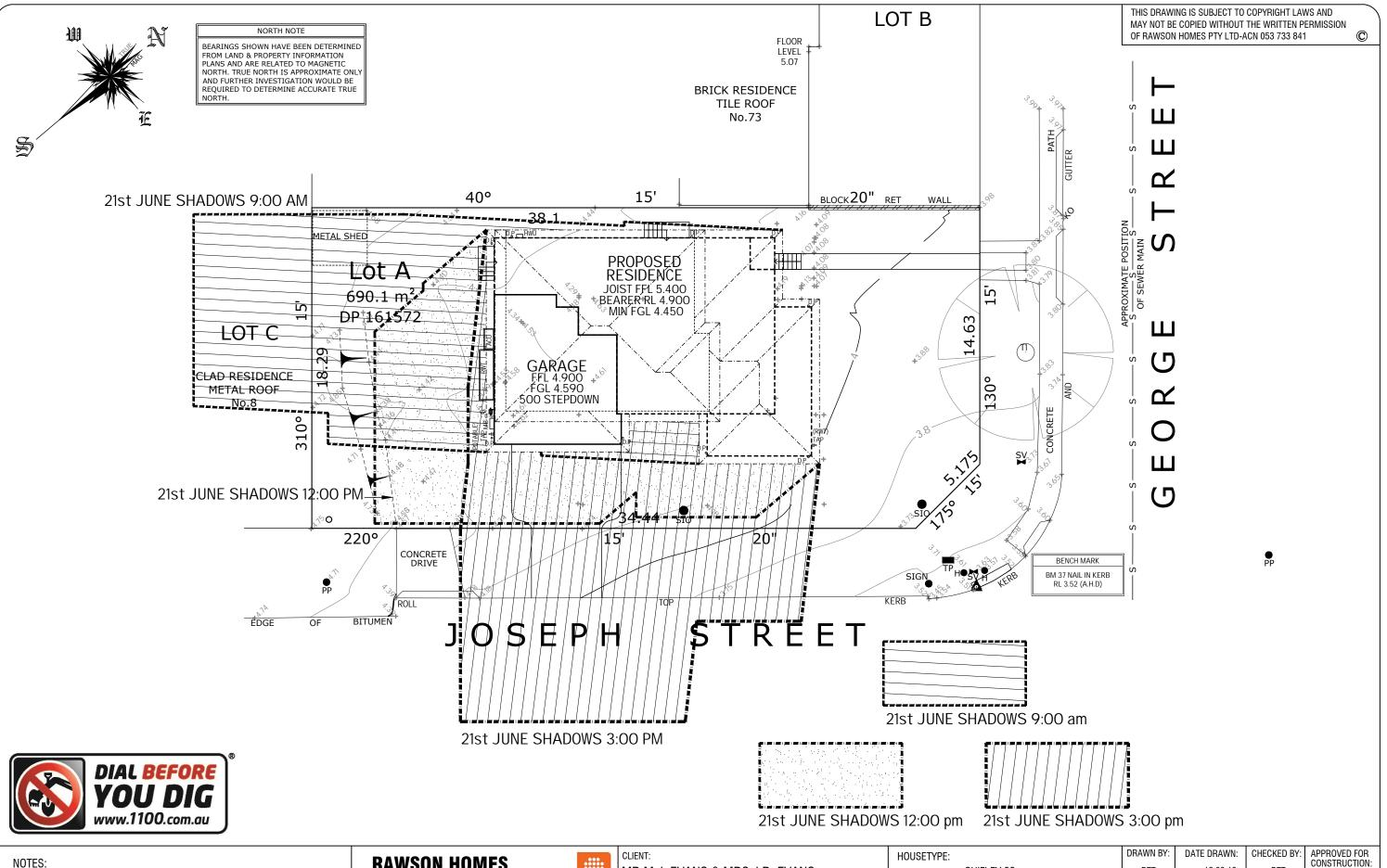
RAWSON HOMES

1 HOMEBUSH BAY DRIVE BUILDING F, LEVEL 2, SUITE 1 RHODES NSW 2138 TELEPHONE: 02 8765 5500 FAX : 02 8765 8099

BUILDER'S LICENCE No. 33493C

CLIENT: MR M.J. EVANS & MRS J.R. EVANS
SITE ADDRESS: LOT A, DP 161572
71 GEORGE STREET
AVALON BEACH NSW 2107

	HOUSETYPE:		DRAWN BY:	DATE DRAWN:	CHECKED BY:	APPROVED FOR
	MODEL:	CHIFLEY 32	DTT	12.08.19	DTT	CONSTRUCTION:
-	FACADE:	YPE: DOUBLE GARAGE			22115	
	TYPE:		COUNCIL AREA:		SCALE:	
	SPECIFICATION:		NORTHERN BEACHES		1:100	
	DRAWING TITLE:		JOB No:		DRWG No.:	ISSUE:
١	ELEVATIONS 3 & 4		A009118		07	C
ELEVATIONS 3 & 4		AUUSIIO		07	U /	



PLEASE NOTE: DETAILS SHOWN ON THESE PLANS ARE INTENDED TO BE ACCURATE - HOWEVER INFORMATION WRITTEN INTO INDIVIDUAL CONTRACTS WILL TAKE PRECEDENCE OVER PLANS

- * ALL DIMENSIONS ARE IN MILLIMETRES
- * DO NOT SCALE USE WRITTEN DIMENSIONS
- * ALL DIMENSIONS ARE TO STRUCTURAL FRAMES ONLY EXCLUDING FINISHED SURFACES

RAWSON HOMES

1 HOMEBUSH BAY DRIVE BUILDING F, LEVEL 2, SUITE 1 RHODES NSW 2138 TELEPHONE: 02 8765 5500 : 02 8765 8099

BUILDER'S LICENCE No. 33493C



CLIENT:
MR M.J. EVANS & MRS J.R. EVANS
SITE ADDRESS:
LOT A, DP 161572
71 GEORGE STREET

AVALON BEACH NSW 2107

	HOUSETYPE:		DRAWN BY:	DATE DRAWN:	CHECKED BY:	APPROVED FO	
	MODEL:	CHIFLEY 32	DTT	12.08.19	DTT	CONSTRUCTION	JIV.
$\frac{1}{2}$	FACADE:	DOUBLE GARAGE	COUNCIL AREA:		SCALE:		
	TYPE: SPECIFICATION:		NORTHERN BEACHES		1:200		
DRAWING TITLE: SHADOW DIAGRAM		JOB No:		DRWG No.:	ISSUE:		
		A009 ²	118	12	C		
1							_